# **COURT MANUAL**

# **EFFECTIVE OCTOBER DECEMBER 2023**



# United States Bankruptcy Court Central District of California

Edward R. Roybal Federal Building 255 East Temple Street Los Angeles, CA 90012 (855) 460-9641 www.cacb.uscourts.gov



# INTRODUCTION

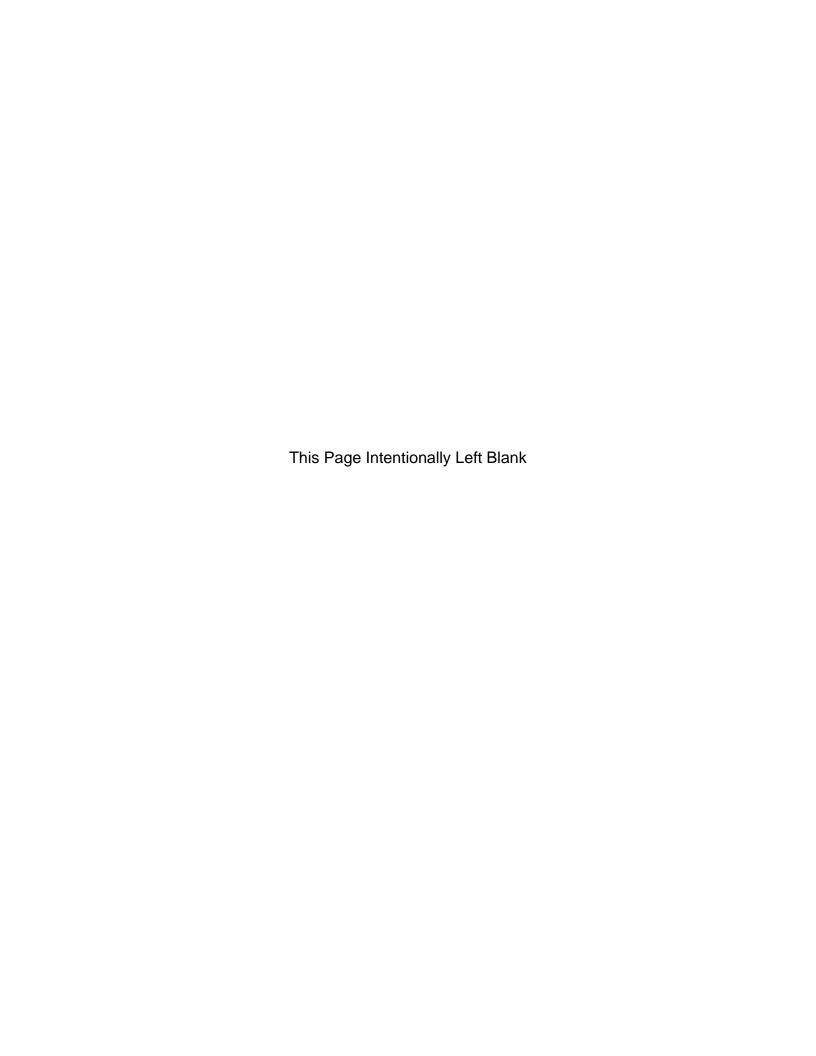
This manual is an adjunct to the LOCAL BANKRUPTCY RULES (LBRs) and is incorporated in the LBRs. It includes specific information, instructions, and requirements regarding the court for the use of lawyers, legal assistants, and the public. This information includes: filing procedures, clerical and mechanical rules, and requirements for preparation of pleadings; order preparation and lodging procedures; and instructions and guides for public access to court dockets, records, and court technology. In the event of any inconsistencies between this manual and the LBRs or the national rules, the rules control. For each judge's specific requirements please visit the court's website at <a href="http://www.cacb.uscourts.gov/">http://www.cacb.uscourts.gov/</a>.

This manual also replaces the Desk Reference Manual previously issued which should no longer be used because it is obsolete.

# **COMMENTS**

If you have any comments regarding this Manual, please write to the court at:

Robin Beacham, Project Manager United States Bankruptcy Court Edward R. Roybal Federal Building 255 East Temple Street Los Angeles, CA 90012 Or via e-mail at comments@cacb.uscourts.gov



# **Table of Contents**

1	G	General Court Information	1-1
	1.1	Quick Guide to the Court	1-3
	1.2	Fee Acceptance Policy	1-4
	1.3	Federal Holidays and Legal Publications	1-6
	1.4	Local Bankruptcy Rules and Cross Reference Table	1-7
	1.5	Case and Adversary Numbers	1-9
	1.6	Information about Assigned Trustee & U.S. Trustee	1-10
	1.7	Case Files	1-10
	1.8	Archived Files	1-11
	1.9	Dockets and Claims Registers	1-13
	1.10	Hearing Information	1-14
	1.11	Language and Sign Language Interpreters	1-15
	1.12	Obtaining Copies of Court Records	1-15
	1.13	Obtaining Central District Bankruptcy Forms	1-16
	1.14	Audio Recordings of Court Proceedings Ordering Information	1-17
	1.15	Transcript Ordering Instructions	1-18
	1.16	Mediation Program	1-20
2	F	iling Requirements and Procedures	2-1
	2.1	Case Commencement (Bankruptcy Petition) Documents	2-3
	(a)	General Requirements [LBR 1002-1]	2-3
	(b)	Chapter 7 Individual (Bankruptcy Petition) Documents	2-5
	(c)	Chapter 7 Non-Individual (Bankruptcy Petition) Documents	2-9
	(d)	Chapter 11 Individual (Bankruptcy Petition) Documents	2-11
	(e)	Chapter 11 Non-Individual (Bankruptcy Petition) Documents	2-15
	(f)	Chapter 12 Individual (Bankruptcy Petition) Documents	2-18
	(g)	Chapter 12 Non-Individual (Bankruptcy Petition) Documents	2-21
	(h)	Chapter 13 (Bankruptcy Petition) Documents	2-24
	(i)	Involuntary Bankruptcy Case [11 U.S.C. §303]	2-27
	2.2	Incomplete Case Commencement Filings	2-27
	(a)	Deficient Filings	2-27
	(b)	Emergency Filings	2-27

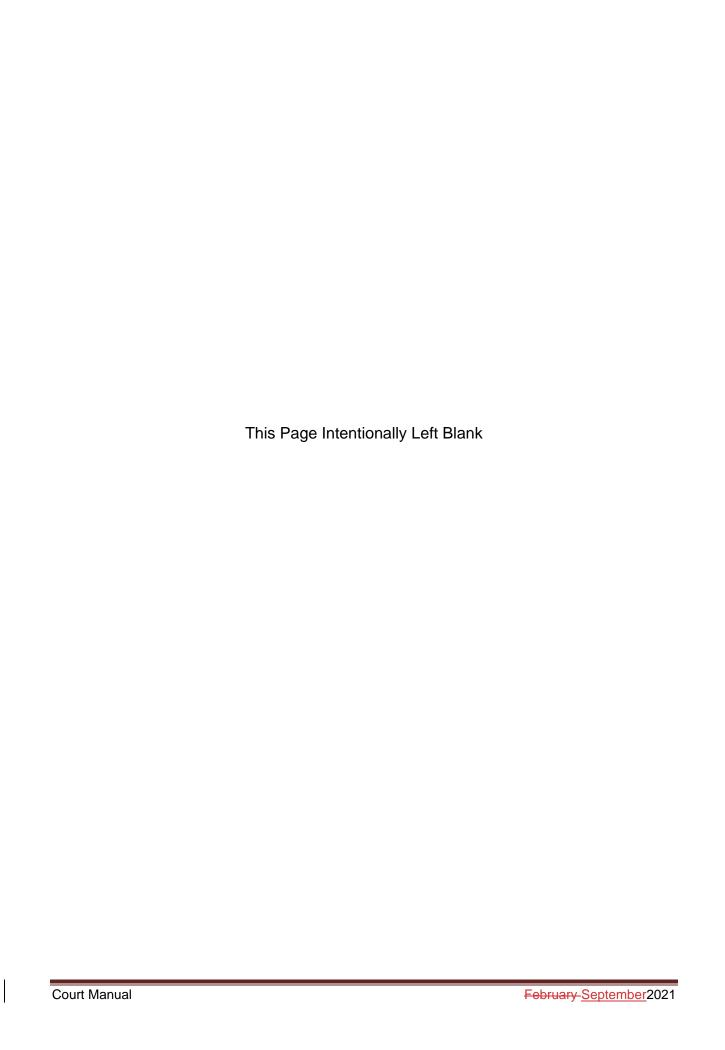
Section		<u>Page</u>
2.3	Requirements for Master Mailing List of Creditors [LBR 1007-1]	2-29
2.4	Filing Fees	.2-31
(a)	Fee Schedule	. 2-31
(b)	Fee Acceptance Policy	.2-31
2.5	Documents Filed After Case Commencement_[LBR 5005-2; LBR 9004-1].	.2-31
(a)	Copies Required	.2-31
(b)	Form and Format of Documents	. 2-32
(c)	Caption and Format of Title Page.	. 2-36
	(1) Adversary Proceedings	. 2-36
	(2) Small Business Cases	. 2-36
(d)	Commencing an Adversary Proceeding	. 2-38
(e)	Summons for Involuntary Petitions, Cross-Claims, Counter-Claims and party Claims.	
2.6	Proof of Claim	. 2-38
2.7	Multiple Objections to Claims Calendar	.2-40
2.8	Miscellaneous	.2-44
(a)	Privacy Policy [LBR 1002-1(e)].	. 2-44
(b)	Filing Documents Under Seal [LBR 5003-2(c)]	. 2-45
(c)	Reopening a Bankruptcy Case [LBR 5010-1]	. 2-45
(d)	Mega Case Procedures Checklist [LBR 5075-1]	. 2-46
(e)	Bill of Costs [LBR 7054-1]	. 2-47
(f)	Items Taxable as Costs	. 2-47
2.9	Guidelines for Allowance of Attorneys' Fees in Chapter 13 Cases	. 2-50
3 C	M/ECF Procedures (Case Management/Electronic Case Filing)	
3.1	CM/ECF Overview [LBR 5005-4]	
3.2	Terms, Eligibility, Registration, Training, Passwords	3-6
3.3	Effective Dates of Filing	
3.4	Signatures	
3.5	Electronic Filing Protocols	
(a)	General	
(b)	Enhancing Text in CM/ECF	
(c)	Tilde and other Accent Marks	
(d)	Judge's Copy [LBR 5005-2]	
(e)	Document Size	3-11

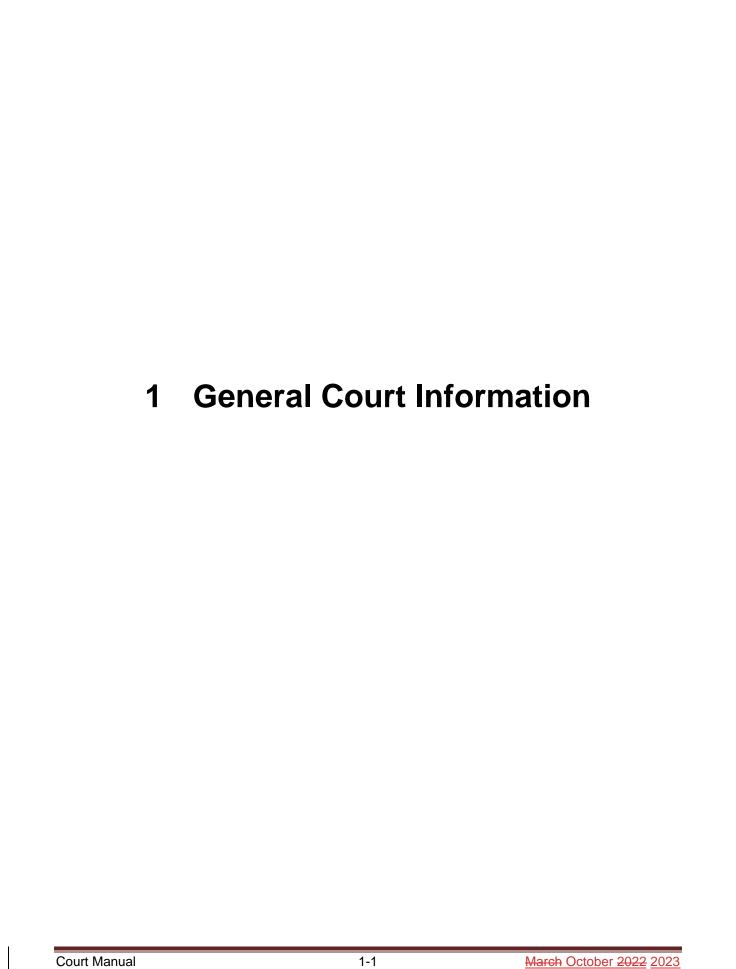
(f)         Image Size         3-11           (g)         Hyperlinks         3-11           (h)         Emergency Motions         3-12           (i)         Title of Docket Entries         3-12           (i)         Correcting Documents Filed in Error         3-12           (k)         Flattening and Shrinking the Document Image         3-12           (l)         Verification of Documents Image         3-13           (m)         Anti-Virus Software         3-13           3.6         Privacy [LBR 1002-1]         3-13           (a)         Redaction of Personal Identifiers         3-13           (b)         Statement About Your Social Security Number(s) - Official Form 121         3-14           3.7         Payment of Filing Fees         3-14           (a)         When Fees are Due         3-14           (b)         Consequences of Not Paying Fees Timely         3-15           (c)         Debtor's Personal Credit Card         3-15           3.8         Service of Documents by Electronic Means [LBR 9036-1]         3-15           (a)         Consent to Electronic Filing (NEF)         3-15           (b)         Notice of Electronic Filing (NEF)         3-16           (c)         Courtesy Notification of Elec	<u>Section</u>		<u>Page</u>
(g)         Hyperlinks         3-11           (h)         Emergency Motions         3-12           (i)         Title of Docket Entries         3-12           (j)         Correcting Documents Filed in Error         3-12           (k)         Flattening and Shrinking the Document Image         3-12           (l)         Verification of Documents Image         3-13           (m)         Anti-Virus Software         3-13           3.6         Privacy [LBR 1002-1]         3-13           (a)         Redaction of Personal Identifiers         3-13           (b)         Statement About Your Social Security Number(s) - Official Form 121         3-13           (a)         Redaction of Personal Identifiers         3-13           (a)         When Fees are Due         3-14           (b)         Statement About Your Social Security Number(s) - Official Form 121         3-14           (b)         Consequences of Not Paying Fees Timely         3-14           (c)         Consequences of Not Paying Fees Timely         3-15           (c)         Debtor's Personal Credit Card         3-15           (c)         Debtor's Personal Credit Card         3-15           (a)         Consent to Electronic Service Means [LBR 9036-1]         3-15	(f)	Image Size	3-11
(h) Emergency Motions         3-12           (i) Title of Docket Entries         3-12           (j) Correcting Documents Filed in Error         3-12           (k) Flattening and Shrinking the Document Image         3-12           (l) Verification of Documents Image         3-13           (m) Anti-Virus Software         3-13           3.6 Privacy [LBR 1002-1]         3-13           (a) Redaction of Personal Identifiers         3-13           (b) Statement About Your Social Security Number(s) - Official Form 121         3-14           3.7 Payment of Filing Fees         3-14           (a) When Fees are Due         3-14           (b) Consequences of Not Paying Fees Timely         3-15           (c) Debtor's Personal Credit Card         3-15           3.8 Service of Documents by Electronic Means [LBR 9036-1]         3-15           (a) Consent to Electronic Filing (NEF)         3-15           (b) Notice of Electronic Filing (NEF)         3-15           (c) Courtesy Notification of Electronic Filing (NEF)         3-16           (d) Removal from Notice of Electronic Filing (NEF) or Courtesy NEF         3-16           (e) Notice of Claim Filed by Debtor or Trustee         3-16           (f) Electronic Notice & Service on United States Trustee [LBR 2002-2]         3-16           3.9 Proposed Orders [LBR 9021-1]<			
(j)         Correcting Documents Filed in Error.         3-12           (k)         Flattening and Shrinking the Document Image.         3-12           (l)         Verification of Documents Image.         3-13           (m)         Anti-Virus Software.         3-13           3.6         Privacy [LBR 1002-1].         3-13           (a)         Redaction of Personal Identifiers.         3-13           (b)         Statement About Your Social Security Number(s) - Official Form 121.         3-14           3.7         Payment of Filing Fees.         3-14           (a)         When Fees are Due.         3-14           (b)         Consequences of Not Paying Fees Timely.         3-15           (c)         Debtor's Personal Credit Card.         3-15           3.8         Service of Documents by Electronic Means [LBR 9036-1].         3-15           (a)         Consent to Electronic Service.         3-15           (b)         Notice of Electronic Filing (NEF).         3-15           (c)         Courtesy Notification of Electronic Filing (NEF).         3-16           (d)         Removal from Notice of Electronic Filing (NEF) or Courtesy NEF.         3-16           (e)         Notice of Claim Filed by Debtor or Trustee.         3-16           (f)         Elect		•	
(i)         Correcting Documents Filed in Error.         3-12           (k)         Flattening and Shrinking the Document Image.         3-12           (l)         Verification of Documents Image.         3-13           (m)         Anti-Virus Software.         3-13           3.6         Privacy [LBR 1002-1].         3-13           (a)         Redaction of Personal Identifiers.         3-13           (b)         Statement About Your Social Security Number(s) - Official Form 121.         3-14           3.7         Payment of Filing Fees.         3-14           (a)         When Fees are Due.         3-14           (b)         Consequences of Not Paying Fees Timely.         3-15           (c)         Debtor's Personal Credit Card.         3-15           3.8         Service of Documents by Electronic Means [LBR 9036-1].         3-15           (a)         Consent to Electronic Service.         3-15           (b)         Notice of Electronic Filing (NEF).         3-15           (c)         Courtesy Notification of Electronic Filing (NEF).         3-16           (d)         Removal from Notice of Electronic Filing (NEF) or Courtesy NEF.         3-16           (e)         Notice of Claim Filed by Debtor or Trustee.         3-16           (f)         Elect	` ,	Title of Docket Entries	3-12
(I)       Verification of Documents Image       3-13         (m)       Anti-Virus Software       3-13         3.6       Privacy [LBR 1002-1]       3-13         (a)       Redaction of Personal Identifiers       3-13         (b)       Statement About Your Social Security Number(s) - Official Form 121       3-14         3.7       Payment of Filing Fees       3-14         (a)       When Fees are Due       3-14         (b)       Consequences of Not Paying Fees Timely       3-15         (c)       Debtor's Personal Credit Card       3-15         3.8       Service of Documents by Electronic Means [LBR 9036-1]       3-15         (a)       Consent to Electronic Service       3-15         (a)       Consent to Electronic Filing (NEF)       3-15         (b)       Notice of Electronic Filing (NEF)       3-15         (c)       Courtesy Notification of Electronic Filing (NEF)       3-16         (d)       Removal from Notice of Electronic Filing (NEF)       3-16         (e)       Notice of Claim Filed by Debtor or Trustee       3-16         (f)       Electronic Notice & Service on United States Trustee [LBR 2002-2]       3-16         3.9       Proposed Orders [LBR 9021-1]       3-17         3.10       Entry of J	(j)	Correcting Documents Filed in Error	3-12
(m)       Anti-Virus Software       3-13         3.6       Privacy [LBR 1002-1]       3-13         (a)       Redaction of Personal Identifiers       3-13         (b)       Statement About Your Social Security Number(s) - Official Form 121       3-14         3.7       Payment of Filing Fees       3-14         (a)       When Fees are Due       3-14         (b)       Consequences of Not Paying Fees Timely       3-15         (c)       Debtor's Personal Credit Card       3-15         3.8       Service of Documents by Electronic Means [LBR 9036-1]       3-15         (a)       Consent to Electronic Service       3-15         (b)       Notice of Electronic Filing (NEF)       3-15         (c)       Courtesy Notification of Electronic Filing (NEF)       3-16         (d)       Removal from Notice of Electronic Filing (NEF) or Courtesy NEF       3-16         (e)       Notice of Claim Filed by Debtor or Trustee       3-16         (f)       Electronic Notice & Service on United States Trustee [LBR 2002-2]       3-16         3.9       Proposed Orders [LBR 9021-1]       3-17         3.10       Entry of Judgments and Orders       3-17         (b)       Notice and Service by Mail on the Debtor or Debtor's Attorney       3-18 <tr< th=""><th>(k)</th><th>Flattening and Shrinking the Document Image</th><th>3-12</th></tr<>	(k)	Flattening and Shrinking the Document Image	3-12
3.6       Privacy [LBR 1002-1]       3-13         (a)       Redaction of Personal Identifiers       3-13         (b)       Statement About Your Social Security Number(s) - Official Form 121       3-14         3.7       Payment of Filing Fees       3-14         (a)       When Fees are Due       3-14         (b)       Consequences of Not Paying Fees Timely       3-15         (c)       Debtor's Personal Credit Card       3-15         3.8       Service of Documents by Electronic Means [LBR 9036-1]       3-15         (a)       Consent to Electronic Service       3-15         (b)       Notice of Electronic Filing (NEF)       3-15         (c)       Courtesy Notification of Electronic Filing (NEF)       3-16         (d)       Removal from Notice of Electronic Filing (NEF) or Courtesy NEF       3-16         (e)       Notice of Claim Filed by Debtor or Trustee       3-16         (f)       Electronic Notice & Service on United States Trustee [LBR 2002-2]       3-16         3.9       Proposed Orders [LBR 9021-1]       3-17         3.10       Entry of Judgments and Orders       3-17         (a)       Electronic Transmission       3-17         (b)       Notice and Service by Mail on the Debtor or Debtor's Attorney       3-18	(I)	Verification of Documents Image	3-13
(a)Redaction of Personal Identifiers3-13(b)Statement About Your Social Security Number(s) - Official Form 1213-143.7Payment of Filing Fees3-14(a)When Fees are Due3-14(b)Consequences of Not Paying Fees Timely3-15(c)Debtor's Personal Credit Card3-153.8Service of Documents by Electronic Means [LBR 9036-1]3-15(a)Consent to Electronic Service3-15(b)Notice of Electronic Filing (NEF)3-15(c)Courtesy Notification of Electronic Filing (NEF)3-16(d)Removal from Notice of Electronic Filing (NEF) or Courtesy NEF3-16(e)Notice of Claim Filed by Debtor or Trustee3-16(f)Electronic Notice & Service on United States Trustee [LBR 2002-2]3-163.9Proposed Orders [LBR 9021-1]3-173.10Entry of Judgments and Orders3-17(a)Electronic Transmission3-17(b)Notice and Service by Mail on the Debtor or Debtor's Attorney3-17(c)Notice and Service on other Parties3-183.11Exceptions to Mandatory Electronic Filing3-18(a)Document Exception3-18(b)Pro Se Exception3-18(c)Limited Exception for Attorneys3-193.12Technical Failures3-19	(m)	Anti-Virus Software	3-13
(b) Statement About Your Social Security Number(s) - Official Form 121	3.6	Privacy [LBR 1002-1]	3-13
3.7 Payment of Filing Fees	(a)	Redaction of Personal Identifiers	3-13
(a)When Fees are Due3-14(b)Consequences of Not Paying Fees Timely3-15(c)Debtor's Personal Credit Card3-153.8Service of Documents by Electronic Means [LBR 9036-1]3-15(a)Consent to Electronic Service3-15(b)Notice of Electronic Filing (NEF)3-15(c)Courtesy Notification of Electronic Filing (NEF)3-16(d)Removal from Notice of Electronic Filing (NEF) or Courtesy NEF3-16(e)Notice of Claim Filed by Debtor or Trustee3-16(f)Electronic Notice & Service on United States Trustee [LBR 2002-2]3-163.9Proposed Orders [LBR 9021-1]3-173.10Entry of Judgments and Orders3-17(a)Electronic Transmission3-17(b)Notice and Service by Mail on the Debtor or Debtor's Attorney3-17(c)Notice and Service on other Parties3-183.11Exceptions to Mandatory Electronic Filing3-18(a)Document Exception3-18(b)Pro Se Exception3-18(c)Limited Exception for Attorneys3-193.12Technical Failures3-19	(b)	Statement About Your Social Security Number(s) - Official Form 121	3-14
(b) Consequences of Not Paying Fees Timely	3.7	Payment of Filing Fees	3-14
(c) Debtor's Personal Credit Card	(a)	When Fees are Due	3-14
3.8 Service of Documents by Electronic Means [LBR 9036-1]	(b)	Consequences of Not Paying Fees Timely	3-15
(a)Consent to Electronic Service3-15(b)Notice of Electronic Filing (NEF)3-15(c)Courtesy Notification of Electronic Filing (NEF)3-16(d)Removal from Notice of Electronic Filing (NEF) or Courtesy NEF3-16(e)Notice of Claim Filed by Debtor or Trustee3-16(f)Electronic Notice & Service on United States Trustee [LBR 2002-2]3-163.9Proposed Orders [LBR 9021-1]3-173.10Entry of Judgments and Orders3-17(a)Electronic Transmission3-17(b)Notice and Service by Mail on the Debtor or Debtor's Attorney3-17(c)Notice and Service on other Parties3-183.11Exceptions to Mandatory Electronic Filing3-18(a)Document Exception3-18(b)Pro Se Exception3-18(c)Limited Exception for Attorneys3-193.12Technical Failures3-19	(c)	Debtor's Personal Credit Card	3-15
(b) Notice of Electronic Filing (NEF)	3.8	Service of Documents by Electronic Means [LBR 9036-1]	3-15
(c)Courtesy Notification of Electronic Filing (NEF)3-16(d)Removal from Notice of Electronic Filing (NEF) or Courtesy NEF3-16(e)Notice of Claim Filed by Debtor or Trustee3-16(f)Electronic Notice & Service on United States Trustee [LBR 2002-2]3-163.9Proposed Orders [LBR 9021-1]3-173.10Entry of Judgments and Orders3-17(a)Electronic Transmission3-17(b)Notice and Service by Mail on the Debtor or Debtor's Attorney3-17(c)Notice and Service on other Parties3-183.11Exceptions to Mandatory Electronic Filing3-18(a)Document Exception3-18(b)Pro Se Exception3-18(c)Limited Exception for Attorneys3-193.12Technical Failures3-19	(a)		
(d)Removal from Notice of Electronic Filing (NEF) or Courtesy NEF.3-16(e)Notice of Claim Filed by Debtor or Trustee3-16(f)Electronic Notice & Service on United States Trustee [LBR 2002-2]3-163.9Proposed Orders [LBR 9021-1]3-173.10Entry of Judgments and Orders3-17(a)Electronic Transmission3-17(b)Notice and Service by Mail on the Debtor or Debtor's Attorney3-17(c)Notice and Service on other Parties3-183.11Exceptions to Mandatory Electronic Filing3-18(a)Document Exception3-18(b)Pro Se Exception3-18(c)Limited Exception for Attorneys3-193.12Technical Failures3-19	(b)		
(e)Notice of Claim Filed by Debtor or Trustee3-16(f)Electronic Notice & Service on United States Trustee [LBR 2002-2]3-163.9Proposed Orders [LBR 9021-1]3-173.10Entry of Judgments and Orders3-17(a)Electronic Transmission3-17(b)Notice and Service by Mail on the Debtor or Debtor's Attorney3-17(c)Notice and Service on other Parties3-183.11Exceptions to Mandatory Electronic Filing3-18(a)Document Exception3-18(b)Pro Se Exception3-18(c)Limited Exception for Attorneys3-193.12Technical Failures3-19	(c)		
(f) Electronic Notice & Service on United States Trustee [LBR 2002-2]	(d)		
3.9Proposed Orders [LBR 9021-1]3-173.10Entry of Judgments and Orders3-17(a)Electronic Transmission3-17(b)Notice and Service by Mail on the Debtor or Debtor's Attorney3-17(c)Notice and Service on other Parties3-183.11Exceptions to Mandatory Electronic Filing3-18(a)Document Exception3-18(b)Pro Se Exception3-18(c)Limited Exception for Attorneys3-193.12Technical Failures3-19	` '	•	
3.10 Entry of Judgments and Orders	` ,		
(a) Electronic Transmission3-17(b) Notice and Service by Mail on the Debtor or Debtor's Attorney3-17(c) Notice and Service on other Parties3-183.11 Exceptions to Mandatory Electronic Filing3-18(a) Document Exception3-18(b) Pro Se Exception3-18(c) Limited Exception for Attorneys3-193.12 Technical Failures3-19		•	
(b)Notice and Service by Mail on the Debtor or Debtor's Attorney3-17(c)Notice and Service on other Parties3-183.11Exceptions to Mandatory Electronic Filing3-18(a)Document Exception3-18(b)Pro Se Exception3-18(c)Limited Exception for Attorneys3-193.12Technical Failures3-19			
(c)Notice and Service on other Parties3-183.11Exceptions to Mandatory Electronic Filing3-18(a)Document Exception3-18(b)Pro Se Exception3-18(c)Limited Exception for Attorneys3-193.12Technical Failures3-19	` ,		
3.11 Exceptions to Mandatory Electronic Filing	` ,	•	
(a) Document Exception3-18(b) Pro Se Exception3-18(c) Limited Exception for Attorneys3-193.12 Technical Failures3-19	` '		
(b)Pro Se Exception3-18(c)Limited Exception for Attorneys3-193.12Technical Failures3-19			
(c) Limited Exception for Attorneys	` ,	·	
3.12 Technical Failures	` ,	•	
	` '	·	
(a) Civil Ci Culage Flocedules			
3.13 Public Access to the CM/ECF System	• •	•	

<u>S</u>	<u>ection</u>		<u>Page</u>
	(a)	Internet Access	. 3-22
	(b)	Public Access at the Court	.3-22
	(c)	Conventional Copies and Certified Copies	.3-22
4	L	OU (Lodged Order Upload)	
	4.1	LOU (Lodged order Upload) Overview	4-3
	4.2	Order Preparation [LBR 9021-1 and LBR 9004-1]	
	(a)	Prior electronic Submission	4-4
	(b)	Service of Proposed Order.	4-4
	(c)	Format and Content of Order	4-5
	(d)	Orders Approving Stipulations	4-6
	(e)	Orders on Section 362 Motions re: Relief from Stay, Imposing or Continuous Stay	_
	(f)	Orders Granting Motions for Approval of Settlement Agreement, Agreement, or Other Agreement or Plan	
	(g)	Exhibits and/or Attachments to Order	4-8
	(h)	Miscellaneous	4-8
	4.3	Order Upload	4-9
	(a)	Access to the Lodged Order Screen	4-9
	(b)	Order Upload Screen	4-9
	(c)	Linking the Proposed Order to Application CM/ECF Docket Entry	4-9
	(d)	Rejected Order Upload	4-9
	4.4	Quick Reference Guide for LOU	4-9
	(a)	Uploading a Proposed Order	4-9
	(b)	Identifying Service Lists	. 4-10
	(c)	Processing of Entered Orders	. 4-11
	4.5	Noticing Terminology Glossary	. 4-13
	4.6	Orders Served through the Bankruptcy Noticing Center (BNC)	. 4-15
5	0	ther Court Technology	5-1
	5.1	Web Site	5-3
	5.2	Electronic Self Representation (eSR)	5-3
	5.3	PACER (Public Access to Court Electronic Records)	5-3
	5.4	Teleconferencing	5-5
	5.5	Videoconferencing	5-5
	5.6	VCIS (Voice Case Information System)	5-7
	5.7	Automated Telephone System	5-8

<u>Section</u> <u>Page</u>

6	-	ankruptcy Forms, Local Bankruptcy Rules Forms, Other 6-1
6.1	Obtaining Copies	of Forms6-3
6.2	Forms for Filing a	a Bankruptcy Case6-3
6.3	Local Bankruptcy	Rules (LBR) Forms6-3
6.4	Mediation Forms	6-3
6.5	Official Bankrupt	cy Forms6-3
6.6	Other Forms	6-4
6.7	Proof of Claim Fo	orms6-4
7	Appendices	
	Appendix A:	Telephone Directory & Court LocationsA-1
	Appendix B:	Areas Served by the Central District of CaliforniaB-1
	Appendix C:	Information about assigned Trustee & U.S. Trustee C-1
	Appendix D:	Register of Federal & State Government Unit Addresses D-1
	Appendix E:	Law Library LocationsE-1
	Appendix F:	Serving Judge's Copy of DocumentsF-1
	Appendix G:	Helpful HintsG-1
	Appendix H:	Judges' Emergency Motion Contacts [LBR 9075-1(a)(2)] H-1
	Appendix I:	Issues Regarding Notice and ServiceI-1
	Appendix J:	Delegation of Authority to the Clerk to Sign Specific Form Orders Involving Ministerial Matters [LBR 9021-1(c)(7)(A)]. J-1





This Page Intentionally Left Blank

# 1.1 Quick Guide to the Court

Website	CM/ECF Help Desk
www.cacb.uscourts.gov	(213) 894-2365
-	ECF_support@cacb.uscourts.gov
	Mon. through Fri., 9:00 A.M. – 4:00 P.M.

#### **AUTOMATED TELEPHONE SYSTEM FOR CASE INFORMATION**

For free automated bankruptcy case information for any division of the Central District of California Bankruptcy Court, please call the Voice Case Information System (VCIS) at the toll free number **(866) 222-8029**. VCIS enables direct access to the court's case management system from a touch-tone telephone, and is available 24 hours a day, 7 days a week.

#### **LOCATIONS AND TELEPHONE DIRECTORY**

#### **All Divisions**

For general information: (855) 460-9641

	,
Office of the Clerk Edward R. Roybal Federal Building and United States Courthouse 255 East Temple Street Los Angeles, CA 90012	Los Angeles Division Edward R. Roybal Federal Building and United States Courthouse 255 East Temple Street Los Angeles, CA 90012 Emergency Filings (213) 894-8401 6751
Santa Ana Division Ronald Reagan Federal Building and United States Courthouse 411 West Fourth Street Santa Ana, CA 92701	Riverside Division 3420 Twelfth Street Riverside, CA 92501
Emergency Filings (714) 338- <u>5330_5348</u>	Emergency Filings (951) 774-1102
San Fernando Valley Division 21041 Burbank Boulevard Woodland Hills, CA 91367	Northern Division 1415 State Street Santa Barbara, CA 93101
Emergency Filings (818) 587-2864	Emergency Filings (805) 884-4878 4885

# 1.2 Fee Acceptance Policy

#### FEE ACCEPTANCE POLICY

The Bankruptcy Court will accept cash, U.S. Postal Service money orders, cashier's checks from an acceptable financial institution, attorney or law firm checks (payable to the U. S. Bankruptcy Court) and American Express, Discover, MasterCard, and VISA for payment of fees. Credit card transactions must be made in person by the cardholder; however, this does not apply to electronically filed documents. The court does not accept personal checks or credit cards from debtors to pay fees. All attorney/law firm checks must include a current pre-printed name, street address, telephone number and California attorney bar number. **Do not send cash through the mail**.

	ABBREVIATED FEE SCHEDULE <sup>1</sup>		
	EFFECTIVE 12/1/ <del>20</del> 23		
New Petition	Chapter 7	\$	338.00
New retition	Chapter 9	\$	1,738.00
	Chapter 11	\$	1,738.00
	Chapter 12 (Family Farmer)	\$	278.00
	Chapter 13	\$	313.00
	Chapter 15	\$	1,738.00
Case Reopening:		\$	260.00
J	Chapter 9	\$	1,167.00
	Chapter 11	\$	1,167.00
	Chapter 12	\$	200.00
	Chapter 13	\$	235.00
	Chapter 15	\$	1,167.00
Case	Chapter 7 to Chapter 13	Ψ	None
Conversions:	Chapter 7 to Chapter 11	\$	922.00
	Chapter 11 to Chapter 7	\$	15.00
	Chapter 12 to Chapter 7	\$	60.00
	Chapter 13 to Chapter 11	\$	932.00
	Chapter 13 to Chapter 7	\$	25.00
Amendments:	Schedules D, E/F	\$	<del>32</del> 34.00
	Master Mailing List (exceptions listed in "Miscellaneous Fee Schedule")	\$	32 <u>4</u> .00
Motions:	Motion to Compel Abandonment of Property	\$	<del>188</del> 199.00
	Motion to Terminate, Annul, Modify, or Condition the Automatic Stay	\$	<del>188</del> 199.00
	Motion to Withdraw Reference of a case of proceeding	\$	<del>188</del> 199.00
	Motion to Sell Property of the Estate Free & Clear of Liens under 11 U.S.C. §363(f)	\$	<del>188</del> 199.00
	Motion to make redactions to previously filed documents in a bankruptcy case	\$	<del>26</del> 28.00
Other:	Abstract of Judgment	\$	9.00
	Appeal*	\$	298.00
	Certification	\$	<del>11</del> 12.00
	Claims Transfer	\$	<del>26</del> 28.00
	Complaint (Adversary Proceeding)	\$	350.00
	Cross-Appeal*	\$	298.00
	Exemplification	\$	<del>23</del> 24.00
	Filing any document that is not related to a pending case or proceeding	\$	<del>49</del> 52.00
	Issuance of Out of District Subpoena	\$	<del>46</del> 52.00
	Photocopies Made by Court Personnel (per page)	\$	0.50
	Printed Copies from the Courthouse Public Terminal (per page)	\$	0.10
	Registration of Judgment from Another District	\$	<del>49</del> 52.00
	Reproduction of Audio Recording (regardless of the medium)	\$	<del>32</del> 34
	Retrieval of Records from NARA (first box)	\$	<del>64</del> 70.00
	Retrievals of Records from NARA (each additional box)	\$	<del>3943</del> .00
	Retrievals involving Multiple Boxes of NARA via SmartScan	\$	<del>19</del> 20.90
		plus .	.65 per page
	Returned Fee Charge (e.g., insufficient funds, disputed charges)	\$	53.00
	Search of Court Records (each name/item searched)	\$	<del>32</del> 34.00

<sup>1.</sup> Issued in accordance with 28 U.S.C. §1930(b) and FRBP 1006.

The Court collects the fee unless a party files a complaint to obtain a determination under Rule 4007(b); or when a debtor files a motion to reopen a case based on alleged violation of the terms of the discharge under 11 U.S.C. §524; or whether the reopening is to correct an administrative error.

<sup>\*</sup> If the Court of Appeals authorizes a direct appeal, or direct cross appeal, an additional fee of \$207307.00 will be collected by the bankruptcy clerk.

# 1.3 Federal Holidays and Legal Publications

- (a) <u>Federal Holidays</u>. The United States Bankruptcy Court is closed on the following holidays:
  - (1) New Year's Day
  - (2) Dr. Martin Luther King Jr. Day
  - (3) President's Day
  - (4) Memorial Day
  - (4)(5) Juneteenth National Independence Day
  - (5)(6) Independence Day
  - (6)(7)\_Labor Day
  - (7)(8) Columbus Day
  - (8)(9) Veteran's Day
  - (9)(10) Thanksgiving Day
  - (10)(11) Christmas Day
- **(b)** <u>Legal Publications</u>. The following list of publications may be helpful for reference (most are available at law libraries or on the Internet. See Appendix E for law library locations):
  - (1) Bankruptcy Code
  - (2) Federal Rules of Bankruptcy Procedure (FRBP)
  - (3) Federal Rules of Civil Procedure (F.R.Civ.P.)
  - (4) Local Bankruptcy Rules
  - (5) Federal Rules of Evidence
  - (6) California Commercial Code

# 1.4 Local Bankruptcy Rules and Cross Reference Table

- (a) The Court's Local Bankruptcy Rules. The Local Bankruptcy Rules are promulgated under the authority of F.R.Civ.P. 83 and FRBP 9029. Suggestions for improving the Local Bankruptcy Rules may be directed to the Clerk of Court.
- (b) Obtaining the Local Bankruptcy Rules. The Local Bankruptcy Rules, which include the Local Bankruptcy Rules forms, may be downloaded free of charge from the court's website at <www.cacb.uscourts.gov>, or purchased from the Clerk's Office in the Los Angeles, Riverside, Santa Ana, San Fernando Valley and Northern divisions.

# Cross-Reference Index: Local Bankruptcy Rule References to the Court Manual

Rule Number	Title	Subsection Title	Court Manual Section
LBR 1002-1	Petition - General	<ul><li>(c) Number of Copies</li><li>(d)(1) Incomplete Petitions</li><li>(e) Redaction of Personal Identifiers</li></ul>	2.1(a); 2.2(a) 2.8; 3.6
LBR 1007-1	Lists, Schedules, and Statements	(a) Master Mailing List	2.3
LBR 1071-1	Divisions - Place of Filing	(a)(2) Filing of Petition	2.1(a)(4)
LBR 2002-2	Notice to and Service Upon the United States or Federal Agencies	(a)(3) United States Trustee; Exceptions to Electronic Notice and Service (a)(5) Place of Service for Non- electronic Notice or Service (c) Internal Revenue Service; General Notice Matters and Adversary Proceedings and Contested Matters	3.8(f); 4.2(b); Appendix D
LBR 3007-1	Objections to Claims	(a)(5) More than 20 Objections	2.7
LBR 3015-1	Procedures Regarding Chapter 13 Cases	(b)(1) Filing and Service of Petitions, and Other Case Commencement Documents	2.1(h)

# **Section 1 - General Court Information**

Rule Number	Title	Subsection Title	Court Manual Section
LBR 4001-1	Automatic Stay	(b)(2)(B) Form; Orders for Relief From the Automatic Stay as Settled by Stipulation	4.2
LBR 5005-2	Filing Papers – Number of Copies	(a) Number of Copies (d) Judge's Copy	2.1(a); 2.5(a); 3-5(c); Appendix F
LBR 5005-4	Electronic Filing	(a) Mandatory Electronic Filing (c) Exceptions to Mandatory Electronic Filing Requirement	3.1(b); 3.11
LBR 5010-1	Reopening a Bankruptcy Case	(a) Motion (d) Fee	2.8(c)
LBR 5075-1	Motions for Administrative Orders Pursuant to 28 U.S.C. § 156(c)	(b) Procedure	2.8(d)
LBR 7054-1	Taxation of Costs and Award of Attorneys' Fees	(d) Items Taxable as Costs	2.8(f)
LBR 9004-1	Form of Papers Filed or Lodged with Court	(a)(1) General	2.5
LBR 9013-1	Motion Practice and Contested Matters	(o)(3)(B) Motions and Matters Not Requiring a Hearing; No Response and Request for Hearing; Lodged Proposed Order	4.2
LBR 9021-1	Orders and Judgments	(a) General (b)(1) Preparation, Lodging and Signing of Orders	4.1; 4.2
LBR 9036-1	Notice and Service By Electronic Transmission	(a)(1) Service by Electronic Means	3.8
LBR 9075-1	Emergency Motions and Applications For Orders Shortening Time	(a)(2) Obtaining Hearing Date and Time	3.5(g) Appendix H

# 1.5 Case and Adversary Numbers

(a) Format. A bankruptcy case number consists of a one-digit divisional office code, a two-digit year of filing, a two-character case type, five additional digits, and a two-character judge designation. For example, 2:05-bk-12345-AA is a case filed in the Los Angeles Division in 2005, followed by the two-character case type, the five-digit case number; and it is assigned to Judge Alan Ahart. (Example of an Adversary Case: 2:05-ap-02345-AA.)

Division	One-Digit Code
Los Angeles	2
Riverside	6
Santa Ana	8
Northern	9
San Fernando Valley	1

Judge	Code
Alan M. Ahart	AA
Theodor C. Albert	TA
Martin R. Barash	MB
Neil W. Bason	NB
Sheri Bluebond	BB
Julia W. Brand	WB
Scott C. Clarkson	SC
Ronald A. Clifford III  Mark D. Houle	<u>RC</u> MH
Mark D. Houle Thomas B. Donovan	MH <sub>TD</sub>
Wayne Johnson	<u>TD</u> WJ
Wayne Johnson Victoria S. Kaufman	<u>WJ</u> VK
Victoria S. Kaufman	<u>VK</u>

Judge	Code
Sandra R. Klein	SK
Robert N. Kwan	RK
Geraldine Mund	GM
Magdalena Reyes Bordeaux Ernest M. Robles	<u>RB</u> ER
Ernest M. RoblesBarry Russell	<u>ER</u> BR
Barry Russell Deborah J. Saltzman	<u>BR</u> DS
Deborah J. Saltzman Erithe A. Smith	<u>DS</u> ES
Erithe A. SmithMaureen A. Tighe	<u>ES</u> MT
Maureen A. TigheMark S. Wallace	<u>MT</u> MW
Scott H. Yun	<del>SY</del>
Scott H. YunVincent P. Zurzolo	<u>SY</u> <del>VZ</del>
Vincent P. Zurzolo	<u>VZ</u>

- **(b)** <u>Finding a Case Number</u>. There are several ways to find the bankruptcy case number.
  - (1) <u>VCIS</u>. See section 5.6 for access to this 24-hour free automated system.
  - (2) <u>Public Computers</u>. Located in each division, computers in the public areas are available at no charge to review court records for a case number and other related information.
  - (3) <u>General Information</u>. Call the General Information number listed in the *Quick Guide to the Court*, section 1.1, for the division where the case was filed.
  - (4) <u>PACER</u>. For a fee, registered PACER users can check court records for a case number and other related information. (See *PACER*, section 5.3.)
  - (5) Mail. Send a letter to the division's Intake Section. (See Quick Guide to the Court, section 1.1 for the address of each division.) Include a \$32.00 search fee for each name or item requested and the name of the parties in the case.

# 1.6 Information about Assigned Trustee & U.S. Trustee

If a case trustee has been assigned to a bankruptcy case, the trustee's name and contact information will be identified on page one of the case docket. For more information about case trustees and the United States trustee, please refer to Appendix C of this Manual or visit the U.S. Trustee website at <a href="http://www.usdoj.gov/ust/r16/">http://www.usdoj.gov/ust/r16/</a>.

# 1.7 Case Files

Case files are available for public viewing at each division. PACER and computers in public areas can also be used to view and print electronic images of most case file documents. (See *Obtaining Copies of Court Records*, section 1.12.)

#### a) Official Time of Case Filing

The official time of case filing is when a petition is entered and docketed in CM/ECF (See section 3.3, *Effective Dates of Filing*, for the timing of filing applicable to all documents). Once the petition is docketed in CM/ECF, an electronic header appears on the petition indicating the case number, date

filed, and the time the petition was entered in CM/ECF (See also, section 3.2(a)(3) Notice of Electronic Filing).

#### b) Examples of the Time Filing

- If filed electronically, the official date and time of filing is when the document is entered and docketed in CM/ECF.
- If filed at the intake window, the official date and time of filing is when the document is entered and docketed in CM/ECF. (Once a filer first arrives at the Intake window, the clerk will take several minutes to review that all documents satisfy the Court's completion requirements and collect fees (if applicable).
- If delivered by mail, the official date and time of filing is when the document is entered and docketed in CM/ECF (Clerk's Office staff will enter and docket documents received through the mail during business hours).
- If submitted through the eSR module (see section 1.13(c), Electronic Self-Representation (eSR)), the official date and time of filing is when the document is entered and docketed in CM/ECF. (Clerk's Office staff will enter and docket an eSR petition during business hours.)
- If submitted through the Electronic Drop Box (EDB), the official date and time of filing is when the document is entered and docketed in CM/ECF (Clerk's Office staff will docket EDB submissions during business hours.)
- If placed into the physical drop box, the official date and time of filing is when the document is entered and docketed in CM/ECF. (Clerk's Office staff will enter and docket all submissions during business hours.)

As listed above, the official time of filing is when the document appears on CM/ECF, regardless of the filing method (in person, electronically through CM/ECF, through eSR or EDB, by mail, or left in the physical drop box).

# 1.8 Archived Files

(a) National Archives and Records Administration (NARA). The Court transfers paper case files and docket sheets for cases filed before 2003, and closed for over one year, to the National Archives and Records

Administration in Perris, California. Case files, documents and docket sheets stored at NARA cannot be viewed at NARA.

- (b) Obtaining a Copy of a Case File, Document, or Docket Sheet from NARA. There are a number of ways to get copies of case files, documents and docket sheets from the NARA. Each method, as listed below, will require that the requestor identify the case number, transfer number, and box number for the requested case file, document or docket sheet. To get these numbers and other information, contact the Court's Call Center at 855-460-9641, or use the online chat feature at www.cacb.uscourts.gov.
  - (1) Online. Order directly from NARA using their online service at: <a href="https://eservices.archives.gov/orderonline/">https://eservices.archives.gov/orderonline/</a>. Registration is required to submit a Reference Request or Order Reproductions online.
  - (2) <u>By Mail, Fax, CD/DVD, Electronic Transfer</u>. Use the *National Archives and Records Administration Bankruptcy Cases Order Form* at: <a href="http://www.archives.gov/research/court-records/form-90.pdf">http://www.archives.gov/research/court-records/form-90.pdf</a>.

The mailing address for NARA is: NARA Riverside Federal Records Center Trust Fund Unit 23123 Cajalco Road Perris, CA 92570-7298

- (3) PDF by Email (SmartScan). To receive a PDF of a case file document stored at the NARA by email through the NARA's SmartScan program, make a request at the Intake Section of one of the Court's divisions. Payment must be made at the Intake Section, both when the request is made, and again when the final cost has been determined.
- (4) Retrieve a Case File from NARA for Viewing at a Court Division. To retrieve a case file from NARA for viewing at the Intake Section of one of the Court's divisions, complete the National Archives and Records Order Form that is available on the Court's website under Other Forms or http://www.cacb.uscourts.gov/forms/other\_forms. Follow the directions on the form to complete the request.

#### 1.9 **Dockets and Claims Registers**

(a) <u>The Docket</u>. A docket contains a chronological summary of all court proceedings and filed documents in each bankruptcy case and adversary proceeding. A claims register (sometimes called a claims docket) is a summary of claims filed in a bankruptcy case.

#### (b) To View a Case Docket or Claims Register.

- (1) Public Area Computers. You can view dockets and claims registers at computers located in the public areas of each division. There is no fee for this service.
- (2) <u>PACER</u>. See *PACER*, section 5.3, to register for this Internet access to dockets, claims registers, case information, and images of many case file documents. There is a fee for this service.
- (3) <u>Intake Area Public Counter</u>. If the docket or claims register is not accessible from the public area computer or PACER, check with the Intake staff at the public counter for assistance.
- (4) Obtaining Copies. See Obtaining Copies of Court Records, section 1.12, for information about obtaining a copy of a docket or claims register by mail or fax.
- (5) <u>Cases Filed in 1991 or Later</u>. Dockets and claims registers for cases filed on or after the following dates are available electronically through PACER or public area computers in each division.

Division	PACER Docket and Claims Register Availability for Cases Filed
Los Angeles	1995 or later
Riverside	On or after June 3, 1991
Santa Ana	On or after June 3, 1991
Northern	On or after June 1, 1992
San Fernando Valley	July 1996 or later

#### 1.10 Hearing Information

- (a) Obtaining a Hearing Date. To set a hearing date, first determine if the judge uses self-calendaring for the type of matter that is being scheduled. If self-calendaring does not apply, contact the courtroom deputy for the judge who is to hear the matter to obtain a hearing date, time, and location. (See Appendix A.)
- (b) <u>Self-Calendaring</u>. The self-calendaring system is designed to enable counsel and parties to schedule hearing dates for matters heard on regular notice without having to contact the courtroom deputy to obtain a hearing date. All bankruptcy judges in all divisions of the court use self-calendaring to some degree. Self-calendaring instructions, types of matters that may be self-calendared, and hearing dates for each judge are posted on the court's website at <www.cacb.uscourts.gov> -> Judges.

**NOTE**: Self-calendaring must be used for electronically filed Motions for Relief from Stay.

(c) <u>Self-calendaring Information</u>. Self-calendaring information can also be accessed for all divisions by contacting the court's Call Center, at (855) 460-9641, and selecting Option #4.

#### (d) <u>Viewing the Court Calendar</u>.

- (1) The court calendar and tentative rulings (if issued by the judge) are available to the public on PACER and at computers in the public areas of each courthouse. (See *PACER*, section 5.3.)
- (2) Kiosks are available at the Los Angeles, Riverside, and San Fernando Valley divisions that display each judge's calendar and tentative rulings (when applicable).
- (3) Calendars for the current hearing date are posted outside of the judge's courtroom.

### (e) Making Special Hearing Arrangements.

- (1) Telephonic and video conferencing may be available for parties who are not able to appear in the courtroom. Advance approval by the judge hearing the matter is required. (See *Teleconferencing*, section 5.4, and *Videoconferencing*, section 5.5.)
- (2) For persons with partial hearing loss, courtrooms are equipped with special headphones that are connected to the courtroom sound system. Prior to the hearing, contact the courtroom deputy to determine the availability of the equipment. (See *Appendix A*.)

- (3) Language or sign language interpreters may be provided by the court to assist parties in the courtroom. (See Language and Sign Language Interpreters, section 1.11.)
- (f) Obtaining a Transcript or Audio Recording of a Hearing. Upon conclusion of a hearing, the public may request a transcript or audio recording of the hearing for a fee. (See Audio Recordings of Court Proceedings Ordering Information, section 1.14, and Transcript Ordering Instructions, section 1.15.) (Information regarding order forms may be found in this manual under section 6, Forms.)

# 1.11 Language and Sign Language Interpreters

(a) <u>Language Interpreters</u>. The United States government will pay for language interpreters in a court hearing only if the United States government initiates the hearing.

#### (b) Sign Language Interpreters.

- (1) The United States will pay for *sign language* interpreters in a judicial proceeding whether or not the proceeding is initiated by the United States.
- (2) To request approval for a sign language interpreter, at least three weeks prior to the hearing, contact the court's ADA Officer (213) 894-8894 or by email at ADA\_Coordinator@cacb.uscourts.gov to submit the following form: Application to Provide Services to the Hearing Impaired.
- (c) Interpreters for § 341(a) Meeting of Creditors. The United States Trustee provides a new telephone interpreter program available at § 341(a) meetings for virtually every language. Because the § 341(a) Meeting of Creditors is not a judicial proceeding, requests for a sign language interpreter at these meetings must be made directly to the trustee assigned to the case. All requests should be made at least two weeks prior to the scheduled meeting. (See *Appendix C*.)

# 1.12 Obtaining Copies of Court Records

(a) <u>Public Intake Counter</u>. The Intake Section at each division will provide copies of case file documents for a fee. Only the Intake Section can provide certified copies of case file documents. To request a copy, complete a *Document Request Form* and present it at the public counter.

- **PACER**. See *PACER*, section 5.3, to register for Internet access to dockets, claims registers, case information, and images of many case file documents. There is a fee for this service.
- (c) <u>By Mail</u>. To request copies or certified documents by mail from the Clerk's Office, send a self-addressed, stamped envelope to the Intake/Correspondence Section at the appropriate divisional office. Include the following information with the request:
  - (1) Case number;
  - (2) Document title;
  - (3) Document number (if available);
  - (4) Your name, address, and telephone number; and
  - (5) Applicable fees.

#### 1.13 Obtaining Central District Bankruptcy Forms

- (a) <u>Court's Website</u>. Many court forms, including complete petition packages with instructions, are available at no charge from the court's website at <www.cacb.uscourts.gov> -> Forms. Most forms are in fillable format and can be printed from any computer with Internet access and Adobe Portable Document Format (PDF) Reader software. (A link to the Adobe website is also available on the court's website.)
- (b) <u>Intake Section</u>. A number of forms are available at no charge in the Public Information and/or Intake Section at each division. (See *Forms*, section 6, for a list of these forms.)
- Electronic Self Representation (eSR). eSR is a free electronic document (c) preparation system that allows debtors to submit a chapter 7 or chapter 13 bankruptcy petition via the Internet, when they have decided to file bankruptcy without an attorney. There is no cost to use eSR. Once the petition is completed using eSR, debtors may file the bankruptcy case by paying only the chapter 7 bankruptcy filing fee, submitting the eSR petition electronically, and providing signatures for the supplemental documents required. eSR provides a question and answer process for completing bankruptcy forms. lt is accessible 24 hours dav а www.cacb.uscourts.gov/esr. Individuals who wish to file a chapter 7 or chapter 13 bankruptcy petition and who live in the Central District of California may access eSR using a unique login and password. eSR is not available for chapter 13 filings at this time.

## 1.14 Audio Recordings of Court Proceedings Ordering Information

- (a) <u>Digital Technology</u>. The Bankruptcy Court for the Central District of California has converted the method used to record court hearings from an analog tape system to digital technology. The court has selected the *FTR* Gold™ digital recording product, as it offers superior sound reproduction capability compared to the former tape process. (Forms are available at <www.cacb.uscourts.gov> -> Forms -> Other Forms.)
- (b) <u>Audio Recordings</u>. Audio recordings of court proceedings requested for hearings held after an office converted to the new digital system will be provided on a compact disc (CD). Audio recordings of hearings held before implementation of the new system will continue to be provided in a cassette tape format. The cost of either one compact disc (CD) or one cassette tape is \$32.00 each.
- (c) <u>Audio Requests</u>. Audio requests provided on compact discs (CDs) may be purchased from the court in lieu of a transcript for personal use only and are not the official record. The official record of court proceedings can only be obtained in the form of a transcript through a court-approved Transcription Service Provider from materials provided to that transcriber by the court (see Transcript Ordering Instructions, section 1.15.(b)). Audio CDs may be ordered in one of three formats, FTR Gold, Windows Audio, or MP3.
  - (1) FTR Gold. This format must be played using FTR Player Plus™ which is available at no charge on the FTR Gold™ website at <www.ForTheRecord.com>. (Note the minimum system requirements as listed on the FTR Gold™ website and the availability of separate downloads for various Windows products.) If audio is played using this software the user will be able to navigate through the recording by using the time references from the actual hearing. One day's hearings may be provided on one CD using this format.
  - (2) Windows Audio. This format will play using the standard Windows Media Player software installed on most personal computers. One day's hearings may be provided on one compact disc (CD) using this format.
  - (3) MP3. This format is the most versatile. It will play on many CD-R and CD-RW compatible players. Select this option if the audio will be played in a vehicle or on a personal CD player (most newer portable players are MP3 compatible). This format also plays on standard PC media players installed on most computers. One day's hearings will fit onto one CD in this format. In addition, this is the only format compatible with Apple/Macintosh ("Mac") computers.

(d) Offices in the Central District converted to digital recording in 2004. Should you have questions regarding digital recording, please contact the court's Call Center, at (855) 460-9641, and select Option #0, then Option #9.

#### 1.15 Transcript Ordering Instructions

- (a) <u>Transcript Requests</u>. A separate form must be completed for each hearing date requested. The court does not accept transcript requests by fax, email or telephone. Transcript ordering instructions and PDF fillable order forms are available at <www.cacb.uscourts.gov> -> Information -> Transcripts. The court's approved Transcript Order Form is the only form the court will accept. Five types of transcript orders are:
  - (1) Ordinary. A transcript to be delivered within thirty (30) calendar days after receipt of the deposit.
  - (2) <u>14 Days</u>. A transcript to be delivered within fourteen (14) calendar days after receipt of the deposit.
  - (3) <u>7 Days</u>. A transcript to be delivered within seven (7) calendar days after receipt of the deposit.
  - (4) <u>3 Days</u>. A transcript to be delivered within three (3) calendar days after receipt of the deposit.
  - (5) <u>Daily</u>. A transcript to be delivered within 24 hours after receipt of the deposit.
  - NOTE: The 341(a) Meeting of Creditors is recorded by the Trustee. The court does not keep or provide a copy of the recording. For 341(a) Recording Request Procedures, visit the U.S. Trustee website (<www.justice.gov/ust/r16>).
- Transcript Processing. The court does not transcribe court proceedings. The official record of court proceedings is transcribed by a court-approved transcriber from materials provided to that transcriber by the court. When a Transcript Order Form is received, the court will forward the hearing information and materials for transcription to the Transcription Service Provider that the ordering party designates on the Transcript Order Form. The Transcription Service Provider will contact the ordering party regarding receipt of the transcript. Thereafter, questions regarding a transcript order should be directed to the Transcription Service Provider. Transcripts cannot be picked up at the court. More information is available at www.cacb.uscourts.gov/track-transcript-status.

- (c) <u>Transcript Costs/Forms of Payment</u>. The Transcription Service Provider will contact the ordering party directly regarding transcript costs and forms of payment. Rates may vary but may not exceed maximum charges set by the Judicial Conference of the United States (maximum rates are listed at <a href="https://www.cacb.uscourts.gov/transcripts">www.cacb.uscourts.gov/transcripts</a>).
- (d) <u>Submission</u>. Parties with an ECF account shall file the *Transcript Order Form* in CM/ECF on the related case docket using docket event, "*Transcript Order Form (Public Request)*." Self-represented litigants and parties without an ECF account may hand-deliver or mail the Court's *Transcript Order Form* to the division in which the matter was heard\*:

*DIVISION	ADDRESS
<b>Los Angeles (LA)</b> (855) 460-9641	United States Bankruptcy Court 255 E. Temple Street Los Angeles, CA 90012 Attn: Transcript Orders (name of Judge who held the hearing)
Northern (ND) (855) 460-9641	United States Bankruptcy Court 1415 State Street Santa Barbara, CA 93101 Attn: Transcript Orders (name of Judge who held the hearing)
<b>Riverside (RS)</b> (855) 460-9641	United States Bankruptcy Court 3420 Twelfth Street Riverside, CA 92501 Attn: Transcript Orders (name of Judge who held the hearing)
<b>San Fernando Valley (SV)</b> (855) 460-9641	United States Bankruptcy Court 21041 Burbank Boulevard Woodland Hills, CA 91367 Attn: Transcript Orders (name of Judge who held the hearing)
<b>Santa Ana (SA)</b> (855) 460-9641	United States Bankruptcy Court 411 West Fourth Street Santa Ana, CA 92701 Attn: Transcript Orders (name of Judge who held the hearing)

#### (e) Copies of Transcripts.

- (1) Copies Obtained from Transcriber. Once the Transcript Order Form requesting a transcript of a hearing is entered on the related case docket, a Transcription Service Provider is designated and materials for transcription are sent by the court to the designated Transcription Service Provider. If more than one party files a Transcript Order Form for the same hearing, the first Transcript Order Form on the docket takes precedence. All other parties that wish to obtain a transcript of the same hearing are to contact the Transcription Service Provider designated on the case docket.
- Transcripts with 90-Day Restriction. Finished transcripts are provided to the court by the designated Transcription Service Provider. The transcript is filed on the case docket and restricted for 90 days from the filed date as set forth in the *Guide to Judiciary Policy* Vol. 6, §510.25.10. During the 90-day restriction period, the transcript may be viewed at the Clerk's Office on a public computer terminal or a copy purchased from the designated Transcription Service Provider that created the original transcript. After the 90-day restriction has ended, the filed transcript will be available for inspection and copying in the Clerk's Office (See *Abbreviated Fee Schedule*, section 1.2, for photocopy fees) and for download from the court's CM/ECF system through the judiciary's PACER system (PACER fees may apply).

# 1.16 Mediation Program

- (a) <u>Coordination</u>. The court, in cooperation with local bar associations, coordinates a mediation program to enable parties in a case to settle their dispute without going to court. Through mediation, cases may be resolved more quickly, at a lower cost, and to the parties' mutual satisfaction, often without the stress and pressure of litigation. The program is governed by Second Amended General Order 95-01.
- (b) <u>Cases Eligible for Mediation Program</u>. Almost all controversies arising in an adversary proceeding, contested matter, or other dispute in a bankruptcy case are eligible for referral to the Mediation Program.
- (c) <u>How Cases are Assigned to the Mediation Program</u>. A judge assigns a case to mediation in one of three ways:
  - (1) At the request of the parties, by filling out a Request for Assignment to Mediation Program form and a related Proposed Order Assigning Matter to Mediation and Appointing Mediator and Alternate Mediator.

- (2) By order of the judge during the course of a court hearing.
- (3) By order of the judge outside the course of a court hearing.

#### (d) Who May be Appointed as a Mediator.

- (1) Both attorneys and non-attorneys may serve on the Panel of Mediators. Individuals who want to serve on the Panel apply to the Administrator of the Mediation Program in response to a courtestablished deadline. After receiving court approval, mediators are appointed to the panel for a three-year term. Mediators must meet certain qualifications before they are appointed and must complete 30 hours of mediation training (unless excused by the court due to a sufficient amount of previous mediation training and experience).
- (2) Except in certain limited circumstances, mediators serve without pay (<u>pro bono</u>). If payment is requested, the mediator's compensation shall be on such terms as are satisfactory to the mediator and the parties and is subject to the prior approval of the judge if the estate is to be charged with the expense.

#### (e) How Cases Proceed in the Mediation Program.

- (1) When the judge assigns a matter to the Mediation Program, a mediator and an alternate mediator are appointed. The parties are normally given the opportunity to select a mediator and an alternate mediator from a list (Panel of Mediators) provided by the court. If the parties cannot agree on a mediator, the judge will assign one. However, the judge may select and appoint a mediator and an alternate mediator without the parties' consent.
- (2) After selection, the mediator will contact the parties and arrange a time and a place to meet for a mediation conference. The parties must prepare a Mediation Statement 7 days prior to the meeting. This statement is **confidential** and is not filed with the court. No statements made in the Mediation Statement may be used for any purpose outside of the mediation conference. Mediation conferences are informal; the rules of procedure that apply in court are not used.
- (3) At the conclusion of the mediation conference, the mediator files <a href="Mediator's Certificate Regarding Conclusion of Mediation Conference">Mediation Conference</a> (Form 706) with the court advising the judge whether the matter settled. If the parties reach a settlement, a document, providing details of the settlement, is prepared and filed with the court. The court must approve all agreements. If the parties cannot reach an agreement, the judge will hear the case in court.

(f) How to Learn More about the Mediation Program. Mediation Program materials are available at no charge from the court's website, <www.cacb.uscourts.gov> -> Forms. They may also be purchased from the Intake Section at each division. (See Obtaining Central District Bankruptcy Forms, section 1.13, and section 6, Forms.) Materials available include:

Mediation Materials Available from the Court's Website
Bankruptcy Mediation Program Application
Bankruptcy Mediation Program Materials Addendum
Bankruptcy Mediation Program - Panel of Mediators - Biographical Information
Bankruptcy Mediation Program - Panel of Mediators - Contact Information
Bankruptcy Mediation Program - Panel of Mediators - Counties in Which Mediators are Authorized to Serve
Bankruptcy Mediation Program - Panel of Mediators - Foreign Languages Spoken
Bankruptcy Mediation Program - Panel of Mediators - Non-Attorney Professions
Bankruptcy Mediation Program - Procedures Manual

Mediation Form Number	Description of Mediation Form
Form 701	Request for Assignment to Mediation Program; Order Thereon
Form 702	Order Assigning Matter to Mediation Program and Appointing Mediator and Alternate Mediator [No Hearing Required]
Form 703	Notice of Mediator's or Alternate Mediator's Unavailability to Serve in Mediation Matter
Form 704	Notice of Request and Request for Appointment of Successor Mediator and/or Alternate Successor Mediator to Mediation Program
Form 705	Notice of Non-Compliance with Second Amended General Order No. 95-01 Governing Mediation Program
Form 706	Mediator's Certificate Regarding Conclusion of Mediation Conference

# **Section 1 - General Court Information**

Mediation Form Number	Description of Mediation Form
Form 708	Initial Mediation Confidentiality Agreement [Confidential - Not to be Filed with the Court]
Form 709	Mediator's Report of Mediation Conference [Confidential - Not to be Filed with the Court]
n/a	Notice of Entry of Order Assigning Matter to Mediation Program and Appointing Mediator and Alternate Mediator and Certificate of Mailing

This Page Intentionally Left Blank

#### 2.1 Case Commencement (Bankruptcy Petition) Documents

- (a) General Requirements [LBR 1002-1]. The following requirements must be met in order to file a voluntary petition and other case commencement documents with the court, either electronically or non-electronically, with the exception of chapter 9 and 15. Minimum requirements for filing a chapter 7, 11, 12 or 13 bankruptcy case, and a complete list of documents required to complete the filing and their corresponding deadlines, are detailed in sections 2.1(b) through 2.1(h).
  - (1) <u>Deadline to File Required Documents</u>. Unless extended by court order, the balance of the documents required by the FRBP must be filed within 14 days of the petition date, except the Statement of Intention in a chapter 7 case, which must be filed not later than 30 days after the filing of the petition.
  - (2) <u>Debtor's Address</u>. If a petition is filed under 11 U.S.C. §§ 301, 302, 303, or 1504, the debtor's actual street address must be disclosed in addition to any post office box address.
  - (3) <u>Attorney Information</u>.
    - (A) <u>General</u>. A voluntary petition filed pursuant to 11 U.S.C. §§ 301 and 302 by an attorney on behalf of any party must contain the attorney's state bar identification number, telephone number, fax number, and e-mail address in the attorney name block.
    - (B) <u>Signature of Counsel</u>. The name of the attorney signing a petition must be printed clearly below the signature line.
  - (4) <u>Divisions Place of Filing [LBR 1071-1]</u>.
    - (A) Filing of Petition. Unless otherwise ordered by the court, a petition commencing a case under the Bankruptcy Code must be filed in the "applicable division." The "applicable division" is determined by the location of the debtor's residence, principal offices, officers, and books and records, or where the majority of the debtor's assets are located based on a book value determination as set forth on the debtor's most current balance sheet. (Refer to Appendix B for the applicable division.)

- (B) Filing of Documents Other Than Petition Case Commencement Documents. Documents other than a petition must be filed only in the divisional office of the clerk to which the relevant cases or proceeding has been assigned. However, the clerk may, by special waiver or upon order of the court, accept documents in any office of the clerk irrespective of the division.
- (5) <u>Petition Forms</u>. Complete petition packages with instructions are available at no charge from the court's website, <www.cacb.uscourts.gov> ->Forms -> Petition Forms.
  - (A) <u>Case Commencement Documents Filed Electronically</u>. A paper copy of any case commencement document filed electronically is not required to be served on the judge or provided to the court.

- (b) Chapter 7 Individual (Bankruptcy Petition) Documents.
  - (1) At a minimum, documents (A, B, and C), <u>MUST BE FILED</u>, when applicable, or the bankruptcy filing will not be accepted.
    - (A) <u>Statement About Your Social Security Numbers</u> -- If filing electronically, this document *must* be filed separately from the other documents in this package. See *Court Manual*, section 3.6(b).
    - (B) Voluntary Petition for Individuals Filing for Bankruptcy (Official Form 101) -- this completed form must be signed by the debtor(s) after the debtor(s) has read the Notice Required by 11 U.S.C. § 342(b) for Individuals Filing Bankruptcy (Form 2010) that is available on the court's website.
    - (C) <u>Master Mailing List of Creditors</u> -- this is not a form; it is a list of creditors' names and addresses. Please see the *Requirements for Master Mailing List of Creditors* on page 2-29.
    - (D) Initial Statement About an Eviction Judgment Against You (Official Form 101A) this form must be filed with your voluntary petition IF you marked "Yes" to both questions in #11 on the Voluntary Petition for Individuals Filing for Bankruptcy (Official Form 101). As required by LBR 4001-1, the filer must attach to this Official Form 101A: 1) a check in the form of a certified cashier's check or money order payable to the lessor or landlord in the amount of any rent that would become due during the 30-day period after filing of the bankruptcy petition; and 2) a copy of the judgment for possession (LBR 4001-1).

### The Following Documents Must be Filed with the Voluntary Petition or within 14 Days After Filing the Voluntary Petition

The following documents, if applicable, MUST also be filed at the bankruptcy court with the Voluntary Petition, or within 14 days after the filing of the Voluntary Petition. If the following documents are not filed within 14 days after the filing of the Voluntary Petition, the bankruptcy case may be dismissed. If that happens, the debtor will lose whatever filing fees were paid, and the debtor's creditors will be able to resume collection activities.

- (E) <u>Debt Repayment Plan</u> if the credit counseling agency provided the debtor with a debt repayment plan, the debt repayment plan must be filed.
- (F) <u>Statement of Related Cases</u> (LBR Form F1015-2.1.STMT.RELATED.CASES).
- (G) <u>Summary of Your Assets and Liabilities and Certain Statistical Information</u> (Official Form 106Sum).
- (H) <u>Schedules A/B through J-2</u> -- If any of the applicable schedules do not apply, the debtor **MUST** print "NONE" on the form and file it with the other documents.

Schedule A/B: Property (Official Form 106A/B)

Schedule C: The Property You Claim as Exempt (Official Form 106C)

Schedule D: Creditors Who Have Claims Secured by Property (Official Form 106D)

Schedule E/F: Creditors Who Have Unsecured Claims (Official Form 106E/F)

Schedule G: Executory Contracts and Unexpired Leases (Official Form 106G)

Schedule H: Your Codebtors (Official Form 106H)

Schedule I: Your Income (Official Form 106I)

Schedule J: Your Expenses (Official Form 106J)

Schedule J-2: Expenses for Separate Household of Debtor 2 (Official Form 106J-2). You must file Official Form 106J-2 if you answered "yes" to both questions on Official Form 106J, Part 1.

- (I) <u>Declaration About an Individual Debtor's Schedules</u> (Official Form 106Dec).
- (J) <u>Statement of Financial Affairs for Individuals Filing For</u> Bankruptcy (Official Form 107).
- (K) <u>Disclosure of Compensation of Bankruptcy Petition Preparer</u> (Official Form 2800) -- this form must be filed if the debtor

- paid a non-attorney bankruptcy petition preparer to prepare any of the bankruptcy filing documents [11 U.S.C. § 110].
- (L) <u>Bankruptcy Petition Preparer's Notice, Declaration and Signature</u> (Official Form 119) -- this form must be filed if the debtor paid a non-attorney bankruptcy petition preparer to prepare any of the bankruptcy filing documents [11 U.S.C. § 110].
- (M) <u>Disclosure of Compensation of Attorney for Debtor</u> (Official Form 2030) -- this form is required when an attorney represents the debtor and/or prepared the bankruptcy filing documents. This form is not required if LBR form F 2090-1.CH7.ATTY.COMP.DISCLSR is filed.
- (N) Attorney's Disclosure of Compensation Arrangement in Individual Chapter 7 Case (LBR form F 2090-1.CH7.ATTY.COMP.DISCLSR) -- this form is filed if the debtor agreed to pay an attorney a specific amount for limited services.
- (O) Declaration by Debtor(s) as to Whether Income was Received From an Employer within 60 Days of the Petition Date [11 U.S.C.§ 521(a)(1)(B)(iv)] (LBR form F 1002-1.EMP.INCOME.DEC). If filing electronically, this document must be filed separately from the other documents in this package.
- (P) <u>Chapter 7 Statement of Your Current Monthly Income</u> (Official Form 122A-1).
- (Q) <u>Statement of Exemption from Presumption of Abuse Under §</u> 707(b)(2) (Official Form 122A-1SUPP).
- (R) <u>Chapter 7 Means Calculation</u> (Official Form 122A-2).
- (S) Verification of Master Mailing List of Creditors [LBR 1007-1(a)] (LBR form F 1007-1.MASTER.MAILING.VERIFICATION).
- (T) <u>Certificate of Credit Counseling</u> a certificate of credit counseling is issued by the credit counseling agency after the debtor has completed a credit counseling course. **This document** *must* be filed separately from the other documents in this package.

# The Following Document Must be Filed with the Voluntary Petition or within 30 Days After Filing the Voluntary Petition

- (U) Statement of Intention for Individuals Filing Under Chapter 7 (Official Form 108) -- this form must be filed within 30 days from filing of the bankruptcy case or by the date set for the meeting of creditors [11 U.S.C. § 521(a)(2)(A)].
- (V) Statement About Payment of an Eviction Judgment Against You (Official Form 101B) if you filed Official Form 101A (see E) this form must be filed within 30 days after the filing of the Voluntary Petition if the Debtor(s) wishes to stay in their residence for more than 30 days after filing the Voluntary Petition.

#### **Optional Form with No Deadline for Filing**

(W) Debtor's Request to Activate Electronic Noticing (DeBN) (local form F 9036-1.DeBN.ACTIVATE) -- this is an optional form for individual debtors to request orders and court-generated notices by email (at no cost) through the DeBN program, instead of by U.S. mail. If filing electronically, this document must be filed separately from the other documents in this package.

### (c) <u>Chapter 7 Non-Individual (Bankruptcy Petition) Documents.</u>

- (1) At a minimum, documents (A and B), MUST BE FILED, when applicable, or the bankruptcy filing will not be accepted.
  - (A) <u>Voluntary Petition for Non-Individuals Filing for Bankruptcy</u> (Official Form 201) -- this completed form must be signed by the authorized representative of the Debtor(s).
  - (B) <u>Master Mailing List of Creditors</u> this is not a form; it is a list of creditors' names and addresses. Please see the *Requirements for Master Mailing List of Creditors* on page 2-29.

# The Following Documents Must be Filed with the Voluntary Petition or within 14 days After Filing the Voluntary Petition

The following documents, if applicable, MUST also be filed at the bankruptcy court with the Voluntary Petition, or within 14 days after the filing of the Voluntary Petition. If the following documents are not filed within 14 days after the filing of the Voluntary Petition, the bankruptcy case may be dismissed. If that happens, the debtor will lose whatever filing fees were paid, and the debtor's creditors will be able to resume collection activities.

- (C) <u>Corporate Resolution Authorizing Filing of the Petition</u> this is not a form and is required only if the debtor is a corporation.
- (D) <u>Corporate Ownership Statement</u> (LBR form F 1007-4.CORP.OWNERSHIP.STMT) this is required only if the debtor is a corporation (other than a government unit) [LBR 1007-4].
- (E) <u>Statement of Related Cases</u> (LBR form F 1015-2.1.STMT.RELATED.CASES).
- (F) <u>Summary of Assets and Liabilities for Non-Individuals</u> (Official Form 206Sum).
- (G) <u>Schedules A/B, D through H</u> -- If any of the applicable schedules do not apply, the debtor MUST print "NONE" on the form and file it with the other documents).

Schedule A/B: Assets – Real and Personal Property (Official Form 206A/B)

Schedule D: Creditors Who Have Claims Secured by Property (Official Form 206D)

Schedule E/F: Creditors Who Have Unsecured Claims (Official Form 206E/F)

Schedule G: Executory Contracts and Unexpired Leases (Official Form 206G)

Schedule H: Your Codebtors (Official Form 206H)

- (H) <u>Declaration Under Penalty of Perjury for Non-Individual Debtors</u> (Official Form 202).
- (I) <u>Statement of Financial Affairs for Non-Individuals Filing For Bankruptcy</u> (Official Form 207).
- (J) <u>Disclosure of Compensation of Attorney for Debtor</u> (Official Form 2030) -- this form is required when an attorney represents the debtor and/or prepared the bankruptcy filing documents.
- (K) <u>Verification of Master Mailing List of Creditors [LBR 1007-1(a)]</u> (LBR form F 1007-1.MAILING.LIST.VERIFICATION).

#### Optional Form with No Deadline for Filing

(L) Debtor's Request to Activate Electronic Noticing (DeBN) - local form F 9036-1.1.DeBN.ACTIVATE) – this is an optional form for the debtor's authorized representative to request orders and court-generated notices by email (at no cost), instead of by U.S. mail. If filing electronically, this document must be filed separately from the other documents in this package.

- (d) <u>Chapter 11 Individual (Bankruptcy Petition) Documents</u>.
  - (1) At a minimum, documents (A, B, C, and D), <u>MUST BE FILED</u>, when applicable, or the bankruptcy filing will not be accepted.
    - (A) <u>Statement About Your Social Security Numbers</u> (Official Form 121) -- If filing electronically, this document *must* be filed separately from the other documents in this package. See *Court Manual*, section 3.6(b).
    - (B) Voluntary Petition for Individuals Filing for Bankruptcy (Official Form 101) -- this completed form must be signed by the debtor(s) after the debtor(s) has read the Notice Required by 11 U.S.C §3421(b) for Individuals Filing Bankruptcy (Form 2010) that is available.
    - (C) For Individual Chapter 11 Cases: List of Creditors Who Have the 20 Largest Unsecured Claims Against You and Are Not Insiders (Official Form 104).
    - (D) <u>Master Mailing List of Creditors</u> -- this is not a form, it is a list of creditors' names and addresses. Please see the *Requirements for Master Mailing List of Creditors* on page 2-29.
    - (E) Initial Statement About an Eviction Judgment Against You (Official Form 101A -- this form must be filed with your voluntary petition IF you marked "Yes" to both questions in #11 on the Voluntary Petition for Individuals Filing for Bankruptcy (Official Form 101). As required by LBR 4001-1, the filer must attach to this Official Form 101A: 1) a check in the form of a certified cashier's check or money order payable to the lessor or landlord in the amount of any rent that would become due during the 30-day period after filing of the bankruptcy petition; and 2) a copy of the judgment for possession (LBR 4001-1).

# The Following Documents Must be Filed with the Voluntary Petition or within 14 Days After Filing the Voluntary Petition

The following documents, if applicable, MUST also be filed at the bankruptcy court with the Voluntary Petition, or within 14 days after the filing of the Voluntary Petition. If the following documents are not filed within 14 days after the filing of the Voluntary Petition, the bankruptcy case may be dismissed. If that happens, the debtor will lose whatever filing fees were

paid, and the debtor's creditors will be able to resume collection activities.

- (F) <u>Debt Repayment Plan</u> if the credit counseling agency provided the debtor with a debt repayment plan, the debt repayment plan must be filed.
- (G) <u>Statement of Related Cases</u> (LBR form F 1015-2 1.STMT.RELATED.CASES).
- (H) <u>Summary of Your Assets and Liabilities and Certain Statistical Information</u> (Official Form 106Sum).
- (I) <u>Schedules A/B through J-2</u>. If any of the applicable schedules do not apply, the debtor **MUST** print "NONE" on the form and file it with the other documents.

Schedule A/B: Property (Official Form 106A/B)

Schedule C: The Property You Claim as Exempt (Official Form 106C)

Schedule D: Creditors Who Have Claims Secured by Property (Official Form 106D)

Schedule E/F: Creditors Who Have Unsecured Claims (Official Form 106E/F)

Schedule G: Executory Contracts and Unexpired Leases (Official Form 106G)

Schedule H: Your Codebtors (Official Form 106H)

Schedule I: Your Income (Official Form 106I)

Schedule J: Your Expenses (Official Form 106J)

Schedule J-2: Expenses for Separate Household of Debtor 2 (Official Form 106J-2) - You must file Official Form 106J-2 if you answered "yes" to both questions on Official Form 106J, Part 1.

- (J) <u>Declaration About an Individual Debtor's Schedules</u> (Official Form 106Dec).
- (K) <u>Statement of Financial Affairs for Individuals Filing For Bankruptcy</u> (Official Form 107).

- (L) <u>Disclosure of Compensation of Bankruptcy Petition Preparer</u> (Official Form 2800) this form must be filed if the debtor paid a non-attorney bankruptcy petition preparer to prepare any of the documents listed in this Petition Package [11 U.S.C. § 110].
- (M) <u>Bankruptcy Petition Preparer's Notice, Declaration and Signature</u> (Official Form 119) -- this form must be filed if the debtor paid a non-attorney bankruptcy petition preparer to prepare any of the bankruptcy case filing documents [11 U.S.C. § 110].
- (N) <u>Disclosure of Compensation of Attorney for Debtor</u> (Official Form 2030) -- this form is required when an attorney represents the debtor and/or prepared the bankruptcy filing documents.
- (O) Declaration by Debtor(s) as to Whether Income was Received From an Employer within 60 Days of the Petition Date) [11 U.S.C. § 521(a)(1)(B)(iv)] (LBR form F 1002-1.EMP.INCOME.DEC). If filing electronically, this document must be filed separately from the other documents in this package.
- (P) Chapter 11 Statement of Your Current Monthly Income (Official Form 122B). Required unless the case is filed under subchapter V.
- (Q) <u>Verification of Master Mailing List of Creditors [LBR 1007-1(a)]</u>(LBRform F 1007-1.1.MASTER.MAILING.VERIFICATION).
- (R) <u>Certificate of Credit Counseling</u> -- a certificate of credit counseling is issued by the credit counseling agency after the debtor(s) has completed a credit counseling course. **This document** *must* be filed separately from the other documents in this package.

# The Following Document Must be Filed with the Voluntary Petition or within 30 Days After Filing the Voluntary Petition

(S) Statement About Payment of an Eviction Judgment Against You (Official Form 101B) – if you filed Official Form 101A (see F) -- this form must be filed within 30 days after the filing of the Voluntary Petition if the Debtor(s) wishes to stay in their residence for more than 30 days after filing the Voluntary Petition.

### Optional Form with No Deadline for Filing

(T) Debtor's Request to Activate Electronic Noticing (DeBN) (local form F 9036-1.1.DeBN.ACTIVATE -- this is an optional form for individual debtors to request orders and court-generated notices by email (at no cost) through the DeBN program, instead of by U.S. mail. If filing electronically, this document must be filed separately from the other documents in this package.

- (e) Chapter 11 Non-Individual (Bankruptcy Petition) Documents.
  - (1) At a minimum, documents (A, B, C, and D), <u>MUST BE FILED</u>, when applicable, or the bankruptcy filing will not be accepted.
    - (A) <u>Voluntary Petition for Non-Individuals Filing for Bankruptcy</u> (Official Form 201) this completed form must be signed by the authorized signer for the Debtor.
    - (B) Chapter 11 or Chapter 9 Cases: List of Creditors Who Have the 20 Largest Unsecured Claims and Are Not Insiders (Official Form 204).
    - (C) Attachment to Voluntary Petition for Non-Individuals Filing for Bankruptcy Under Chapter 11 (Official Form 201A) this form is filed only by debtors who are required to file periodic reports with the Securities and Exchange Commission (e.g., Forms 10K and 10Q).
    - (D) <u>Master Mailing List of Creditors</u> this is not a form, it is a list of creditors' names and addresses. Please see the *Requirements for Master Mailing List of Creditors* on page 2-29.

### The Following Documents Must be Filed with the Voluntary Petition or within 14 days After Filing the Voluntary Petition

The following documents, if applicable, MUST also be filed at the bankruptcy court with the Voluntary Petition, or within 14 days after the filing of the Voluntary Petition. If the following documents are not filed within 14 days after the filing of the Voluntary Petition, the bankruptcy case may be dismissed. If that happens, the debtor will lose whatever filing fees were paid, and the debtor's creditors will be able to resume collection activities.

- (E) <u>Corporate Resolution Authorizing Filing of the Petition</u> this is not a form and is required only if the debtor is a corporation.
- (F) <u>Corporate Ownership Statement</u> (LBR form F 1007-4.CORP.OWNERSHIP.STMT) this is an optional form for the statement that is required under LBR 1007-4 if the debtor is a corporation (other than a government unit).
- (G) <u>List of Equity Security Holders</u> required for corporations or partnerships if not included on the Master Mailing List of

Creditors. The List of Equity Security Holders must be in the same format as specified in the *Requirements for Master Mailing List of Creditors* on page 2-29.

- (H) <u>Statement of Related Cases</u> (LBR form F 1015-2.1.STMT.RELATED.CASES).
- (I) <u>Summary of Assets and Liabilities for Non-Individuals</u> <u>Schedules</u> (Official Form 206Sum).
- (J) Schedules A/B, D through H. (Official Forms 206A/B, 206D, 206E/F, 206G, 206H). If any of the applicable schedules do not apply, the debtor **MUST** print "NONE" on the form and file it with the other documents.

Schedule A/B: Assets – Real and Personal Property (Official Form 206A/B)

Schedule D: Creditors Who Have Claims Secured by Property (Official Form 206D)

Schedule E/F: Creditors Who Have Unsecured Claims (Official Form 206E/F)

Schedule G: Executory Contracts and Unexpired Leases (Official Form 206G)

Schedules H: Your Codebtors (Official Form 206H)

- (K) <u>Declaration Under Penalty of Perjury for Non-Individual</u> <u>Debtors</u> (Official Form 202).
- (L) <u>Statement of Financial Affairs for Non-Individuals Filing for</u> Bankruptcy (Official Form 207).
- (M) <u>Disclosure of Compensation of Attorney for Debtor</u> (Official Form 2030) this form is required when an attorney represents the debtor or prepared the bankruptcy filing documents.
- (N) <u>Verification of Master Mailing List of Creditors [LBR 1007-1(a)]</u> (LBR form F 1007-.1.MAILING.LIST.VERIFICATION).

### **Optional Form with No Deadline for Filing**

(O) Debtor's Request to Activate Electronic Noticing (DeBN) (local form F 9036-1.1.DeBN.ACTIVATE – this is an optional form for the debtor's authorized representative to request orders and court-generated notices by email (at no cost), instead of by U.S. mail. If filing electronically, this document must be filed separately from the other documents in this package.

- (f) Chapter 12 Individual (Bankruptcy Petition) Documents.
  - (1) At a minimum, documents (A, B, and C) <u>MUST BE FILED</u>, when applicable, or the bankruptcy filing will not be accepted.
    - (A) <u>Statement About Your Social Security Numbers</u> (or Other Individual Taxpayer- Identification Number (ITIN(s))) (Official Form 121). -- If filing electronically, this document must be filed separately from the other documents in this package. See Court Manual, section 3.6(b).
    - (B) <u>Voluntary Petition</u> (Official Form 101) -- this completed form must be signed by the debtor(s) after the debtor(s) has read the Notice Required by 11 U.S.C. § 341(b) for Individuals Filing Bankruptcy (Form 2010) that is available.
    - (C) <u>Master Mailing List of Creditors</u> -- this is not a form; it is a list of creditors' names and addresses. Please see the *Requirements for Master Mailing List of Creditors* on page 2-29.

# The Following Documents Must be Filed with the Voluntary Petition or within 14 Days After Filing the Voluntary Petition

The following documents, if applicable, MUST also be filed at the bankruptcy court with the Voluntary Petition, or within 14 days after the filing of the Voluntary Petition. If the following documents are not filed within 14 days after the filing of the Voluntary Petition, the bankruptcy case may be dismissed. If that happens, the debtor will lose whatever filing fees were paid, and the debtor's creditors will be able to resume collection activities.

- (D) <u>Debt Repayment Plan</u> -- if the credit counseling agency provided the debtor with a debt repayment plan, the debt repayment plan must be filed.
- (E) <u>Statement of Related Cases</u> (LBR form F 1015-2.1.STMT.RELATED.CASES).
- (F) <u>Summary of Your Assets and Liabilities and Certain Statistical Information</u> (Official Form 106Sum).

(G) Schedules A/B through J-2 -- If any of the schedules do not apply, the debtor **MUST** print "NONE" on the form and file it with the other documents.

Schedule A/B: Property (Official Form 106A/B)

Schedule C: The Property You Claim as Exempt (Official Form 106C)

Schedule D: Creditors Who Have Claims Secured by Property (Official Form 106D)

Schedule E/F: Creditors Who Have Unsecured Claims (Official Form 106E/F)

Schedule G: Executory Contracts and Unexpired Leases (Official Form 106G)

Schedule H: Your Codebtors (Official Form 106H)

Schedule I: Your Income (Official Form 106I)

Schedule J: Your Expenses (Official Form 106J)

Schedule J-2: Expenses for Separate Household of Debtor 2 (Official Form 106J-2). You must file Official Form 106J-2 if you answered "yes" to both questions on Official Form 106J, Part 1.

- (H) <u>Declaration About an Individual Debtor's Schedules</u> (Official Form 106Dec).
- (I) <u>Statement of Financial Affairs for Individuals Filing for</u> Bankruptcy (Official Form 107).
- (J) <u>Disclosure of Compensation of Bankruptcy Petition Preparer</u> (Official Form 2800) this form must be filed if the debtor paid a non-attorney bankruptcy petition preparer to prepare any of the documents listed in this Petition Package [11 U.S.C. § 110].
- (K) <u>Bankruptcy Petition Preparer's Notice, Declaration and Signature</u> (Official Form 119) -- this form must be filed only if the debtor paid a non-attorney bankruptcy petition preparer to prepare any of the bankruptcy filing documents. [11 U.S.C. § 110].

- (L) <u>Disclosure of Compensation of Attorney for Debtor</u> (Official Form 2030) -- this form is required only when an attorney represents the debtor and/or prepared the bankruptcy filing documents.
- (M) Declaration by Debtor(s) as to Whether Income was Received From an Employer within 60 Days of the Petition Date) [11 U.S.C. § 521(a)(1)(B)(iv)] (LBR form F 1002-1.EMP.INCOME.DEC). If filing electronically, this document must be filed separately from the other documents in this package.
- (N) <u>Verification of Master Mailing List of Creditors [LBR 1007-1(a)]</u> (LBR form F1007-1.MASTER.MAILING.VERIFICATION).
  - <u>Certificate of Credit Counseling</u> a certificate of credit counseling is issued by the credit counseling agency after the debtor(s) has completed a credit counseling course. **This document** *must* be filed separately from the other documents in this package.
- (O) Chapter 12 Plan -- Must be filed within 90 days from the date the bankruptcy petition is filed. [11 U.S.C. § 1222].

### Optional Form with No Deadline for Filing

(P) <u>Debtor's Request to Activate Electronic Noticing (DeBN)</u>
(local form F 9036-1.1.DeBN.ACTIVATE) – this is an *optional*form for individual debtors to request orders and courtgenerated notices by email (at no cost) instead of by U.S.
mail. If filing electronically, this document *must* be filed
separately from the other documents in this package.

### (g) Chapter 12 Non-Individual (Bankruptcy Petition) Documents.

- (1) At a minimum, documents (A and B) <u>MUST BE FILED</u>, when applicable, or the bankruptcy filing will not be accepted.
  - (A) <u>Voluntary Petition for Non-Individuals Filing for Bankruptcy</u> (Official Form 201) -- this completed form must be signed by the authorized signer for the Debtor.
  - (B) <u>Master Mailing List of Creditors</u> -- this is not a form; it is a list of creditors' names and addresses. Please see the *Requirements for Master Mailing List of Creditors* on page 2-29.

# The Following Documents Must be Filed with the Voluntary Petition or within 14 Days After Filing the Voluntary Petition

The following documents, if applicable, MUST also be filed at the bankruptcy court with the Voluntary Petition or within 14 days after the filing of the Voluntary Petition. If the following documents are not filed within 14 days after the filing of the Voluntary Petition, the bankruptcy case may be dismissed. If that happens, the debtor will lose whatever filing fees were paid, and the debtor's creditors will be able to resume collection activities.

- (C) <u>Corporate Resolution Authorizing Filing of the Petition</u> this is not a form and is required only if the debtor is a corporation.
- (D) <u>Corporate Ownership Statement</u> (LBR form F 1007-4.CORP.OWNERSHIP.STMT) this is an optional form for the statement that is required under LBR 1007-4 if the debtor is a corporation (other than a governmental unit).
- (E) <u>List of Equity Security Holders</u> required for corporations or partnerships if not included on the Master Mailing List of Creditors. The list of Equity Security Holders must be in the same format as specified in the Requirements for Master Mailing List of Creditors on 2-29.
- (F) <u>Statement of Related Cases</u> (LBR form F 1015-2.1.STMT.RELATED.CASES).
- (G) <u>Summary of Assets and Liabilities for Non-Individuals</u> Schedules Official Form 206Sum).
- (H) Schedules A/B, D through H.

Schedule A/B: Assets - Real and Personal Property (Official Form 206A/B)

Schedule D: Creditors Who Have Claims Secured by Property (Official Form 206D)

Schedule E/F: Creditors Who Have Unsecured Claims (Official Form 206E/F)

Schedule G: Executory Contracts and Unexpired Leases (Official Form 206G)

Schedules H: Your Codebtors (Official Form 206H)

- (I) <u>Declaration Under Penalty of Perjury for Non-Individuals</u> <u>Filing for Bankruptcy</u> (Official Form 202).
- (J) <u>Statement of Financial Affairs for Non-Individuals Filing for Bankruptcy</u> (Official Form 207).
- (K) <u>Disclosure of Compensation of Attorney for Debtor</u> (Official Form 2030) -- this form is required when an attorney represents the debtor and/or prepared the bankruptcy filing documents.
- (L) <u>Verification of Master Mailing List of Creditors [LBR 1007-1(a)]</u> (LBR form F 1007-1.1.MASTER.MAILING.VERIFICATION.
- (M) Chapter 12 Plan -- Must be filed within 90 days from the date the bankruptcy petition is filed. [11 U.S.C. § 1222].

### Optional Form with No Deadline for Filing

(N) Debtor's Request to Activate Electronic Noticing (DeBN) (local form F 9036-1.1.DeBN.ACTIVATE) – this is an optional form for the debtors authorized representative to request orders and court-generated notices by email (at no cost) instead of by U.S. mail. If filing electronically, this document must be filed separately from the other documents in this package.

### (h) Chapter 13 (Bankruptcy Petition) Documents.

- (1) At a minimum, documents (A, B and C) MUST BE FILED, when applicable, or the bankruptcy filing will not be accepted
  - (A) <u>Statement About Your Social Security Numbers</u> (Official Form 121). -- If filing electronically, this document *must* be filed separately from the other documents in this package. See *Court Manual*, section 3.6(b).
  - (B) <u>Voluntary Petition for Individuals Filings for Bankruptcy</u> (Official Form 101) -- this completed form must be signed by the debtor(s).
  - (C) <u>Master Mailing List of Creditors</u> -- this is not a form; it is a list of creditors' names and addresses. Please see the *Requirements for Master Mailing List of Creditors* on page 2-29.
  - (D) Initial Statement About an Eviction Judgment Against You (Official Form 101A) this form must be filed with your voluntary petition IF you marked "Yes" to both questions in #11 on the Voluntary Petition for Individuals Filing for Bankruptcy (Official Form 101). As required by LBR 4001-1, the filer must attach to this Official Form 101A 1) a check in the form of a certified cashier's check or money order payable to the lessor or landlord in the amount of any rent that would become due during the 30-day period after filing of the bankruptcy petition; and 2) a copy of the judgment for possession (LBR 4001-1).

### The Following Documents Must be Filed with the Voluntary Petition or within 14 Days After Filing the Voluntary Petition

The following documents, if applicable, MUST also be filed at the bankruptcy court with the Voluntary Petition, or within 14 days after the filing of the Voluntary Petition. If the following documents are not filed within 14 days after the filing of the Voluntary Petition, the bankruptcy case may be dismissed. If that happens, the debtor will lose whatever filing fees were paid, and the debtor's creditors will be able to resume collection activities.

(E) <u>Debt Repayment Plan</u> -- if the credit counseling agency provided the debtor with a debt repayment plan, the debt repayment plan must be filed.

- (F) <u>Statement of Related Cases</u> (LBR Form F 1015-2.1.STMT.RELATED.CASES).
- (G) <u>Summary of Your Assets and Liabilities and Certain Statistical Information</u> (Official Form 106Sum).
- (H) <u>Schedules A/B through J-2</u> If any of the schedules do not apply, the debtor **MUST** print "NONE" on the form and file it with the other documents.

Schedule A/B: Property (Official Form 106A/B)

Schedule C: The Property You Claim as Exempt (Official Form 106C)

Schedule D: Creditors Who Have Claims Secured by Property (Official Form 106D)

Schedule E/F: Creditors Who Have unsecured (Official Form 106E/F)

Schedule G: Executory Contracts and Unexpired Leases (Official Form 106G)

Schedule H: Your Codebtors (Official Form 106H)

Schedule I: Your Income (Official Form 106I)

Schedule J: Your Expenses (Official Form 106J)

Schedules J-2: Expenses for Separate Household of Debtor 2 (Official Form 106J-2). You must file Official Form 106J-2 if you answered "yes" to both questions on Official Form 106J, Part 1.

- (I) <u>Declaration About an Individual Debtor's Schedules</u> (Official Form 106Dec).
- (J) <u>Statement of Financial Affairs for Individuals Filing for Bankruptcy</u> (Official Form 107).
- (K) <u>Disclosure of Compensation of Bankruptcy Petition Preparer</u> (Official Form 2800) -- this form must be filed only if the debtor paid a non-attorney bankruptcy petition preparer to prepare any of the documents listed in this Petition Package [11 U.S.C. § 110].

- (L) <u>Bankruptcy Petition Preparer's Notice, Declaration and Signature</u> (Official Form 119) -- this form must be filed only if the debtor paid a non-attorney bankruptcy petition preparer to prepare any of the bankruptcy case filing documents [11 U.S.C. § 110].
- (M) <u>Disclosure of Compensation of Attorney for Debtor</u> (Official Form 2030) -- this form is required only when an attorney represents the debtor and/or prepared the bankruptcy filing documents.
- (N) Declaration by Debtor(s) as to Whether Income was Received From an Employer within 60 Days of the Petition Date [11 U.S.C. §521(a)(1)(B)(iv)] (F 1002-1.EMP.INCOME.DEC). If filing electronically, this document must be filed separately from the other documents in this package.
- (O) <u>Chapter 13 Statement of Your Current Monthly Income and Calculation of Commitment Period</u> (Official Form 122C-1).
- (P) <u>Chapter 13 Statement of Your Disposable Income</u> (Official Form 122C-2).
- (Q) <u>Verification of Master Mailing List of Creditors [LBR 1007-1(a)]</u> (LBR form F 1007-1.MASTER.MAILING.VERIFICATION).
- (R) <u>Certificate of Credit Counseling</u> a certificate of credit counseling is issued by the credit counseling agency after the debtor has completed a credit counseling course. **If filing electronically, this document** *must* **be filed separately from the other documents in this package**.
- (S) Chapter 13 Plan (LBR form F 3015-1.01.CHAPTER13.PLAN) If filing electronically, this document must be filed separately from the other documents in this package.

# The Following Documents Must be Filed with the Voluntary Petition or within 30 Days After Filing the Voluntary Petition

(T) Statement About Payment of an Eviction Judgment Against
You (Official Form 101B) – if you filed Official Form 101A
(see D) - this form must be filed within 30 days after the filing
of the Voluntary Petition if the debtor wishes to stay in their

residence for more than 30 days after filing the Voluntary Petition.

#### Optional Form with No Deadline for Filing

(U) Debtor's Request to Activate Electronic Noticing (DeBN) (local form F 9036-1.1.DeBN.ACTIVATE) – this is an optional form for individual debtors to request orders and court-generated notices by email (at no cost) through the DeBN program, instead of by U.S. mail. If filing electronically, this document must be filed separately from the other documents in this package.

### (i) <u>Involuntary Bankruptcy Case [11 U.S.C. §303]</u>.

- (1) Involuntary Petitions must be filed at the Intake window of the applicable division unless you are an attorney with an ECF account. Account holders may click <a href="here">here</a> for electronic filing instructions.
- (2) Document required to file an involuntary bankruptcy case:
  - (A) <u>Involuntary Petition Against an Individual</u> (Official Form 105) for individual debtors, or
  - (B) <u>Involuntary Petition Against a Non-Individual</u> (Official Form 205) for non-individual debtors.

### 2.2 <u>Incomplete Case Commencement Filings</u>

- (a) <u>Deficient Filings</u>. Filing of a petition or other document is considered deficient if the document:
  - (1) Does not comply with either the *FRBP* or the *LBRs*.
  - (2) Is submitted with insufficient funds or paid in a method not accepted by the court. (See Fee Acceptance Policy, section 2.4(b).)

#### (b) Emergency Filings.

(1) Emergency case commencement or other filings, before and after regular business hours, are handled by Clerk's Office staff on a case-by-case basis. Some examples of what the Clerk's Office considers to be legitimate requests for emergency filings include:

- 1. Petitioner is involved in a pending sale or foreclosure;
- 2. Unlawful detainer order;
- 3. Wage garnishment;
- 4. Expedited hearings on shortened notice (e.g., Ex Parte Motion); and
- 5. Unusually large volume of documents (e.g., mega case documents).
- (2) Approval for an emergency filing must be coordinated with the Intake Supervisor or other court official. For more information, call:

Division	Telephone Number
Los Angeles	(213) 894-6751
Riverside	(951) 774-1101
Santa Ana	(714) 338-5332
Northern	(805) 884-4885
San Fernando Valley	(818) 587- <del>2833</del> <u>2864</u>

### 2.3 Requirements for Master Mailing List of Creditors [LBR 1007-1]

A Master Mailing List of Creditors, with the names and addresses of the creditors, must be filed in all bankruptcy cases and must be submitted in the following format (see *Exhibit 1*, Example of Format for Master Mailing List of Creditors on the next page):

- 1. Typed on **blank**, unlined, standard white 8-1/2 x 11 inch medium weight paper using **uppercase** and **lowercase** letter quality fonts, no smaller than **10 point** nor greater than **14 point**, in either Arial, Calibri, Cambria, Courier, Times New Roman, Helvetica, Geneva, or Letter Gothic;
- 2. Typed in a single column with no letters closer than 1-1/2 inches from any edge of the paper and left justified.
- Typed with no more than 8 name/address blocks per page. Each block must consist of no more than 5 lines total for each name/address with at least 2 blank lines in between. The first line, or name, can be no more than 50 characters in length including spaces, and the address lines can be no more than 40 characters in length including spaces. The attention line, if any, must be included on the second line of the block. DO NOT INCLUDE ACCOUNT NUMBERS. The city, state (2-letter abbreviation in capital letters only, e.g., CA), and zip code must be on the last line. Nine-digit zip codes should be separated by a hyphen. (See Exhibit 1.)
- 4. Master Mailing List pages must list the creditors from schedules D, and E/F of the bankruptcy case filing. Use as many pages as needed. **Do not include** the debtor, joint debtor, U.S. Trustee, Internal Revenue Service, or Franchise Tax Board on the Master Mailing List.
- 5. Do not use punctuation, except for one comma between city and state (for example Los Angeles, CA 90012).
- 6. If a separate Equity Holders List is filed, it must comply with the above format requirements.
- 7. If the Master Mailing List is electronically submitted, it must be: (1) <u>filed</u> in PDF format; and (2) <u>uploaded</u> as a plaintext (.txt) file.

### Exhibit 1

### **Example of Format for Master Mailing List of Creditors**

Acme Auto Repair 1234 S Street Los Angeles, CA 90005

Acme Hair Repair Attn Herman 1234 S Ave Los Angeles, CA 90005-0001

Acme Dental Clinic 745 Tungsten Boulevard Hollywood, CA 90027

Acme Talent Agency 421 N Copper Canyon Way Burbank, CA 91505-0002

Loans By Acme 7485 Chromium Circle Beverly Hills, CA 90210

Acme And Sons Insurance Attn D Acme 13363 Hierro Street Suite 25 Van Nuys, CA 91401

Acme Bar and Grill 114 Aluminum Alley Chatsworth, CA 91313

### 2.4 Filing Fees

- (a) <u>Fee Schedule</u>. For a list of current filing fees, refer to the Quick Guide to the Court in section 1.2.
- (b) Fee Acceptance Policy. The Bankruptcy Court will accept cash, U. S. Postal Service money orders, cashier's checks from an acceptable financial institution, attorney or law firm checks (payable to the U. S. Bankruptcy Court) and American Express, Discover, MasterCard, and VISA for payment of fees. Credit card transactions must be made in person by the cardholder; however, this does not apply to electronically filed documents. The court does not accept personal checks or credit cards from debtors to pay fees. All attorney/law firm checks must include a current pre-printed name, street address, telephone number, and California attorney bar number. Do not send cash through the mail. Also refer to the Quick Guide to the Court, section 1.2.

# 2.5 <u>Documents Filed After Case Commencement</u> [LBR 5005-2; LBR 9004-1]

- (a) <u>Copies Required</u>. The following copy requirements apply for documents filed after filing the petition and other case commencement documents.
  - (1) <u>Documents Electronically Filed</u>. The only copy that may be required is a judge's copy. Please refer to *Judge's Copies*, section 3.5(b) and *Appendix F* of this Court Manual. Appendix F contains a list of filed documents that are not required to be served upon the judge.
  - (2) Documents *Not* Electronically Filed.
    - (A) <u>Judge's Copy</u>. Refer to *Appendix F* to see if a Judge's copy is required. If a Judge's copy is required, one copy that contains a "Filed" stamp on page one of the document should be marked as "*Judge's Copy*" and must comply with sections 2.5 and 3.5(b), and be served according to sections 3.5(b) and Appendix F.
    - (B) Conformed Copy for You. If you file a document in person at the intake window, please bring an extra set if you wish to take a conformed copy back with you. Or, if you wish to have a conformed copy mailed to you, you must include an additional copy and a self-addressed stamped envelope with sufficient postage to cover the cost of mailing the conformed copy.

- (b) Form and Format of Documents. Unless otherwise expressly provided by the LBRs or section 3.5 of this Court Manual, a paper document filed or lodged with the court and any exhibit hereto must comply with the following form and format requirements:
  - (1) <u>Legibility</u>. A paper document submitted for filing must be typewritten, legibly printed if prepared by hand, computer generated, or prepared by a photocopying or other duplicating process that will produce clear and permanent copies equally legible to printing, in black or dark blue ink.

### (2) <u>Paper</u>.

### (A) Size and Quality.

- (i) <u>Documents Filed Electronically</u>. Individual pages of documents shall not exceed 8.5 X 11 inches. A CM/ECF User should check the page size prior to attempting to upload the PDF in the CM/ECF system. PDF files with pages exceeding the 8.5 X 11 inch limit must be modified before uploading. See section 3.5(d) of this Court Manual.
- (ii) Documents Filed at Intake Window. The original paper document must be submitted on paper that is opaque, unglazed, 8.5 X 11 inches in size, not less than 20 pounds in weight, and capable of producing a good quality image when scanned using the court's equipment and software. Coated, glossy, bond, card stock, onion skin, lightweight or oversized paper can cause paper jams and may not be used.

#### (B) Numbered Margins.

- (i) Required. Numbered margins are required for documents generated by a party, such as a motion, response, reply, declaration, stipulation, adversary complaint, etc. The paper must be numbered on the left margin with not more than 28 lines per page. The lines on each page must be numbered consecutively.
- (ii) <u>Not Required</u>. Numbered margins are not required on court- approved forms. They are also not required on exhibits filed in support of a motion, response, reply, declaration, etc.
- (C) <u>Typeface</u>. The typeface must not be smaller than 12 point

unless it is in a petition package or other court-approved form. As an example, this is 12-point type. Required typefaces are Arial, Courier, Times New Roman, Helvetica, Geneva or Letter Gothic. Font sizes smaller than 12 point may not be legible after imaging and must not be used. Line 1 must begin at least 1 inch below the top edge of the paper.

- (D) <u>Interlineation</u>. No interlineation is allowed on a document unless the interlineations are noted by the clerk or the judge by marginal initials at the time of the filing.
- (E) Print on One Side Only. All pages of each document (including exhibits) must be printed on only one side of the paper. Two sided exhibits must be copied and filled with text print on one side of each page. Any document larger or smaller than an 8.5 X 11 inch size must be reduced or enlarge to be 8.5 X 11 inch.
- (F) Spacing. Except as provided herein, the typing or printing on documents must be double-spaced, including citations. Footnotes may be single-spaced but the font must not be less than 12 point. Real property descriptions may be single-spaced. Quotations from cited cases or other authorities must be clearly indented not less than 5 spaces or more than 20 spaces and may be single-spaced if the quotation is 50 or more words.
- (G) Page Numbering at Bottom of Pages. All documents must be numbered consecutively at the bottom of each page, including any attached exhibits. A reference to an exhibit in a document must include the consecutive page numbers of the exhibit.
- (H) <u>Identifying and Separating Exhibits and Other Attached</u> <u>Documents</u>.
  - Identification.
    - I. <u>Declarations</u>. It should be clear from the label or tab who is the declarant.
    - II. <u>Exhibits</u>. Exhibits must be placed in sequential order. Whenever feasible, exhibits of plaintiffs or movants must be marked with numbers, and exhibits of defendants or respondent must be marked with letters.

- (ii) <u>Separation</u>.
  - I. <u>Original Document to be Filed</u>.
    - Documents Electronically Filed. The (aa) version of each declaration, exhibit or attachment filed other that is electronically via CM/ECF must be separated by a separator sheet that contains label identifying а declaration, exhibit or other attachment.
    - (bb) Documents Not Electronically Filed. Each declaration, exhibit, or other attachment to an original of a document must be separated by a separator sheet printed on white, letter size (8½ x 11 inches), unglazed, opaque, paper of medium weight. Unless the physical nature of the exhibit makes it impracticable, an exhibit, declaration or other attachment must be securely bound with a binder clip or clamp to the document to which it relates.
  - II. <u>Judge's Copy</u>. Each declaration, exhibit or other attachment to a Judge's copy must be tabbed and bound to the main document.
- (3) Originals, Copies, Telecopies, and E-mails.
  - (A) <u>Documents Electronically Filed</u>. The original of any document that is filed electronically via CM/ECF, including the original signature of the attorney, party, or declarant, must be maintained by the filing party for 5 years after the conclusion of the case, including any applicable appeal period, subject to being produced upon reasonable notice.
  - (B) <u>Documents Filed at Intake Window</u>. The original of a paper filed at the clerk's office intake window must be labeled as the original and, except for exhibits, must consist entirely of the original pages, except that a telecopy or email of all or part of a document (or copy of such telecopy or email) may be filed and served instead of the original of a document, provided that the telecopy or email meets the legibility requirement set forth in subsection (b)(1) of this rule.

- (4) <u>Assembly of Documents Not Electronically Filed</u>. Original documents and a Judge's copy must be assembled in compliance with the following guidelines, to allow for scanning by court staff:
  - (A) Multi-Paged Originals. When a document is filed at the intake window, original multi-page documents must not be hole punched or bound by staples, prong fasteners or standard metal or plastic paper clips that puncture the paper. Original multi-page documents must be bound at the top left corner with binder clips or clamps. A paper presented for filing must be flat and unfolded to facilitate scanning.
  - (B) <u>Conformed Copies</u>. As a general rule, the clerk's office will conform and return one copy of a document to the filing party. The copies must not be attached to the original documents.
  - (C) <u>Judge's Copy</u>. A Judge's copy of multi-page documents must be fastened with a single staple in the upper left-hand corner or otherwise bound.
  - (D) <u>Binding</u>. Documents must not be "blue-backed" or otherwise bound. A transcript must be unbound and fastened with a binder clip prior to filing.

	((	C)	Ca	aption	and	<b>Format</b>	of	Title	Pag	e.
--	----	----	----	--------	-----	---------------	----	-------	-----	----

(1) <u>Adversary Proceedings</u>. A complaint, transcript or other document filed in an adversary proceeding must bear a "double caption" in substantially the following format:

In re ABC,	Case No.
Debtor.	) Chapter
XYZ Co., Plaintiff,	) Adv. No
VS.	) COMPLAINT TO DETERMINE ) NONDISCHARGEABILITY OF DEBT
ABC, Defendant,	) ) (Hearing date to be set by summons)

(2) Small Business Cases. A document filed in a case that has been designated a small business case under FRBP 1020 must bear a legend stating that the case is subject to FRBP 1020. The legend must appear to the right of the caption immediately below the case number in substantially the following format:

In re ABC,	)	Case No.
5.17	)	Chapter
Debtor.	) ) )	SMALL BUSINESS CASE UNDER FRBP 1020
	)	

- (3) The First Page of a Document to be Filed or Lodged Must Include:
  - (A) Attorney. The name, state bar identification number, law firm name, address, telephone number, fax number, and email address, if any, of the attorney presenting the document for filing must be displayed commencing with line 1 at the left margin. If the party is not represented by counsel, the name, address, telephone number, fax

number, and e-mail address, if any, of the party presenting the document for filing must be displayed commencing with line 1 at the left margin. The actual street address must be disclosed in addition to any post office box address. Immediately beneath, the party on whose behalf the document is presented must be identified. This information must be single-spaced.

- (B) <u>Clerk's Space</u>. The space between lines 1 and 7 to the right of the center of the page must be left blank for use by the clerk.
- (C) <u>Title of Court</u>. The title of the court, including the division, must be centered on or below line 8.
- (D) Names of Parties. The names of the parties must be placed below the title of the court and to the left of center and single-spaced. If the parties are too numerous, the names may be continued on the second or successive pages in the same space. In an adversary proceeding, for all documents filed after the complaint or other document that names a new party, only the names of the first-named party on each side need appear; and, if lengthy, those names may be abbreviated.
- (E) Bankruptcy Case Number. The bankruptcy case number must be placed to the right of the center of the page immediately opposite the names of the parties on the first page. Case numbers must be consistent with the following example: 1:05-bk-12345-MT, with the first number being the location of the division in which the case was filed (e.g., San Fernando Valley: 1, Los Angeles: 2, Riverside: 6, Santa Ana: 8, Santa Barbara: 9), the two numbers after the colon representing the last two digits of the year in which the case was filed, a two-character case type (bk for bankruptcy case, ap for adversary case) and the third set of numbers following the first dash representing the 5-digit case number followed by the initials of the bankruptcy judge assigned to the case.
- (F) <u>Chapter Number</u>. The chapter number of the case must appear immediately below the case number.
- (G) <u>Adversary Number</u>. The adversary number, if any, must appear immediately below the case number and chapter number (e.g., 2:05-ap-02345-AA).
- (H) <u>Title</u>. On the first page immediately below the adversary or chapter number or the caption, there must be a concise title of the document (e.g., Notice of Motion for Summary Judgment, Complaint To Determine Dischargeability of

Debt). When a document contains multiple pleadings (for example, an answer to a complaint and a counterclaim or cross claim), all pleadings contained in the document must be listed in the caption. Where possible, the proponent's name should be included in the title of the document (e.g., Creditor ABC's Motion to Dismiss).

- (I) <u>Hearing</u>. The time, date, and place of the hearing on the matter to which the document is addressed must appear immediately below the title or, if appropriate, a statement that no hearing is required or that a hearing will be scheduled by the court. All information required in subsections (c)(5) through (9) of this rule must always appear on the first page of the document.
- (d) Commencing an Adversary Proceeding. On September 23, 2013, the court implemented an automated process for issuing a completed Summons (or Alias Summons) and Notice of Status Conference (Summons) in an adversary proceeding. Therefore, notwithstanding LBR 7004-1(a), under this new automated process, plaintiffs do not need to lodge a proposed form of Summons in order to have a Summons or an Alias Summons issued in an adversary proceeding. The court will prepare the required Summons or Alias Summons. Plaintiffs who are registered CM/ECF users will receive an issued Summons or Alias Summons electronically (by Notice of Electronic Filing NEF). Plaintiffs who are not registered CM/ECF users will receive a hard copy of the issued Summons or Alias Summons by U.S. Mail. LBR 7004-1(a) will be revised in the future to accommodate these changes.
- (e) Summons for Involuntary Petitions, Cross-Claims, Counter-Claims and Third-party Claims. The plaintiff is responsible for preparing the summons to be signed and issued by the clerk.

### 2.6 **Proof of Claim**

Parties may file a *Proof of Claim* (Official Form 410) either online, in person, or by mail. There is no fee for filing a *Proof of Claim*.

- (a) <u>Electronic Proof of Claim (ePOC)</u>. Creditors can use the court's Electronic Proof of Claim (ePOC) system to complete and file a Proof of Claim. Visit the court's website at <a href="www.cacb.uscourts.gov/epoc-electronic-proof-claim">www.cacb.uscourts.gov/epoc-electronic-proof-claim</a> to access or learn more about ePOC.
- **(b)** <u>CM/ECF</u>. Attorneys registered to use CM/ECF may electronically file *Proofs of Claims* through CM/ECF.

- (c) Proof of Claim Delivered by Mail or in Person to Division Where Case Is Pendag:
  - (1) Obtain a free *Proof of Claim* form (and *Instructions for Proof of Claim*) from either the court's website at <a href="www.cacb.uscourts.gov">www.cacb.uscourts.gov</a> or any bankruptcy court. You may mail your request for a blank printed *Proof of Claim* form to the division where the bankruptcy case is pending (see *Quick Guide to the Court*, section 1.1, or *Appendix A* for division addresses):
  - (2) File the completed *Proof of Claim* form by either mailing or delivering it to the division where the case is pending (see *Quick Guide to the Court*, section 1.1, or *Appendix A* for division addresses). To receive a "filed" stamped copy of a *Proof of Claim* that is delivered or mailed to the Court, provide a copy of the claim at the time of filing (along with a self-addressed, stamped envelope if the *Proof of Claim* is mailed to the Court).
- Additional Forms that may be filed with a *Proof of Claim Form* Involving Mortgage Payments. Three forms related to proofs of claims involving a mortgage may be attached to the *Proof of Claim*. The forms and instructions for these forms are available on the court's website at <a href="https://www.cacb.uscourts.gov/forms/other\_forms">https://www.cacb.uscourts.gov/forms/other\_forms</a>:
  - (1) <u>Mortgage Proof of Claim Attachment form (Official Form 410A)</u>. If you file a claim secured by a security interest in the debtor's principal residence, you **must** use this form as an attachment to your *Proof of Claim* form.
  - (2) Notice of Mortgage Payment Change form (Official Form 410S-1). If you file a claim secured by a security interest in the debtor's principal residence provided for under the debtor's plan pursuant to § 1322(b)(5), you **must** use this form to give notice of any changes in the installment payment amount. File this form as a supplement to your *Proof of Claim* form **at least 21 days before** the new payment amount is due (see FRBP 3002.1).
  - (3) Notice of Postpetition Mortgage Fees, Expenses, and Charges form (Official Form 410S-2). If you hold a claim secured by a security interest in the debtor's principal residence, you **must** use this form to give notice of any postpetition fees, expenses, and charges that you assert are recoverable against the debtor or against the debtor's principal residence. File this form as a supplement to your *Proof of Claim* form (see FRBP 3002.1).

#### 2.7 Multiple Objections to Claims Calendar

- (a) General Procedure for Filing More than 20 Objections to Claims.
  - (1) Pursuant to LBR 3007-1(a)(5), if more than 20 objections to claims are noticed for hearing on a single calendar, the objector must submit a Multiple Objections to Claim Calendar.
  - (2) A Portable Document Format (.pdf) version of the calendar listing (see Exhibit 4 for a list of the requirements) including a cover page (see Exhibit 5) must be electronically filed via the CM/ECF system. The calendar listing (see Exhibit 6) should be organized by type of objection and should specify the following information for each claim in order of claim number or alphabetical order:
    - (A) The claims docket number;
    - (B) The claimant's name;
    - (C) The amount of the claim;
    - (D) The basis for the objection; and
    - (E) The portion of the claim subject to the objection (*if different from the total amount of the claim*).
- (b) <u>Exception to General Procedure</u>. Many judges have their own procedure. Please consult the judge's section of the court's website at <www.cacb.uscourts.gov> -> Judges for specific requirements (if any) and/or call the courtroom deputy for the particular judge. Telephone contacts are located in *Appendix A* of this Court Manual.

#### EXHIBIT 2

## **Calendar Format**

The calendar must be submitted in the following format:

- 1. Typed on a 8-1/2" x 11" page using uppercase and lowercase letter quality characters using Courier 10-point font.
- 2. The document must contain a header on the first page only as follows:

				(if applicable)
				Portion of Claim
<u>Claim</u>			Basis for	Subject to
Number	Claimant Name	Claim Amount	Objection	Objection*

- 3. The claimant information must be typed with no more than 10 claims blocks per page. In cases where the claimant name is longer than the allowed 20 characters, the name should be continued on the next line.
- 4. Each line of the text must contain no more than 75 characters maximum and should not extend within one-half inch of any edge of the page.
- 5. Each block must consist of no more than 4 lines with at least 1 blank line between each.
- 6. The document must contain the original amount of the claim and, if different from the total amount of the claim, the portion of the claim subject to the objection.
- 7. The document must have a cover page containing the Case Name, Case Number, Title of Pleading, Hearing Date, Hearing Time, and Judge. Please see examples in *Exhibits 5* and *6*.

<sup>\*</sup>If different from the total amount of the claim.

## EXHIBIT 3

## **Sample Cover Page for Multiple Objections to Claim**

Advent Development Corp. LA 98-10000-BB

Hrg RE: Trustee's Motion to Disallow Claim of Andrews Adjustment

Service for Insufficient Documentation

Hearing Date: September 30, 2002

Hearing Time: 2:00 PM

Judge: Hon. Sheri Bluebond

## EXHIBIT 4

# **Sample Calendar Listing For Multiple Objections to Claims**

Claim Number	Claimant Name	Claim Amount	Basis of Objection	(If applicable) Portion of Claim Subject to Objection
<u>PRIORITY</u>				
101	Dept. of Treasury- IRS	\$62,000.00	Duplicate Claim	
124	Jones & Smith, a Legal Corp.	\$45,987.00	Late Claim	
149	State of Calif Franchise Tax Board	\$3,200.00	Duplicate Claim	
SECURED				
102	Security Western National Bank, Inc.	\$8,885.00	Duplicate Claim	
129	Reliable Credit Services	\$6,895.00	Disputed Amt.	5,000.00
UNSECURED				
135	America Online	\$389.00	Late Claim	
170	Pacific Bell	\$1,034.00	Duplicate Claim	
178	Gordon Industries	\$5,900.00	Disputed Amt.	\$1,200.00
181	American Express Financial Serv.	\$14,000.00	Duplicate Claim	
202	Sears	\$6,123.00	Late Claim	
284	FMAC	\$548,000.00	Disputed Amt.	\$8,000.00

#### 2.8 Miscellaneous

- (a) Privacy Policy [LBR 1002-1(e)]. The Judicial Conference of the United States approved amendments to the FRBP, which implement the judiciary's privacy policy, effective December 1, 2003. It is the responsibility of the filing party, not the Clerk's Office, to ensure compliance with this policy.
  - (1) Filers should redact "personal identifiers" from documents filed with the court, including attachments. "Personal identifiers" are considered to be the following:
    - (A) Social Security Numbers. If an individual's Social Security number (SSN), or Individual Tax Payer Identification Numbers (ITIN) must be included in the document, only the last four digits of that number should be used. However, the debtor is required to submit a Statement About Your Social Security Number(s) containing their full nine-digit SSN or ITIN at the time his/her petition is filed. This form is not part of the public case file. On all other forms and documents, only the last four digits of the SSN or ITIN should be used;
    - (B) <u>Financial Account Numbers</u>. If financial account numbers are relevant, only the last four digits of these numbers should be used:
    - (C) <u>Dates of Birth</u>. If an individual's date of birth must be included in the document, only the year should be used; and
    - (D) <u>Names of Minor Children</u>. If the name of a minor child must be mentioned, only the initials of that child should be used.
  - (2) The privacy policy applies to <u>all</u> documents filed with the court, whether submitted by electronic means or submitted non-electronically. The policy is not retroactive.
  - (3) A full copy of the policy can be found on the Judiciary Privacy Policy Page at <a href="mailto:www.privacy.uscourts.gov">www.privacy.uscourts.gov</a> under "Judiciary Privacy Policy."

- (b) <u>Filing Documents Under Seal [LBR 5003-2(c)]</u>. No documents may be presented to the court for filing under seal unless and until the court has granted a motion authorizing the filing of such documents under seal. All motions for authority to file documents under seal must be filed electronically, if the filer is an attorney.
  - (1) The motion should include as exhibits, or in a separate appendix also filed electronically, the documents that the movant seeks to file under seal with the confidential portions redacted; provided, however, that, if the documents are voluminous, the motion may be accompanied by a declaration under penalty of perjury to this effect and a schedule of the documents that movant seeks to file under seal.
  - (2) The motion must describe the nature of the information that the party asserts is confidential (without disclosing the confidential information itself) and explain why the information should not be publicly disclosed.
  - (3) If and when the court grants the motion for authority to file documents under seal, unredacted versions of the documents, together with an entered copy of the order authorizing the sealed filing, should be presented for filing under seal in the manner directed by the court in its order authorizing the filing under seal. Additional information regarding the process of filing a document under seal is available by calling Case Initiation, as listed in Court Manual Appendix A, at the division where the case is pending.
- (c) Reopening a Bankruptcy Case [LBR 5010-1]. The following table outlines the court's policy for reopening a bankruptcy case. This table may be used to determine if a case must be reopened and whether or not a fee is required. If it is required that a case be reopened, a motion and order must be submitted to the court. The order reopening the case must be entered before the subsequent documents can be filed.

Adversary Proceedings Filed in a Closed Case		Reopen Main Case	Collect Fee to Reopen Main Case?
1.	§ 523 adversary proceeding	No	No [FRBP 4007(b)]
2.	§ 727(d) adversary proceeding	Yes	No [28 U.S.C. § 1930]
3.	File an adversary proceeding or motion to remedy an alleged violation of the discharge	No	No [28 U.S.C. § 1930]
4.	Other adversary proceedings	Yes	Yes (unless related to discharge)

Motions/Other Documents Filed in a Closed Case		Reopen Main Case	Collect Fee to Reopen Main Case?
1.	File a § 522(f) Motion to Avoid Lien	Yes	Yes
2.	File a § 362(d) Motion to Annul Stay	Yes	Yes
3.	Motion to Reopen Case to seek additional assets or to reappoint a trustee to investigate or administer previously unadministered assets	Yes	Fee deferred pending discovery of assets
4.	Modify a plan in chapter 11 or chapter 13 case	Yes	Yes
5.	Motion for release of unclaimed funds	No	No
6.	§ 110 motions	Yes	*
7.	Amend Schedule to add or delete assets	Yes	Yes
8.	Amend Schedule to add or delete creditors	Yes	Yes
9.	Amend Schedules to amend claims of exemption	Yes	Yes
10.	Reaffirmation Agreements	Yes	Yes
11.	Motions to vacate dismissals or other orders and motions for reconsideration of judicial rulings	No	No
12.	Any effort to enforce a judgment in an adversary proceeding (e.g., Writs of Execution, Judgment Debtor Examinations, etc.)	No	No
13.	Amendments to Petition (name, Social Security number, etc.)	Yes	Yes
14.	Other pleadings filed in a case	Yes	Yes
15.	Motion to Reopen a case and for extension to file debtor's certification of completion of postpetition instructional course	Yes	Yes
16.	Motion (for Protective Order to Restrict Access Pers.ID (LBR Form F9037-1.1) (Fee)(motion)	No	No

<sup>\*</sup>No fee payable if filed by the U. S. Trustee (*Fee Compendium Section L*). If filed by others, fee can be waived without referring to the judge if a General Order is issued.

#### (d) Mega Case Procedures Checklist [LBR 5075-1].

(1) The Mega Case Procedures Checklist was developed by the Clerk's Office to streamline the approval process for administrative orders in large bankruptcy cases. LBR 5075-1 requires that all motions for administrative orders approving employment of persons or entities to perform certain duties of the Clerk's Office include the Mega Case

Procedures Checklist form (along with completed LBR form F 5075-1.1, Declaration to be Filed with Motion Establishing Administrative Procedures RE 28 U.S.C. § 156(c)). These duties include:

- (A) Processing proofs of claim and maintaining the claims register;
- (B) Serving notices;
- (C) Scanning documents; and
- (D) Providing photocopies of documents filed in the case.
- (2) A judge's copy of the motion, including the declaration and *Mega Case Procedures Checklist*, is to be provided to the Clerk's Office at the time the motion is filed. Movant's counsel must consult with the Clerk's Office in order to complete the checklist to the satisfaction of the Clerk's Office. The most recent version of the *Mega Case Procedures Checklist* is available on the court's web site, <www.cacb.uscourts.gov> -> Forms -> Other Forms. (Also see section 6, Forms.)
- (e) <u>Bill of Costs [LBR 7054-1]</u>. A bill of costs filed electronically or nonelectronically must comply with LBR 7054-1. The prevailing party who is awarded costs must file and serve a bill of costs not later than 14 days after entry of judgment. Each item claimed must be set forth separately in the bill of costs.
- (f) <u>Items Taxable as Costs</u>. Pursuant to LBR 7054-1, the following items are taxable as costs:
  - (1) <u>Filing Fees</u>. The clerk's filing fees;
  - (2) Fees for Service of Process. Fees for service of process (whether served by the United States Marshal or in any other manner authorized by FRBP 7004);
  - (3) <u>United States Marshal's Fees</u>. Fees of the United States Marshal collected and taxed as costs pursuant to 28 U.S.C. § 1921;
  - (4) <u>Clerk's Fees</u>. Fees for certification of documents necessary for preparation for a hearing or trial; and
  - (5) <u>Transcripts and Digital Recordings</u>. The cost of the original and one copy of all or any part of a trial transcript, daily transcript, or a transcript of matters occurring before or after trial, if requested by

the court or prepared pursuant to stipulation. The cost of a digital recording, if requested by the court or obtained pursuant to stipulation.

- (6) <u>Depositions</u>. Costs incurred in connection with taking depositions, including:
  - (A) The cost of the original and one copy of each deposition taken for any purpose in connection with the case;
  - (B) The reasonable fees of the deposition reporter, the notary, and any other person required to report, record, or transcribe the deposition;
  - (C) Reasonable witness fees paid to a deponent, including fees actually paid to an expert witness deponent pursuant to F.R.Civ.P. 26(b)(4)(c);
  - (D) Reasonable fees paid to an interpreter when necessary to the taking of the deposition; and
  - (E) The cost of reproducing exhibits used at the deposition and made a part of the deposition transcript.
- (7) <u>Witness Fees</u>. Fees paid to witnesses, including:
  - (A) Per diem, mileage, subsistence, and attendance fees as provided in 28 U.S.C. § 1821 paid to witnesses subpoenaed or actually attending the proceeding;
  - (B) Witness fees for a party if required to attend by opposing party; and
  - (C) Witness fees for officers and employees of a corporation if they are not parties in their individual capacities.
- (8) <u>Interpreter's and Translator's Fees</u>. Fees paid to interpreters and translators, including:
  - (A) The salaries, fees, expenses and costs of an interpreter as provided by 28 U.S.C. §§ 1827 and 1828; and
  - (B) Fees for translation of documents received in evidence, used as part of the proceeding, or when otherwise reasonably necessary to the preparation of the case.
- (9) <u>Docket Fees</u>. Docket fees as provided by 28 U.S.C. § 1923.

- (10) <u>Certification, Exemplification, and Reproduction of Documents</u>. Document preparation costs, including:
  - (A) The cost of copies of an exhibit attached to a document necessarily filed and served;
  - (B) The cost of copies of a document admitted into evidence when the original is not available, or the copy is substituted for the original at the request of an opposing party;
  - (C) Fees for an official certification of proof respecting the nonexistence of a document or record;
  - (D) Patent Office charges for the patent file wrappers and prior art patents necessary to the prosecution or defense of a proceeding involving a patent;
  - (E) Notary fees incurred in notarizing a document when the cost of the document is taxable; and
  - (F) Fees for necessary certification or exemplification of any document.
- (11) Premium on Undertakings and Bonds. Premiums paid on undertakings, bonds, security stipulations, or substitutes therefor where required by law or court order, or where necessary to enable a party to secure a right granted in the proceeding.
- (12) Other Costs. Upon order of the court, additional items, including the following, may be taxed as costs:
  - (A) Summaries, computations, polls, surveys, statistical comparisons, maps, charts, diagrams, and other visual aids reasonably necessary to assist the court or jury in understanding the issues at the trial;
  - (B) Photographs, if admitted in evidence or attached to documents necessarily filed and served upon the opposing party; and
  - (C) The cost of models if ordered by the court in advance of or during trial.
- (13) Removed Cases. Costs incurred in state court prior to removal that are recoverable under state statutes are recoverable by the prevailing party in this court.

#### (14) Costs on Appeal.

- (A) The taxation of costs on a bankruptcy appeal to the bankruptcy appellate panel are governed by FRBP 8014 and Bankruptcy Appellate Panel Rule 8014-1.
- (B) The taxation of costs on a bankruptcy appeal to the district court are governed by FRBP 8014 and Local Civil Rules 54-5 and 54-6 of the district court.

## 2.9 Guidelines for Allowance of Attorneys' Fees in Chapter 13 Cases

These guidelines govern the allowance of attorneys' fees and costs in chapter 13 cases in this district.

- (a) Fees for Services Described in Bold Face Type in Rights and Responsibilities Agreement Between Chapter 13 Debtors and Their Attorneys ("RARA"). An attorney may receive an order approving fees up to a maximum amount of \$6,000 in a case where the debtor is engaged in a business; or \$5,000 in all other cases without filing a detailed fee application if:
  - (1) The attorney has filed with the court and served on the chapter 13 trustee the statement required pursuant to Rule 2016 of the Federal Rules of Bankruptcy Procedure and a fully executed copy of the RARA, copies of which are available in the clerk's office and in the chapter 13 trustees' offices; and
  - (2) No objection to the requested fees has been raised.
- (b) Fees for Additional Services Without Filing a Detailed Fee Application. An attorney may also receive an order approving fees for the following identified additional services in an amount not to exceed the maximum amount identified for each service without filing a detailed application:

LEGAL SERVICE	NO LOOK FEE MAXIMUM
MOTION TO EXTEND/IMPOSE STAY (NO OPPOSITION)	\$750.00
APPLICATION FOR ORDER SHORTENING TIME (NO OPPOSITION)	\$350.00
MOTION TO AVOID LIEN (506(a)) (NO OPPOSITION)	\$1,250.00
MOTION TO AVOID LIEN (506(a)); STIPULATION AND ORDER TO AVOID LIEN (506(a)) (NO OPPOSITION)	\$1,500.00
MOTION TO AVOID LIEN (522(f)) (NO OPPOSITION)	\$750.00
MOTION TO DISALLOW CLAIM (NO OPPOSITION)	\$950.00
OPPOSITION TO TRUSTEE'S MOTION TO DISMISS/CONVERT CASE	\$350.00
MOTION TO MODIFY PLAN (NO OPPOSITION)	\$750.00
MOTION TO REFINANCE/SELL REAL PROPERTY (NO OPPOSITION)	\$750.00
MOTION TO INCUR DEBT (NO OPPOSITION)	\$750.00
APPLICATION FOR ORDER CONFIRMING THAT LOAN MODIFICATION DISCUSSION WILL NOT VIOLATE STAY	\$300.00
COMPLAINT TO AVOID LIEN	\$2,000.00
LOAN MODIFICATION MANAGEMENT FEES AND COSTS	<u>\$2,500.00</u>

(1) Attorneys must file an application to receive the no look fees but are not required to provide detailed billing statements with the application.

- (2) The foregoing fees do not include court appearances but do include normal costs incurred in connection with the legal service. If the attorney seeks reimbursement of extraordinary costs, an application detailing the costs will be required.
- (3) Some judges may not allow "no look fees" for every service provided in the foregoing schedule. Attorneys should check the judge's page on the court's website for instances where the judge will not approve the no look fee.
- (c) Fees to Be Paid Other Than Pursuant to These Guidelines. If an attorney seeks additional fees or elects to be paid other than pursuant to these Guidelines, the attorney shall file and serve an application for fees in accordance with 11 U.S.C. §§ 330 and 331, Rules 2016 and 2002 of the Federal Rules of Bankruptcy Procedure and Local Bankruptcy Rules 2016-1 and 3015-1, as well as the "Guide To Applications For Professional Compensation" issued by the United States Trustee for the Central District of California.
- (d) In any event, on its own motion or the motion of any party in interest, the court may order a hearing to review any attorney's fee agreement or payment, in accordance with 11 U.S.C. § 329 and Rule 2017 of the Federal Rules of Bankruptcy Procedure.

This Page Intentionally Left I	Blank
Section 2 - Filing F	Requirements and Procedure
0 0	

3 CM/ECF Procedures (Case **Management/Electronic Case Filing)**  This Page Intentionally Left Blank

## 3.1 <u>CM/ECF Overview</u> [LBR 5005-4]

- (a) What is CM/ECF? Case Management/Electronic Case Filing (CM/ECF) is a case management system that allows attorneys to electronically file petitions and other documents via the internet. (This system is used by attorneys and is separate from Electronic Self Representation (eSR), which is a free document preparation system for self-represented debtors. See Section 1.13 for more information regarding eSR). Case information, dockets and documents filed in CM/ECF may be accessed through the internet with a PACER account.
- (b) <u>Mandatory Electronic Filing</u>. Usage of the court's CM/ECF system is mandatory as of April 1, 2007, for all documents, except for those documents listed in section 3.11 of this Court Manual. The mandatory electronic filing policy provisions are set forth in LBR 5005-4.
- (c) Who May Electronically File? Refer to Eligibility, section 3.2(b) of this Court Manual.

#### (d) Advantages of Using CM/ECF.

- (1) CM/ECF is available 24 hours a day, 7 days a week to registered users and can be accessed from virtually any computer with an Internet connection.
- (2) CM/ECF saves time and money as registered users no longer need to travel to the court or send a courier to file the types of documents accepted electronically.
- (3) The submission process is fast, and the electronic forms are easy to complete.
- (4) The Clerk's Office has taken substantial measures to secure all activity on the CM/ECF site.
- (5) Electronically filed documents are immediately entered on the court's docket, and an image of the filed document is simultaneously available for viewing in CM/ECF Pacer.
- (6) CM/ECF allows authorized filers to directly pay filing fees through CM/ECF using the U.S. Treasury Internet credit card service. Upon successful submission of a docket entry, the filer is immediately offered the option to pay the filing fee via the Internet. Upon the successful processing of the credit card payment, the filer receives an internet credit card payment receipt. The receipt for payment is automatically entered onto the case docket.

(7) The CM/ECF Help Desk is available during business hours (Monday through Friday, 9:00 a.m. to 4:00 p.m., excluding federal holidays) for customer assistance at (213) 894-2365. Or, you may send an email to ECF\_Support@cacb.uscourts.gov.

## (e) <u>Hardware/Software Equipment.</u>

Item	Requirement
Computer	Running a standard platform such as Windows or Mac OS X.
Printer	Any printer compatible with your computer to create electronic images of documents that are not in your word processing system. Preferred printer settings: 200 X 200 DPI (dots per inch); black and while scale, no picture setting.
Scanner	Any scanner compatible with your computer.
Browser	Web browser. Mozilla Firefox 2 or 1.5, or Microsoft Internet Explorer 6.0, 7.0 or 8.0 are recommended. Some users have had positive experiences with other Web browsers, but those listed here have been tested and certified for compatibility with CM/ECF. Mozilla Firefox can be downloaded at no cost.
Exchange Software	Software to convert documents from a word processor format to portable document format (PDF). The current version of Adobe Acrobat Professional is recommended; however, lower versions adequately meet the CM/ECF filing requirements.  Adobe Acrobat Reader, which is available for free, is needed for viewing PDF documents.  Microsoft Word is required for the preparation of orders that are
	submitted via Lodge Order Upload (LOU).
E-mail Account	An e-mail account that is configured to send and receive attachments. You should be aware of any mailbox size limitations imposed by the e-mail provider.

#### (f) Registering for CM/ECF.

- (1) Attorneys must first be admitted to practice in the Central District of California. If you are an out-of-state attorney, you are required to have local sponsoring counsel pursuant to LBR 2090-1(b)(3).
  - (A) To register for CM/ECF, attorneys, trustees, and limited filers must complete an on-line application for training. Upon completion of court-sponsored training and requisite training assignments, registrants will be provided with a login and password for CM/ECF. The attorney's authorized staff may be allowed to use the assigned login and password.
  - (B) Attorneys cannot knowingly permit a password to be used by anyone who does not have authorized access to the program. Please see section 3.2(d) of this Court Manual for more information.
- (2) The online registration process takes less than 10 minutes to complete. To register, go to <www.cacb.uscourts.gov> -> CM/ECF.
  - (A) Training is required for all trustees, attorneys and limited filers unless they have been trained and issued a Login ID and Password in another bankruptcy court district.
- (g) Procedures and Frequently Asked Questions. For CM/ECF procedures, refer to Terms, Eligibility, Registration, Training, Passwords, section 3.2 of this Court Manual. The most frequently asked questions and online procedures may be found at the court's web site at <www.cacb.uscourts.gov> -> CM/ECF.
- (h) <u>CM/ECF Documents</u>. Most documents can be filed using the CM/ECF system. The exceptions to electronic filing are documents filed under seal; Writs of execution; Abstracts of judgments; Bonds; Interpleader with attached checks and Motion for Order Releasing Unclaimed Funds. These documents must be filed at the Intake window (Motion for Order Releasing Unclaimed Funds may also be mailed to the court's Financial Services Department). (See Exceptions to Mandatory Electronic Filing, section 3.11). Refer to Proposed Orders, section 3.9 of this Court Manual, for procedures regarding electronically lodged orders.

#### 3.2 Terms, Eligibility, Registration, Training, Passwords

#### (a) Terms.

- (1) "CM/ECF system" refers to the court's Case Management/Electronic Case Files System that receives documents filed in electronic format.
- (2) "CM/ECF User" refers to those who have a court-issued login and password to file documents electronically.
- (3) "Notice of Electronic Filing" refers to the notice automatically generated by the CM/ECF system each time a docket event is entered or a document is filed.

#### (b) Eligibility.

- (1) Full Participants. Attorneys admitted to practice in the Central District of California, currently in good standing, (including those admitted pro hac vice to the bar of the court and attorneys authorized to represent the United States without being admitted to the bar), United States trustees and their assistants, trustees in bankruptcy and their assistants, attorneys representing the United States of America, and others as the court deems appropriate, may register as full participant CM/ECF Users.
- (2) <u>Limited Participants</u>. The court may designate additional individuals or entities such as accountants, appraisers, realtors, mediators, and claims agents as eligible for registration as limited participant CM/ECF Users. Such CM/ECF Users may be limited to filing electronically certain types of documents, such as proofs of claim, or limited to filing documents in a particular case or proceeding. Limited participants include:
  - (A) <u>Limited Filing Attorney/Limited Creditor</u>. The Limited Filing Attorney/Limited Creditor has limited access status to perform the following transactions: Transfer/Assignment of Claim; Proof of Claim; Change of Address; Reaffirmation Agreement; Request for Courtesy Notification; Response; Personal Financial Management Course Certificate; and any other documents as permitted by the Court.
  - (B) <u>Limited Filer Other Professionals (e.g., accountant, appraiser, realtor, mediator)</u>. Limited Filer Other Professional will have limited access status to perform the following transactions: Applications for Compensation, Notice of Motion/Application; Declarations Errata' Mediation documents; and other documents as permitted by the Court.

#### (c) Registration for the CM/ECF System.

- (1) Registration. Each attorney desiring to file pleadings or documents through the court's CM/ECF system must complete an online Registration Form, complete the online training provided by the court, and prove competence on the CM/ECF system. Attorneys who have attended training for the CM/ECF system and are registered in another Bankruptcy Court may be allowed to register with this court without further training. Limited use passwords may be issued to CM/ECF Users with formal training, when required. Persons wishing to register as limited users must follow the same registration procedures. Registration information is available on the court's web site at <www.cacb.uscourts.gov> -> CM/ECF.
- (2) <u>Certification of Requirements</u>. Upon certification of the requirements stated in Paragraph (c)(1) above, the Clerk will provide the registering CM/ECF User with a login and password for the CM/ECF system.
- (3) Registration as Consent to Receive Notice and Service Electronically. Registration by an CM/ECF User shall constitute: (1) consent in writing to receive notice electronically and waiver of the right to receive notice by any other means; and (2) consent in writing to electronic service, except in regard to service of a summons and complaint under FRBP 7004, and waiver of any right to service by any other means. The consent and waiver includes, without limitation, notice of the entry of an order or judgment under FRBP 9022. The consent and waiver is effective upon activation of the participating CM/ECF User's login and password in the CM/ECF system live database.
- (4) Attorneys CM/ECF Registration Information. The contact information provided by the attorney on the registration form (mailing address, email address, phone number and fax number) shall constitute the official address of record in all cases where he or she is attorney of record until such time as the attorney's registration information is updated or corrected. Additionally, only one-mailing address per attorney can be stored in the CM/ECF system at a time. Therefore, attorneys who have multiple addresses must provide a preferred address to be used by the debtor and court in all of his or her cases.
- (5) Notification of Change in CM/ECF Registration Information. Registered CM/ECF Users are able to update their email and mailing addresses, phone number or fax number by logging into CM/ECF > Utilities > Maintain Your Account. The updates will become effective immediately.

To update a CM/ECF user's mailing address for previously filed cases, the CM/ECF user must file a Notice of Attorney Change of Address or Law Firm in each case pursuant to LBR 2091-1(f). The CM/ECF user can use the multiple- case filing feature in CM/ECF to file the Change of Address and include a list of the affected cases as a PDF attachment. The Change of Address form is available on the court's website at <www.cacb.uscourts.gov> -> Forms -> Other Forms.

#### (d) Login and Password.

- (1) <u>Use of Login and Password</u>. It shall be the duty of the registered CM/ECF User to retain control of, and to protect and secure the confidentiality of, his or her login and password, and to prevent their disclosure to any person not authorized to use them. No registered CM/ECF User shall knowingly permit or cause to permit his or her login and password to be utilized by anyone. A registered ECF User shall immediately notify the CM/ECF Help Desk upon learning that the security of his or her login and password has been compromised in an e-mail addressed to <ECF\_support@cacb.uscourts.gov>. CM/ECF user logins are not transferable.
- Filing Agents. Registered attorneys, trustees and U.S. Trustees who have an individual empowered (such as a paralegal or legal assistant) to act on their behalf should consider the use of the Filing Agent feature. CM/ECF registered attorneys, trustees and U.S. Trustees may designate one or more employees as Filing Agents, and as such may create a separate login and password that will allow them to file documents and pay for filing fees on their behalf. The CM/ECF registered attorneys, trustees and U.S. Trustees maintain the same level of responsibility as with their login in ensuring that a Filing Agent's login is kept current at all times. The CM/ECF registered attorneys, trustees and U.S. Trustees must deactivate a Filing Agent's account who leaves the firm or is no longer authorized to file on their behalf.
- (3) Suspension or Cancellation by Court. The court may suspend or revoke an CM/ECF User's password and, therefore, his or her authority and ability to electronically file documents for: (1) failure to comply with any provision of the agreement contained in the CM/ECF User's Registration Form; (2) failure to adequately protect his or her password; (3) failure to comply with the provisions of the LBR or Court Manual; (4) failure to pay fees required for documents filed electronically; (5) other misuse of the CM/ECF system; or (6) a sanction ordered by the court after notice and opportunity for hearing.

#### 3.3 Effective Dates of Filing

- (a) Effectiveness of Electronically Filed Document. The electronic filing of a document, together with the transmission by the court of a Notice of Electronic Filing to the user filing the document, constitutes the filing of the document for all purposes of the FRBP and the court's Local Bankruptcy Rules and constitutes entry of the document on the docket by the Clerk under FRBP 5003. The official record of all documents is the electronic recording of the document as stored by the court.
- (b) <u>Time of Filing</u>. Filing of a document electronically does not alter the filing deadline for that document. Filing must be completed before midnight, Pacific Standard or Daylight Saving Time, whichever is then in effect, to be considered timely filed that day. The date and time of filing is stated on the Notice of Electronic Filing from the court. This time stamp is based on the time of the electronic receipt of the document by the court, and not by the time of transmission by the CM/ECF User.
- (c) Virtual Documents. Virtual documents are certain documents (including some orders) which are frequently used by trustees and the court, and the text of which does not vary from case to case. A virtual document consists entirely of the text contained in the docket entry and is not embodied in any other document or electronic recording. The docket entry for a virtual document shall be fully effective despite the absence of a document or electronic recording apart from the docket entry. Examples of virtual documents are a trustee's report of no distribution, a trustee's initial report in an asset case, and a final decree closing the case.

## 3.4 Signatures

#### (a) Registered CM/ECF User.

- (1) <u>Use of Login and Password</u>. The use of a registered CM/ECF User's login and password to file or lodge a document electronically constitutes the signature of the registered CM/ECF User on the document being electronically filed.
- (2) <u>Use of "/s/"</u>. The signature of the registered CM/ECF User on electronically filed documents shall be denoted by "/s/," followed by the registered CM/ECF User's name, on the signature lines where such signatures are required or applicable.

#### (b) <u>Debtor(s) or Party Other than CM/ECF User.</u>

(1) <u>Handwritten (Holographic) Signatures</u>. Except as set forth in paragraphs (a)(1) and (c), every signature by a debtor or party on a document to be filed or lodged must be handwritten in ink

(holographic). The handwritten signatures must be included in the electronic (.pdf) version of any document filed or lodged through CM/ECF by either:

- (A) Scanning the entire signed document; or
- (B) Scanning the executed signature page(s) and inserting the executed signature page(s) at the appropriate location(s) within the document.

Under no circumstances may a reproduction of the same holographic signature be used on multiple pages or in multiple documents. Scanned executed signature pages may not be filed as a stand-alone document. Each page that bears the signature of a person must actually have been signed by the person whose signature appears on the page.

- (2) <u>Signatures Received by Facsimile or .PDF</u>. Registered CM/ECF Users that receive signed documents by facsimile or .pdf to be filed or lodged through CM/ECF may include the facsimile or .pdf signature page in the electronic (.pdf) version of the document filed through CM/ECF using the guidelines in Section 3.2 (b)(1). The filer must promptly obtain the original signed document bearing the signer's original holographic signature and comply with the retention requirement in this procedure.
- (3) Retention Requirement. Whenever a holographic signature is required, the registered CM/ECF User must maintain the executed original of any filed document for a period of five years after the closing of the case or adversary proceeding in which the document is filed, and must make the executed original available for review upon request of the court or other parties.
- (c) <u>Employee of Registered CM/ECF User</u>. When filing a document through CM/ECF, an employee of a registered CM/ECF user may sign a proof of service or certificate of service by typing "/s/" followed by the employee's name on the signature line where such signature is required.

## 3.5 <u>Electronic Filing Protocols</u>

- (a) <u>General</u>. Except as provided by LBR 5005-4 and section 3.12 below, "Technical Failures," all documents filed in any case or proceeding must be filed electronically, signed or verified by electronic means in compliance with these CM/ECF procedures.
- (b) Enhancing Text in CM/ECF. CM/ECF filers must not use all upper case letters when enhancing text to complete a docket entry. The use of the

standard upper and lower case format when creating docket entries results in information being displayed in uniform and predictable ways, thus creating clarity and consistency.

- (c) <u>Tilde and other Accent Marks</u>. CM/ECF filers must not include a tilde (~) or other accent marks when entering party names in CM/ECF data fields as these special characters will truncate the name or word. For example, "Muñoz" becomes "Muoz" if entered in a CM/ECF data field. You may include the tilde or other accent mark in a pdf document that is filed through CM/ECF. For further information on style conventions for names, see the Style Guide at <www.cacb.uscourts.gov> -> CM/ECF -> Style Guide.
- (d) <u>Judge's Copy [LBR 5005-2]</u>. Local Bankruptcy Rule 5005-2(d) requires that a copy of many documents filed must be served on the judge who presides over the bankruptcy case or adversary proceeding. Please see *Appendix F* for detailed directions on the method, manner, timing and location of serving a Judge's copy.
- (e) <u>Document Size</u>. Document files shall not be larger than 50 megabytes (MB) in size. A CM/ECF User should check the size of the file prior to attempting to upload it in the CM/ECF system. Approximately 500 pages of text, converted from a standard word processing format to a PDF image, should not exceed 50 MB. However, a PDF file created through scanning a document or by inserting additional pages that have been scanned may result in a file exceeding 50 MB. In particular, scanning a document with graphics or dark areas will significantly affect file size. A file exceeding the 50 MB limit must be broken into smaller sections and uploaded as consecutively numbered attachments to the main document.
- (f) <u>Image Size</u>. Individual pages of documents shall not exceed 8.5 x 11 inches. A CM/ECF User should check the page size prior to attempting to upload the PDF in the CM/ECF system. PDF files with pages exceeding the 8.5 x 11 inch limit must be modified before uploading.
- **(g) Hyperlinks**. Documents filed using the CM/ECF system may include the following type of hyperlinks:
  - (1) Hyperlinks to other portions of the same document; and
  - (2) Hyperlinks to a location on the Internet that contains a source document for a citation or other reference materials.

NOTE: Hyperlinks to cited authority may not replace standard citation format. Complete citations must be included in the text of the filed document. Neither a hyperlink, nor any site to which it refers, shall be considered part of the record. Hyperlinks are simply convenient mechanisms for accessing material cited in a filed document. The

court accepts no responsibility for, and does not endorse, any product, organization, or content at any hyperlink site, or at any site to which that site may be linked. The court accepts no responsibility for the availability or functionality of any hyperlink.

- (h) <u>Emergency Motions</u>. CM/ECF Users seeking to set a motion for hearing on an emergency basis must comply with LBR 9075-1(a). The name and phone number of the contact for each judge is listed in Appendix H of this Court Manual.
- (i) <u>Title of Docket Entries</u>. The CM/ECF User must designate a title for the document using one of the main categories provided in the CM/ECF system (e.g., motion, application, etc.).
- (j) Correcting Documents Filed in Error.
  - (1) When a document has been filed electronically, the official record is the electronic recording of the document as stored by the court. Only the Clerk's Office can make changes to the docket entry.
  - (2) A document incorrectly filed in a case may be the result of posting the wrong PDF file to a docket entry, selecting the wrong document type from the menu, or entering the wrong case number. If an error is detected after an item is on the docket, **DO NOT ATTEMPT TO RE-FILE THE DOCUMENT**.
  - (3) After an error is discovered, contact the CM/ECF Help Desk at (213) 894-2365 as soon as possible. Be sure to have the case number and document number for which the correction is being requested. If appropriate, the court will make an entry indicating that the document was filed in error. You will be advised if you need to refile the document. The CM/ECF system will not permit you to make changes to a document or docket entry once the transaction has been accepted.
  - (4) If an error regarding a fee occurs, do not pay the fee until after speaking with someone at the CM/ECF Help Desk.
- (k) Flattening and Shrinking the Document Image. All PDF files must be "flattened" prior to uploading in the court's CM/ECF system. Documents that have not been flattened prior to submission can result in poor image quality problems for all users who attempt to view the PDF via CM/ECF. Flattening files also reduces the file size of a fillable form by over 90 percent, conserving valuable resources for the court. CM/ECF users who fail to flatten files will be contacted and asked to resubmit these files. To "flatten" the electronic file (i.e., to make the field data indistinguishable from the rest of the text in the form), "print" the form to PDF (using the print dialogue box),

and file the resulting document. Detailed instructions for flattening and shrinking a PDF document titled, "Warning for Electronic Filers: Flattening PDF Files Required," are available on the court's website at <a href="https://www.cacb.uscourts.gov">www.cacb.uscourts.gov</a> -> CM/ECF.

- (I) Verification of Documents Image. A CM/ECF User shall verify, by checking the link in the Notice of Electronic Filing or by reviewing the docket immediately after the electronic filing, that the image of the filed document is a correct and complete copy of the document intended to be filed. A CM/ECF User shall immediately notify the CM/ECF Help Desk at (213) 894-2365 of the discovery of an incorrect or incomplete image of a document. A follow-up e-mail shall also be sent to <ECF\_support@cacb.uscourts.gov>.
- (m) Anti-Virus Software. Each CM/ECF User shall utilize updated anti-virus software at all locations from which Internet access is made. The filing party must check all electronic files submitted on disk or transmitted by e-mail to the Clerk's Office or a judge's chambers for viruses or worms.

#### 3.6 Privacy [LBR 1002-1]

- (a) Redaction of Personal Identifiers. In compliance with the policy of the Judicial Conference of the United States and the E-government Act of 2002, and in order to promote electronic access to case files while also protecting personal privacy and other legitimate interests, parties shall refrain from including, or shall partially redact where inclusion is necessary, the following personal data identifiers from all documents and pleadings filed with the court, including exhibits thereto, whether filed electronically or in paper format, unless otherwise ordered by the court or required by statute, the FRBP, or the Official Bankruptcy Forms.
  - (1) <u>Social Security Numbers</u>. If disclosure of a Social Security number is required, only the last four digits of that number should be used. (This does not apply to Official Form121, Statement About Your Social Security Number(s)).
  - (2) <u>Names of Minor Children</u>. If disclosure of the identity of any minor child is required, only the initials of that child should be used.
  - (3) <u>Dates of Birth</u>. If disclosure of an individual's date of birth is required by any statement or schedule, only the year should be used.
  - (4) <u>Financial Account Numbers</u>. If disclosure of any financial account number is required, only the last four digits of that number should be used.

NOTE:

The responsibility for redacting the personal identifiers listed above rests solely with counsel and the parties. The Clerk's Office will not review each document for compliance with this rule.

#### (b) Statement About Your Social Security Number(s) - Official Form 121.

- (1) When to Submit to the Court. Beginning January 1, 2009, attorneys who electronically file petitions using the court's CM/ECF system must electronically submit the Statement About Your Social Security Number(s) (Official Form121) to the court on the same day of the filing of the petition pursuant to Public Notice 08-024 (dated 12/11/08).
- (2) How to Submit to the Court. To ensure the privacy of the debtor's Social Security Number, the court requires that the Statement About Your Social Security Number(s) be printed, signed by the debtor(s), scanned as a separate PDF file, and docketed separately from the Voluntary Petition using the "private" event code Statement About Your Social Security Number(s) Form 121 (BK - Other). DO NOT file an amended Statement About Your Social Security Number(s) as "Amendment" since this event will cause the document and the Social Security Number to appear on the public docket. Use "private" event code Statement About Your Social Security Number(s) Form 121 (AMENDED STATEMENT) (BK - Other). More detailed instructions on how to submit the Statement of Social Security Number(s) or an Amended Statement of Social Security Number(s) are available on the court's website at <www.cacb.uscourts.gov> -> CM/ECF -> CM/ECF Procedures.
- (3) <u>Privacy of the Debtor(s) Social Security Number(s)</u>. Attorneys must use the proper event code to prevent the full social security number(s) from appearing on the public docket, which is a violation of FRBP 9037.

## 3.7 Payment of Filing Fees

(a) When Fees are Due. For filings that require a fee, the CM/ECF system will prompt the CM/ECF User to enter credit card information (card number and expiration date) and the payment amount following the transaction. The credit card receipt shall include a reference to the case and docket number. Funds will be automatically charged to the card holder's account by the United States Treasury Department. All applicable filing fees are due at the time of filing. If you choose to accumulate filing fees throughout the day, all fees must be paid by the end of the day in which the filings occurred.

- (b) Consequences of Not Paying Fees Timely. A registered CM/ECF User will be locked out of the CM/ECF system and prevented from filing additional documents if the filing fees are not paid by the end of the day. The registered CM/ECF User will receive a daily email reminder until all outstanding filing fees are paid in full. Once a CM/ECF User is locked out of the CM/ECF system, there will be limited access to run the Payment History and Internet Payments Due reports in order to make payments. The registered CM/ECF User must log into PACER to run standard reports and queries. Full access rights will be restored in the CM/ECF system after all outstanding fees have been paid in full.
- (c) <u>Debtor's Personal Credit Card</u>. A debtor's personal credit card cannot be used to pay the filing fee through the CM/ECF system.

#### 3.8 Service of Documents by Electronic Means [LBR 9036-1]

(a) Consent to Electronic Service. As a condition of participation in filing electronically via CM/ECF, CM/ECF Users are required to consent to electronic service of all documents, except with regard to LBR 7004-1, service of a summons and complaint. The consent is effective upon activation of the CM/ECF User's login and password in the live CM/ECF system. The consent shall apply in all cases in which the consenting entity is a party. The entity may withdraw consent to electronic service by giving notice of not less than 30 days to all parties in matters in which the entity is a party. An entity that has requested to receive a Courtesy Notification of Electronic Filing pursuant to Public Notice 08-015 has consented to electronic service of all documents.

#### (b) Notice of Electronic Filing (NEF).

- (1) Whenever a document is filed electronically using the court's CM/ECF system, the filing party automatically will be sent a Notice of Electronic Filing by electronic means at the time of docketing. Electronic transmission of the Notice of Electronic Filing through the court's transmission facilities constitutes service of the notice of the filed document to registered CM/ECF Users and others who have consented in writing to accept such service of notice. The party filing the document using the court's CM/ECF system shall serve the document on other parties as required by the FRBP and the Local Bankruptcy Rules.
- (2) Proof of service on mandatory LBR form F 9013-3.1.PROOF.SERVICE must be filed pursuant to Local Bankruptcy Rule 7004-1(b) for all documents filed electronically, indicating that service was accomplished through the Notice of Electronic Filing for parties and counsel who are registered CM/ECF Users, and

- indicating how service was accomplished on any party or counsel who is not an CM/ECF User.
- (3) A party entitled to service who is not a registered CM/ECF User in the CM/ECF system is entitled to a paper copy of any electronically filed document. The filing party must serve the non-registered CM/ECF party with the document according to the FRBP and the Local Bankruptcy Rules.
- (4) Copies of documents that have been filed electronically which the court is required to transmit to the United States trustee shall be transmitted to the United States trustee electronically via a Notice of Electronic Filing.

#### (c) Courtesy Notification of Electronic Filing (NEF).

- (1) Registered CM/ECF users who wish to receive courtesy electronic notification of documents filed in a particular bankruptcy case may submit a request to the court using the form Request for Courtesy Notification of Electronic Filing (NEF). This form is available on the court's website at <www.cacb.uscourts.gov> -> Forms -> Other Forms.
- (2) All requests for a courtesy NEF must be filed electronically with the court. The courtesy electronic notification shall be delivered via the court's CM/ECF system as an NEF. Requests for a Courtesy NEF will not be accepted at the Intake window. (See Public Notice 08-015.)
- Removal from Notice of Electronic Filing (NEF) or Courtesy NEF.
  Registered CM/ECF users who wish to no longer receive NEFs or Courtesy NEFs on a particular case may refer to procedures in the CM/ECF online manual available on the Court's website at <www.cacb.uscourts.gov> -> CM/ECF -> CM/ECF Procedures, or contact the CM/ECF Help Desk at (213) 894-2365 for assistance.
- (e) Notice of Claim Filed by Debtor or Trustee. A debtor's attorney or a trustee electronically filing a proof of claim on behalf of a creditor under FRBP 3004 shall be responsible for giving notice of the filing to the creditor, debtor and trustee as required by that rule.
- (f) <u>Electronic Notice & Service on United States Trustee [LBR 2002-2]</u>. The United States trustee accepts service via NEF of most documents. However, there are several specific situations in which service on the United States trustee must be made by personal delivery, overnight mail, or regular mail. Please consult LBR 2002-2 for these rules. Please consult *Appendix*

C of this Court Manual for information about the United States trustee and addresses for mailing documents to the United States trustee.

#### 3.9 Proposed Orders [LBR 9021-1]

Unless otherwise authorized by the court, proposed orders may be lodged electronically on all cases and adversary proceedings using the court's Lodged Order Upload (LOU) program in CM/ECF. The procedures for using the court's Lodged Order Upload program are located in section 4 of this Court Manual. Online procedures may be found on the court's web site at <www.cacb.uscourts.gov> -> CM/ECF -> LOU (Lodged Order Upload).

## 3.10 Entry of Judgments and Orders

- (a) <u>Electronic Transmission</u>. Immediately upon the entry of a judgment or order, the Clerk's Office shall electronically transmit a Notice of Electronic Filing to registered CM/ECF users and others who have consented to electronic service or notice in the case or proceeding through the court's transmission facilities. The electronic transmission of the Notice of Electronic Filling shall constitute the service on such persons or entities of the notice of entry of the judgment or order required by FRBP 9022.
- (b) Notice and Service by Mail on the Debtor or Debtor's Attorney. The Bankruptcy Noticing Center will give notice of the entry of the judgment or order by mail only to as follows:
  - (1) <u>Bankruptcy Cases</u>. The BNC will send notice of an order ONLY to the debtor and debtor's attorney (when not a registered CM/ECF User).
  - (2) Adversary Proceedings. A complete street address must be listed on the CM/ECF docket for an adversary proceeding in order for the BNC to deliver notice of an order. If an address is missing or incomplete, the BNC will not deliver a notice to that party or attorney. Please contact 1-855-460-9641, if there is an address missing from the docket.
    - (A) <u>Parties</u>. The BNC will send notice of an order to all plaintiffs and all defendants whose complete street addresses are listed on the CM/ECF docket for the adversary proceeding.
    - (B) <u>Attorneys</u>. The BNC will send notice of an order to attorneys who do not receive notices electronically by NEF, if a

complete address is listed on the CM/ECF docket for the adversary proceeding.

- (c) Notice and Service on other Parties. Any persons or entities who (1) do not receive orders by NEF, (2) who are entitled to such service of an order or judgment pursuant to FRBP 9022 and LBR 9021-1(b), and (3) will not be served by BNC, must be served as follows:
  - (1) <u>Lodged Party Serves the Order or Judgment</u>. If a party lodges the order, that party must promptly serve the order on that person or entity and file a Proof of Service of Document within 72 hours from entry of the order or judgment.
  - (2) <u>Court Serves the Order or Judgment</u>. If the court prepares the order, and the person or entity does not receive service via NEF, the court will send the order by U.S. mail to that person or entity.

## 3.11 Exceptions to Mandatory Electronic Filing

- (a) <u>Document Exception</u>. The following documents shall be filed conventionally and not electronically unless specifically authorized by the court:
  - (1) Documents filed under seal:
  - (2) Writs of execution;
  - (3) Abstracts of judgments;
  - (4) Applications for renewals of judgments;
  - (5) Bonds:
  - (6) Interpleader with attached checks; and
  - (7) Involuntary Petitions.
  - (8) Motion for Order Releasing Unclaimed Funds. (See instructions located on the court's website with LBR form F3011-1.MOTIONUNCLAIMEDFUNDS)
- **Pro Se Exception**. A person who is not represented by an attorney may file and serve documents non-electronically.

#### (c) <u>Limited Exception for Attorneys</u>.

- (1) An attorney who has filed documents **fewer than 5 bankruptcy cases or adversary proceedings in a single calendar year** may file and serve documents non-electronically.
- (2) An attorney who has filed, non-electronically, documents capable of being filed electronically in **5 or more bankruptcy cases or adversary proceedings in a single calendar year** *must thereafter* file documents electronically through the court's CM/ECF system.
- (3) The court reserves the right in its sole discretion to revoke this limited exception at any time upon notice to the attorney.

## 3.12 <u>Technical Failures</u>

A CM/ECF User whose filing is made untimely as a result of a technical failure may seek appropriate relief from the court.

- (a) <u>CM/ECF Outage Procedures</u>. In the event that the court is unable to accept electronic filings due to a scheduled or unscheduled failure or outage of CM/ECF (an "Outage"), the option of filing documents manually at the filing window always remains available and should be utilized whenever it is essential that a particular document be filed by a particular date. However, as it is significantly more cumbersome and time-consuming for the court to process paper filings, we would prefer that attorneys limit the number of instances in which they file manually during an Outage. Please refer to the following guidelines for assistance in evaluating whether a given document should be filed manually during an Outage.<sup>1</sup>
  - (1) Filing a Hard Copy. You should file a hard copy of the relevant documents manually at the filing window if you need to commence a new bankruptcy case before the court is again able to accept electronic filings ("Resumption of Service") or if, in the exercise of your professional judgment, you conclude that (a) applicable law requires that your client file a given set of documents before Resumption of Service in order for the filing to be effective or (b) it is not within the judge's discretion to excuse noncompliance with the applicable deadline. You might reach this conclusion, for example, if one of the following is true:

<sup>&</sup>lt;sup>1</sup> The term, "Outage," as used in these guidelines refers to an instance in which CM/ECF is not functional and does not refer to an instance in which your office or your internet service provider is having technical difficulties and you are therefore unable to accomplish an electronic filing. If there is an Outage within the meaning of these guidelines, <u>you will receive an email to this effect from the ECF Help Desk, advising you that the system is unavailable</u>.

# NOTE: PARAGRAPHS (1) THROUGH (3) ARE EXAMPLES ONLY AND SHOULD NOT BE UNDERSTOOD AS AN EXCLUSIVE LIST OF THE INSTANCES IN WHICH YOU SHOULD FILE MANUALLY DURING AN OUTAGE.

- (A) Example 1. The document is a complaint, a notice of appeal, a proof of claim, an election to opt-out of the Bankruptcy Appellate Panel, a motion to vacate a default or a motion to extend time to file schedules or other case commencement documents, and the applicable statute of limitations, bar date or filing deadline will run before Resumption of Service;
- (B) Example 2. The Bankruptcy Code or the Federal Rules of Bankruptcy Procedure establish a specific deadline for the filing of the documents in question that will run prior to Resumption of Service (e.g., a motion to extend the automatic stay in a second bankruptcy case pending within a year; a motion to assume or reject a lease of nonresidential real property; a complaint objecting to a discharge; or a complaint seeking to have a debt declared nondischargeable); or
- (C) Example 3. You need to file something in order to create bankruptcy court jurisdiction over a given dispute prior to Resumption of Service so that the court will have jurisdiction to act (e.g., you need to file and serve an adversary proceeding so that the court will have the jurisdiction to issue a temporary restraining order or preliminary injunction).
- (2) Not Filing a Hard Copy. If you conclude in the exercise of your professional judgment that the provisions of subsection (1) do not apply, please observe the following guidelines:
  - (A) <u>Filing</u>. Except as provided in paragraph (2)(E) below, do not file the document manually. Except as provided in paragraph (2)(E) below, wait until Resumption of Service and file as soon as possible thereafter.
  - (B) Service. Serve the document by the applicable deadline imposed by the Local Bankruptcy Rules (or any other applicable rules) on all appropriate parties, including the judge, by the same method of service required or authorized under the Local Bankruptcy Rules and/or the Court Manual. If a given party to be served is a registered CM/ECF user who has not opted out of electronic service by NEF, you may serve the document by emailing a copy of the document to the email address that would have been used by CM/ECF to serve the document. However, be sure to prepare, maintain (and file by

the deadline set forth in paragraph (2)(E) below) a proof of service that accurately describes how and when you served these people. The standard court form for a proof of electronic service will not suffice as it does not include a section for service by email other than through CM/ECF.

- (C) <u>Judge's Copy</u>. As you will not be able to attach proof of filing to the judge's copy at the time of service on the judge, please note on the front page of the document in the upper right hand corner, "NOT YET FILED DUE TO AN OUTAGE."
- (D) Obtaining a Hearing Date. During the pendency of an Outage, if you elect to wait until Resumption of Service to file a motion, request or application, you may nevertheless select a hearing date from the judge's self-calendaring system (or request a date from the judge's calendar clerk for matters that cannot be self-calendared) for your motion, request or application and put the date, time and place of the hearing on the caption page of the service copies of the document, but be sure to serve your documents at least as many days in advance of the hearing date that you select as is required under the Local Bankruptcy Rules and any other applicable rules.

#### (E) Absolute Deadline for Filing.

- (i) Matters to be Set for Hearing.
  - Notwithstanding anything contained herein to the contrary, if the documents that you have been unable to file electronically due to an Outage comprise a motion, application or request that is set for hearing, you must file those documents (manually, if necessary) not less than three <u>court</u> days before the date set for the hearing, or your hearing will need to be rescheduled.
  - If your documents comprise a response to a motion, request or application, or a reply thereto

     or if the documents you seek to file is a stipulation to continue or resolve a hearing<sup>2</sup>
     the deadline set forth in paragraph (2)(E)(i)(1) above does not apply. Oppositions, replies and stipulations to continue or resolve hearings

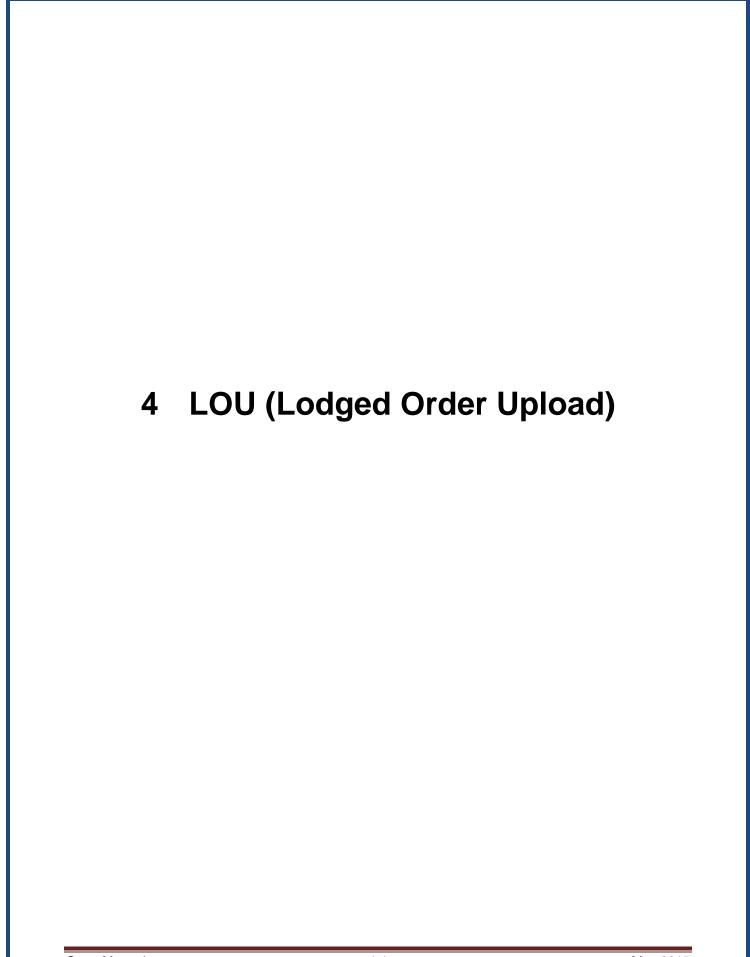
<sup>&</sup>lt;sup>2</sup> If you have reached an agreement with opposing parties to resolve or continue a matter, **please notify** chambers by phone as soon as possible, whether or not there is an Outage.

should be filed promptly after Resumption of Service, even if Resumption of Service occurs after the date scheduled for the hearing, but in all instances you must ensure that service copies, including the judge's copy, are served in a timely manner so that the judge and affected parties have an opportunity to review and act on these documents prior to the hearing even if they have not yet been filed.

(ii) Matters Not Set for Hearing. If your motion, application or request is one for which there is no hearing, your documents will need to be filed, manually if necessary, on or before the date on which you need to have an order signed. The judge will not sign an order acting on or in response to a motion, application or request unless that motion, application or request has been filed with the court.

#### 3.13 Public Access to the CM/ECF System

- (a) Internet Access. Internet access to the CM/ECF system is not available without a PACER login and password. A PACER login and password can be secured by contacting the PACER Service Center to establish an account. Registration may be made online at <a href="http://pacer.psc.uscourts.gov">http://pacer.psc.uscourts.gov</a>, or by calling the PACER Service Center at (800) 676-6856. Such access to the CM/ECF system will allow the retrieval of the docket sheet and documents. Access to the CM/ECF system will be on a "read only" basis.
- **Public Access at the Court**. The public will have electronic access at the Clerk's Office during regular business hours for viewing the docket sheet and filed documents in the CM/ECF system.
- (c) Conventional Copies and Certified Copies. Uncertified and certified copies of electronically filed documents may be purchased at the Clerk's Office during regular business hours. The fee for copying and certification will be in accordance with the provisions of 28 U.S.C. § 1930.



This Page Intentionally Left Blank

#### 4.1 LOU (Lodged Order Upload) Overview

- (a) <u>Effective Date</u>. The United States Bankruptcy Court for the Central District of California began accepting electronic orders for ALL judges on November 19, 2007.
- **Separate Program.** Although LOU is separate from the CM/ECF program, it is incorporated into the CM/ECF menu, making it easy for CM/ECF users to find and select.
- (c) <u>Noticing.</u> Orders that are uploaded via LOU, and then subsequently entered via the Court's Calendar and Order Generation program ("CIAO!"), will generate either an electronic or manual notice from the Bankruptcy Noticing Center (BNC) upon entry in the court's Case Management (CM) system. For more information on orders noticed through BNC, please refer to section 4.6 of this manual.
- (d) Order Format. Electronic orders must be uploaded in MS-Word format only. Using WORD enables a judge or his/her chambers to edit a lodged order. The order will be entered in PDF format onto the docket and can be accessed normally. If you attempt to upload the order in any other type of format (e.g. PDF), you will receive an error message.
- (e) Requirements. The following procedures include the steps for preparing an order which include the service and format requirements for the submission of electronic orders. All orders uploaded electronically using the court's Lodged Order Upload (LOU) program must comply with all of these requirements.
- (f) <u>Every Order Uploaded will be Assigned a Document Number</u>. At the end of each submission you will receive a confirmation which contains the assigned document number, the relevant case information, and the date and time of submission. Please print and retain a copy of the confirmation should you need it for future reference.
- (g) <u>Help Desk</u>. If you have any questions, comments or suggestions related to electronically uploaded orders, please contact us at *ECF\_Support* @cacb.uscourts.gov, or call the CM/ECF Help Desk, at (213) 894-2365, Monday through Friday from 9:00 a.m. to 4:00 p.m. (excluding federal holidays).

#### 4.2 Order Preparation [LBR 9021-1 and LBR 9004-1]

(a) <u>Prior Electronic Submission</u>. When preparing a proposed order prior to electronic submission, you must comply with the following procedures. Noncompliance may result in your order being marked as "Unused" (i.e. rejected), and you may need to lodge a new order, further delaying the entry of such order (See below section 4.3(e) - (g) of this Manual).

#### (b) Service of Proposed Order.

- (1) Notice of Lodgment. If the proposed form of order or judgment is one that, according to the LBRs, must be served on one or more parties in interest (other than the presiding judge), on the same day that you lodge the order, you must file through CM/ECF a notice of lodgment (NOL) of the proposed order (which includes a Proof of Service). Use LBR form F 9021- 1.2.BK.NOTICE.LODGMENT if the order will be entered on the docket in the bankruptcy case itself; use LBR form F 9021-1.2.ADV.NOTICE.LODGMENT if the order will be entered on the docket in an adversary proceeding. Attach a copy of the proposed form of order to the NOL and serve the NOL and the attached order on the parties entitled to receive service of the proposed form of order under the LBRs and the presiding judge in accordance with the following procedures. Service of the NOL with copy of the proposed order attached is the only way that you need to serve a proposed form of order. (If you are not required under the LBRs to serve a proposed form of order on anyone, you are not required to file an NOL with regard to that order.) DO NOT ATTACH A PROOF OF SERVICE TO THE PROPOSED ORDER AT THE TIME IT IS LODGED either via LOU or at the Intake window, and do not separately serve the proposed form of order.
- (2) Mandatory LBR Form 9013-3.1.PROOF.SERVICE. Comply with LBR 9021-1 by attaching at the back of your NOL and proposed order a Proof of Service page, using court mandated LBR form F 9013-3.1.PROOF.SERVICE or the exact language and format of that LBR form.
- (3) <u>Electronic Signatures</u>. An electronic signature ("/s/" followed by the printed name) is allowed on the Proof of Service of Document page attached to the NOL as long as the person whose electronic signature is used is employed at the office/firm of the attorney whose CM/ECF live login password will be used to lodge the proposed order being served.
- (4) <u>Limited Service Required</u>. Pursuant to LBR 9013-1(o)(3)(B), and LBR 9021- 1(b)(3)(A), a proposed order must be served only upon any person, entity, or attorney who filed an opposition to the moving

papers, or who was required to sign approval of a stipulation that resolved the motion or other request for relief. There is no obligation to serve the proposed order on any other person or entity, including a case trustee or the United States trustee.

- (5) Organizing Contact Information on Service List. Comply with LBR 9021-1(b) when organizing the list for the **Proof of Service of Document:** 
  - (A) <u>Service by NEF on CM/ECF Parties</u>. Whenever a NOL is filed via the court's CM/ECF system, CM/ECF users are served via an NEF as noted in section 3.8(b). Please list these recipients in Category 1 on the Proof of Service.
  - (B) <u>Service by Mail, Email, or Facsimile</u>. Parties other than CM/ECF users must be served by regular, or overnight mail, or email/facsimile if permission has been obtained to serve documents by email/facsimile. Please list these recipients in Category 2 or 3 on the Proof of Service.
- (6) <u>Judge's Copy</u>. The presiding judge must always be listed on the proof of service for any NOL filed unless that NOL is an NOL concerning an order granting or denying a motion for relief from the automatic stay, or a motion to impose or continue the stay.

#### (c) Format and Content of Order.

(See order example in section 4.4(c), Exhibit 1 of this Manual).

(1) <u>Caption Page</u>. All orders require a caption page in compliance with the formatting instructions identified in section 2.5(c) of this Manual:

	Caption Page		
A.	Leave top right-hand corner (lines 1-7) blank, for use by clerk;		
B.	Properly caption all parties, including debtor and adversary parties;		
C.	Properly format the case or adversary proceeding number including the initials for the presiding judge;		
D.	Title the order to be consistent with the request for relief, including, for example, "Order Granting Motion for." or "Order Approving Stipulation for" Do not include the word "Proposed" in the title of the order;		
E.	Include a hearing date on all orders on which a hearing is or was scheduled, or when a future hearing date will be affected.		

- (2) Content of Order.
  - (A) Comply with Ruling and Mandatory LBR Form. The content of any order must comply with the ruling made in court or the request for relief made via a non-hearing motion. If a court mandated LBR form order is required, do not change any of the pre-included language of the form. The exception would be the judge's signature line as noted in section 4.2(c)(2)(B) below.
  - (B) No Signature Line for the Judge. Do not include a signature line for the judge. Instead, at the end of the content of the order, insert the symbol "###" to indicate that no further language is needed. Follow the example set forth below in section 4.4, Exhibit 1 of this Manual.
  - (C) <u>Leave Space for Judge's Electronic Signature</u>. On the page which contains the symbol "###", please leave approximately 3 inches at the bottom of the page for placement of the judge's electronic signature.
- (3) <u>Proof of Service</u>. Do not prepare a proof of service. See Notice of Lodgment procedure under section 4.2(b)(1).
- (4) Notice of Entry of Order. Do Not Attach a Notice of Entered Order and Service List to any order lodged. Parties who are registered CM/ECF users that have not opted out of electronic service will receive notice of the entered order via NEF, and the NEF itself will identify the parties who have received notice in this manner. The BNC will serve additional parties with notice of the entry of the order, and a BNC Certificate of Notice will appear on the relevant docket, reflecting the parties who were served and the manner in which they were served. If you believe that additional parties should receive notice of the entered order, after you receive an entered copy of the order, serve them yourself and prepare and file a proof of service reflecting the names, addresses and method of service that you used to deliver the entered order to these additional parties within 72 hours thereafter.
- (d) Orders Approving Stipulations. Orders Approving Stipulations must be lodged separately from the stipulation according to the following procedure:
  - (1) Obtain all necessary signatures on the Stipulation.
  - (2) DO NOT prepare a combined Stipulation and Order, unless the stipulation is the court-approved "Adequate Protection Order Attachment" to one of the court's mandatory form orders granting

- relief from stay. In that event, it is sufficient to lodge the order with imaged signatures of all parties to the stipulation attached as an exhibit to the order. No separate stipulation need be filed.
- (3) File the Stipulation via CM/ECF with all necessary signatures, so that the only electronic signature ("/s/" followed by the printed name) is the signature of the CM/ECF registered attorney who is filing the stipulation via CM/ECF.
- (4) Prepare a separate Order Approving Stipulation in MS-WORD format.
- (5) In the text of the Order Approving Stipulation, indicate the complete title of the stipulation and docket number entry of the stipulation.
- (6) When uploading the electronic order, select the docket entry for the Stipulation as the relevant Motion type, UNLESS the stipulation resolves a motion. In that situation, select the docket entry for the motion that is being resolved.
- (7) Comply with all procedures in this section, 4.2.

## (e) Orders on Section 362 Motions re: Relief from Stay, Imposing or Continuing Stay.

- (1) All Section 362 Orders are served electronically by the court via NEF to trustees, the United States trustee, and to the attorneys who are on the Electronic Mail Notice List for the particular bankruptcy case.
- (2) All Section 362 Orders are served by U.S. Mail on debtor and debtor's attorney, if any, unless the attorney receives electronic notice via NEF.
- (f) Orders Granting Motions for Approval of Settlement Agreement, Sale Agreement, or Other Agreement or Plan. Orders granting Motions for orders approving sale agreements, settlement agreements or other agreements or plans must be submitted according to the following procedure:
  - (1) Do not attach any agreements or plans to the order;
  - (2) Refer in the Order to the filing date and docket number of the motion or other filed document to which the agreement was attached and provide the exhibit number or letter used to refer to the agreement in that document.

- (g) Exhibits and/or Attachments to Order. There are several methods for uploading an exhibit and/or attachment along with your electronic order. Exhibits and/or attachments must comply with the following:
  - (1) PDF Format. A PDF formatted exhibit and or/attachment lodged along with the electronic order (such as signature pages of parties indicating approval of form of order, or a property description), must not exceed 10 pages unless otherwise approved by the presiding judge. Once an exception has been approved by the presiding judge, contact the ECF Help Desk at (213) 894-2365 for instructions.
  - (2) <u>MS-WORD</u>. An exhibit may be uploaded in MS-WORD format as part of the proposed order as long as it does not exceed 10 pages. **DO NOT** upload a MS-WORD image.
  - (3) Other Exhibits. If an exhibit exceeds 10 pages, the exhibit must be filed and referred to according to the following procedure.
    - (A) Exhibit is attached to the motion.
      - (1) In the order, refer to the motion and the number or letter that identifies the exhibit.
    - (B) Exhibit is not attached to the motion.
      - (1) Convert the exhibit to a PDF document and file it via CM/ECF by selecting the docket event "Exhibit";
      - (2) Relate the exhibit to the applicable motion/application;
      - (3) Provide a copy of the exhibit along a judge's copy of the order and LOU receipt as specified under section 4.2(c) of this Manual; and
      - (4) Contact the applicable judge's courtroom deputy and advise of submission of the exhibit.
- **(h)** <u>Miscellaneous</u>. To ensure your order can be edited by the court, verify the following prior to uploading:
  - (1) No Hyperlinks;
  - (2) No Macros;
  - (3) No Security;
  - (4) Not a Read-Only document; and

(5) Not Locked in any way.

#### 4.3 Order Upload

- (a) Access to the Lodged Order Screen. CM/ECF Users can upload MS-Word formatted orders electronically on either a main bankruptcy case or adversary proceeding by using the Lodged Order Upload (LOU) feature (accessible from the Court's CM/ECF system). The uploading screen can be accessed under Bankruptcy Events menu (for bankruptcy cases) or Adversary Events menu (for adversary proceedings).
- **Order Upload Screen**. The Order Upload screen enables the user to electronically lodge an order for the court on motions and certain non-motion types (e.g., petitions, disclosure statements, plans, and adversary complaints) that have been filed and recorded onto the CM/ECF docket.
- (c) <u>Linking the Proposed Order to Application CM/ECF Docket Entry.</u> The upload process requires the CM/ECF user to select the applicable CM/ECF docket entry that the order relates to. The same docket entry must be selected when filing the Notice of Lodgment. (See section 4.2(b) of this Court Manual).
- (d) Rejected Order Upload. If your proposed order is rejected or if there is something further that the court will require you to do before it will sign the order that was lodged, you may receive notification from the court either by e-mail or by telephone. The body of the e-mail may contain specific information stating the reason(s) for rejection or the additional steps that must be taken before the court will sign the order that was lodged. If a new corrected order needs to be uploaded, login to CM/ECF to "add" a new order. The unused order will NOT be docketed onto the Case Management ("CM") docket.

#### 4.4 Quick Reference Guide for LOU

- (a) <u>Uploading a Proposed Order</u>.
  - (1) A proposed form of order electronically uploaded to the court via the LOU program must be lodged in Microsoft Word format (versions 2003, 2007, or 2010) (See *Exhibit 1* in this section of the Manual).

Do not include a proof of service of the proposed form of order in the version that is uploaded through LOU. (If a NOL must be filed, the NOL that you separately file with a copy of the proposed order is the court's record of who was served with the proposed order.) Do not include a Notice of Entered Order. (2) If allowed, an exhibit and/or attachment may be uploaded in PDF format along with the order. (See section 4.2(g) of this Manual).

#### (b) <u>Identifying Service Lists</u>.

- (1) If a party is a registered CM/ECF user they will only receive a Notice of Electronic Filing ("NEF") of the entered order.
- (2) The debtor and debtor's attorney, if any, will receive from the court a BNC notice of the order.
- (3) If a party requires notice and will not receive a BNC notice or an NEF, the lodging party must serve a copy of the entered order on these parties. (After this service has been accomplished, the lodging party should file a proof of service to this effect within 72 hours.)
- (4) The CM/ECF Mailing Information ("Mailing List"), accessible from the Utilities menu in CM/ECF, can be queried by both external CM/ECF users and internal court staff to determine how parties will receive notice of the entered order.
- (5) To query the CM/ECF Mailing Information, click on **Utilities > Mailings** (under Misc) > Mailing Info for a Case, input the relevant Bankruptcy or Adversary Proceeding number, then Submit. The mailing information for the specified case/adversary proceeding will appear with all parties found in CM/ECF, and will be listed under either the Electronic Mail Notice List ("EMNL"), the No Notice List, or the Manual Notice List ("MNL").

#### (A) Bankruptcy Main Case.

- (i) Parties listed under the EMNL will receive an NEF.
- (ii) Parties who are on a related adversary case and have asked **not** to receive notice/service for the lead bankruptcy case will appear under the "No Notice List."
- (iii) Parties listed under the MNL who are entitled to service must be served by the lodging party.
- (iv) The debtor(s) and debtor(s) attorney, although not listed in the CM/ECF Mailing Information, will receive the entered order via the BNC, if the order is entered on a bankruptcy case docket.
- (v) Attorneys representing a party in a related adversary proceeding will appear on the CM/ECF Mailing

#### **Section 4 - LOU (Lodged Order Upload)**

Information for the main case but will not receive BNC notices for actions in the main case. They will, however, receive a BNC notice for actions in the adversary proceeding.

#### (B) Adversary Proceedings.

- (i) All parties listed under the EMNL will receive an NEF.
- (ii) All parties listed under the MNL with a complete mailing address will receive a BNC notice.

#### (C) <u>Miscellaneous Information</u>.

- (i) Do not provide the court with envelopes for its use in connection with the service of any entered orders.
- (ii) A BNC notice will NOT be sent to any incomplete or duplicate address. In this case, the BNC Certificate of Notice acknowledges the party, but lists the party under "Bypassed Recipients," and states the reason for bypassing the party as either undeliverable or duplicate.
- (iii) To quickly identify whether a name appears in the CM/ECF Mailing Information list, use the control function, Ctrl+F. Type in the last name of the party and click "Find Next." The system will automatically highlight the name if it appears on either the EMNL or MNL.
- (iv) An NEF will be sent to all registered CM/ECF users who appear when querying the EMNL of the CM/ECF Mailing Information for a main case for actions in both the main case and an adversary proceeding.
- (c) <u>Processing of Entered Orders</u>. Once signed by the judge, the order will be entered on the court's docket by the Clerk's Office. Within 72 hours, the BNC Certificate of Notice will appear on the court's docket.

### **EXHIBIT** 1

Joe Attorney 1234 Main Street Los Angeles, CA 90012 (213) 555-1234 Attorney for Debtor	
UNITED STATES E	BANKRUPTCY COURT
CENTRAL DISTRICT OF CA	LIFORNIA – Santa Ana Division
In re	Case No.: 6:08-10000-XX
JOHN DOE,	Chapter 13
	ORDER GRANTING DEBTOR'S MOTION TO DISALLOW CLAIM OF PROGRESSO CANNERY
Debtor.	Hearing Date: October 1, 2008 Hearing Time: 10:00 a.m. Courtroom: 5175 Ronald Reagan Federal Building 411 West Fourth Street Santa Ana, CA 92701-4593
A hearing was held on October 1, 2008 on	n Debtor's Motion to Disallow Claim of Progresso
III	the record. Based upon the findings and conclusions
made at the hearing, IT IS ORDERED that the Mo	tion is granted.
	nnu
	-1-

#### 4.5 **Noticing Terminology Glossary**

- (a) <u>BNC Notice</u>. A notice from the court (either in paper or e-mail) delivered by the Bankruptcy Noticing Center (BNC), a government contractor, from a computer file prepared by CM/ECF (the court's case management system).
- (b) <u>Certificate of Notice</u>. Evidence that *the court, or its agent*, has performed their noticing/service duty.
- (c) <u>CIAO!</u>. A windows-based application developed by the U. S. Bankruptcy Court for the Central District of California for scheduling and calendaring hearings, and for processing electronic orders.
- (d) <u>CM/ECF Mailing Information (Mailing List) on a Main Case</u>. A list of names known to CM/ECF used for noticing. May include parties who are not entitled ("over service") and may *exclude parties* who are entitled to service ("under service").
  - (1) The list contains two sections:
    - (A) The *Electronic Mail Notice List (EMNL)* which identifies parties receiving an NEF; and
    - (B) The Manual Notice List (MNL) which identifies parties to be served via a BNC notice or by the party lodging an order.
  - (2) If an Adversary Proceeding is filed, the attorney for the plaintiff and/or defendant will appear on the list of the related main case. They will NOT, however, receive a BNC notice for main case actions.
- (e) <u>CM/ECF Mailing Information (Mailing List) on an Adversary Proceeding.</u> A list of names known to CM/ECF used for noticing which are exclusive to the adversary proceeding. May *include parties* who are not entitled ("over service") and may *exclude parties* who are entitled to service ("under service"). Noticing works the same as the Main Case Mailing List, except applies to Adversary Proceedings.
- (f) <u>CM/ECF Party List</u>. All persons or entities known to CM/ECF that have filed a document in the case, including those filing a request for Courtesy NEF.
- (g) <u>Creditor List</u>. Every creditor in the case.
- (h) <u>Electronic Bankruptcy Notice (EBN)</u>. An electronic form of notice generated by the BNC.


- (i) <u>Electronic Notice List (ENL)</u>. A list of parties in CM/ECF that receive email notice service in a particular case (see CM/ECF) screen sample in Section 4.4(b)).
- **Electronic Service.** Electronic service by way of a Notice of Electronic Filing ("NEF"), or an electronic notice from the Bankruptcy Noticing Center (BNC/EBN).
- **Entered Order.** An order that has either been signed or approved for entry by a judge and subsequently entered on the court docket.
- (I) <u>Lodged Order</u>. A proposed form of order that has been submitted to the court for judicial review and is not yet signed or entered on the court docket.
- (m) <u>Lodge Order Upload (LOU)</u>. An Internet based program that allows CM/ECF users to lodge proposed form of orders with the court.
- (n) <u>LOU Receipt</u>. A screen presentation in LOU indicating successful upload of a proposed form of order. It should be printed and serves as a receipt.
- (o) <u>Mailing Matrix</u>. A superset mailing list that includes all parties on the <u>Creditors List</u> and <u>CM/ECF Party List</u>.
- (p) <u>Manual Notice List (MNL)</u>. A list of parties in CM/ECF that do not receive electronic notice in a particular case and, therefore, must be served manually (see CM/ECF screen sample in Section 4.4(b)).
- (q) Notice of Electronic Filing (NEF). A notice of electronic filing transmitted directly by CM/ECF via e-mail to all registered CM/ECF users who are parties to the case indicating that a transaction occurred on CM/ECF.
- (r) No Notice List. A list of parties in CM/ECF who have asked not to receive any notices in a particular case (see CM/ECF screen sample in Section 4.4(b)).
- (s) <u>Notice of Entry</u>. Clerk's Office certification on the docket that an order was entered and signed by the court.
- (t) Notice of Lodgment (NOL). LBR forms (F9021-1.2.BK.NOTICE.LODGMENT for bankruptcy cases or LBR form F 9021-1.2.ADV.NOTICE.LODGMENT for adversary proceedings) filed via CM/ECF, to which a copy of an order that will be or has been lodged must be attached. (The order must still be separately lodged.) As the NOL is docketed and linked to the applicable motion, a record is created of the lodged order or judgment and the parties served with the lodged order or judgment.

- (u) <u>Proof of Service</u>. The certification by a party, usually *an attorney*, indicating completion of their noticing/service duty on all pertinent parties.
- (v) <u>Service List</u>. The list of parties that are to be served that may be included with the Proof of Service or Certificate of Notice.

#### 4.6 Orders Served through the Bankruptcy Noticing Center (BNC)

- (a) <u>Notice and Service by Mail</u>. The Bankruptcy Noticing Center will give notice of the entry of the judgment or order by mail only as follows:
  - (1) <u>Bankruptcy Cases</u>. The BNC will send notice of an order ONLY to the debtor and debtor's attorney (when not a registered CM/ECF User).
  - (2) Adversary Proceedings. A complete street address must be listed on the CM/ECF docket for an adversary proceeding in order for the BNC to deliver notice of an order. If an address is missing or incomplete, the BNC will not deliver a notice to that party or attorney. Please contact 1-855-460-9641, if there is an address missing from the docket.
    - (A) <u>Parties</u>. The BNC will send notice of an order to all plaintiffs and all defendants whose complete street addresses are listed on the CM/ECF docket for the adversary proceeding.
    - (B) Attorneys. The BNC will send notice of an order to attorneys who do not receive notices electronically by NEF, if a complete address is listed on the CM/ECF docket for the adversary proceeding.
- (b) Notice and Service on other Parties. Any persons or entities who (1) do not receive orders by NEF, (2) who are entitled to such service of an order or judgment pursuant to FRBP 9022 and LBR 9021-1(b), and (3) will not be served by BNC, must be served as follows:
  - (1) <u>Lodged Party Serves the Order or Judgment</u>. If a party lodges the order, that party must promptly serve the order on that person or entity and file a Proof of Service of Document within 72 hours from entry of the order or judgment.
  - (2) <u>Court Serves the Order or Judgment</u>. If the court prepares the order, and the person or entity does not receive service via NEF, the court will send the order by U.S. mail to that person or entity.

Section 4 - LOU (Lodged Order Upload)
This Page Intentionally Left Blank



This Page Intentionally Left Blank

#### 5.1 Web Site

The website for the United States Bankruptcy Court for the Central District of California is <www.cacb.uscourts.gov>. The court provides this site as a public service, offering convenient public access to court reports, court news and information, local bankruptcy rules and forms, general orders, public notices, written opinions, and other information that is of interest to the public.

#### 5.2 Electronic Self Representation (eSR)

eSR is a free electronic document preparation system that allows debtors to submit a chapter 7 or 13 bankruptcy petition via the Internet, when they have decided to file bankruptcy without an attorney. eSR provides a question and answer process for completing bankruptcy forms. It is accessible 24 hours a day at www.cacb.uscourts.gov/esr using a unique login and password assigned to each user. (See section 1.13 for additional information regarding eSR.)

#### 5.3 PACER (Public Access to Court Electronic Records)

- (a) <u>Internet-Based System</u>. PACER is an Internet-based system that enables registered users to view and print case information and images of the most often requested case file documents for a fee.
- **Retrieving Case Information.** Users can retrieve the following case information:
  - (1) Bankruptcy case number;
  - (2) Adversary proceeding number;
  - (3) Name of debtor and last four digits of the Debtor's Social Security Number or Tax Identification Number (if applicable);
  - (4) Bankruptcy case and adversary proceeding dockets and claims registers;
  - (5) Judges' calendars and tentative rulings, if available;
  - (6) Images of most case file documents including all orders and bankruptcy petitions and other than those items specifically excluded from electronic filing per the court's administrative order; and

- (7) Case status and other pertinent information such as § 341(a) meeting date, complaint bar date, discharge or dismissal date (if applicable), debtor's attorney, assigned trustee, fees paid to professionals, etc.
- (c) PACER Registration. To access PACER information, users may register from the website, <www.pacer.psc.uscourts.gov>, or by calling the PACER Service Center at (800) 676-6856, Monday through Friday, 8:00 a.m. to 5:00 p.m. (Central Time).

#### (d) Requirement for PACER.

Item	Requirement
Computer	Any computer system that has an Internet connection.
Printer	Any printer compatible with your computer.
Browser	Javascript enabled web browser
Internet Service Provider (ISP)	An Internet connection. Examples of ISPs include AOL, MSN, Earthlink, Compuserve, etc.

#### (e) Accessing CM/ECF PACER.

(1) From the court's website, <www.cacb.uscourts.gov> select **E-Filing** (CM/ECF) to access the login screen.



(2) From the CM/ECF PACER page, select *Central District of California Document Filing System:* 

#### (f) <u>CM/ECF PACER Fees</u>.

The cost of CM/ECF PACER is \$0.10 per page, not to exceed the fee for 30 pages. For billing purposes, a page is defined as 54 lines per page (without HTML formatting). Images will be billed according to the number of pages scanned; therefore, one scanned page equals one billable page.

#### 5.4 **Teleconferencing**

- (a) Availability. A number of judges at the court accommodate counsel or other parties by making telephonic appearances available, within guidelines, for those unable to appear in the courtroom. To determine if a judge offers telephonic appearances and obtain specific telephonic appearance procedures, contact the appropriate courtroom deputy. (See Appendix A.)
- **Connection.** All remote parties are connected to the courtroom sound system, and their participation is recorded as part of the official court record.
- (c) <u>Procedures and Contact Information</u>. Some of the participating judges provide telephonic appearance procedures and contact information on the court's website, <www.cacb.uscourts.gov> -> Judges.
- (d) <u>Fees.</u> Users of telephonic appearance services are responsible for all expenses charged by vendors.

#### 5.5 Videoconferencing

- (a) Availability. Videoconferencing is provided by the court in every division to accommodate counsel or other parties that are unable to appear in the courtroom. Videoconferencing uses two-way audio and video monitors to connect parties between a courtroom and an off-site location.
- **Connection.** All remote parties are connected to the courtroom video system, and their participation is recorded as part of the official court record.

#### (c) <u>Procedures and Contact Information</u>.

(1) Obtain approval for scheduling a videoconference court hearing. Approval to use videoconferencing must be obtained to utilize the system. Contact the judge's courtroom deputy or law clerk to request approval for scheduling a videoconference hearing. See *Appendix A* for courtroom deputy/law clerk contact information.

- (2) <u>Test the videoconferencing equipment and connection</u>.
  - (A) A connection test between the off-site location and the court must be conducted before scheduling a hearing. The test will determine if equipment between the locations is compatible. It also allows the users to gain familiarity with the videoconferencing equipment and process.
  - (B) Contact the court's Audio Visual department at (213)894-2828 to schedule a test date or discuss technical issues. System compatibility must be confirmed before a hearing date is scheduled.
- (3) Schedule the videoconference hearing. Contact the judge's courtroom deputy to schedule the videoconference hearing. Be sure to inform the courtroom deputy that all videoconferencing requirements specified by the court's Courtroom Technology Specialist have been met. The courtroom deputy will provide the procedures and time frames for connecting to the hearing.
- (d) Fees. Ordinarily, the court will not charge a fee for the use of videoconferencing. However, if videoconferencing results in the imposition of charges on the judiciary, then the party seeking permission for videoconferencing may be required to pay those costs. Users of videoconference appearance services are responsible for all expenses charged by vendors.

#### (e) <u>Technical Specifications</u>.

- (1) Comply with the telecommunications industry standard H.320 specification for videoconferencing via the ISDN circuits.
- (2) Have a minimum of three BRI (Basic Rate Interface) circuits with a total circuit equivalent to 384Kbs bandwidth.
- (3) Connect using either of the following methods:
  - (A) Bonding 0 (using all six telephone numbers); or
  - (B) Bonding 1 (using one telephone number).
- (4) Have the capability of properly viewing all litigants attending and/or participating in the hearing.
- (5) Have a microphone system capable of properly picking up the voices of all participants.

#### 5.6 VCIS (Voice Case Information System)

#### (a) What is VCIS?

- (1) The Voice Case Information System (VCIS) enables the public to directly access the court's case management system from a touchtone telephone. This service is provided free of charge and is available 24 hours a day, 7 days week.
- (2) Case information is available approximately 24 hours after the case has been filed. A computer-synthesized voice relays the information to the caller. VCIS provides the following bankruptcy information:
  - (A) Case number
  - (B) Names of debtors
  - (C) Case filing date
  - (D) Case chapter
  - (E) Name, address, and telephone number of debtor's attorney
  - (F) Name of trustee
  - (G) Name of assigned judge
  - (H) Discharge and closed dates
  - (I) Case status
  - (J) Asset information
- **(b)** <u>Using VCIS</u>. Using a touch-tone telephone, dial the toll free number at (866) 222-8029 and follow the computer-synthesized voice prompts.

#### 5.7 Automated Telephone System

- (a) Recorded General Information. The court's automated telephone system (855) 460-9641, enables callers to access recorded general information about the court (see section 5. 6(c) of this manual). Callers may obtain:
  - (1) General information regarding filing, claims, motions, and adversary proceedings;
  - (2) Court locations;
  - (3) Information about incomplete and emergency filings;
  - (4) Court fees and Fee Acceptance Policy;
  - (5) Records and case status information;
  - (6) Tape and transcript information; and
  - (7) Calendar and hearing matter information.
- (b) Court's Call Center. The court has established a Call Center that can be reached at the toll free telephone number (855) 460-9641. The Call Center handles calls from the public for the court's Los Angeles, Riverside, Santa Ana, Northern, and San Fernando divisions. The Call Center provides automated access to commonly requested information such as how to obtain free or low cost legal assistance, court locations, attorney information, credit reporting and fraud, fee and check acceptance policy. The automated service is available 24 hours a day, 7 days a week. Call Center operators are available from 9:00 am to 4:00 pm, Monday through Friday, excluding federal holidays and other published court closures.
- (c) Online Chat. The court has an online chat feature that is available through the court's website, <a href="www.cacb.uscourts.gov">www.cacb.uscourts.gov</a>. Online chat operators answer the same types of questions as the court's Call Center and are available from 9:00 am to 4:00 pm, Monday through Friday, excluding federal holidays and other published court closures.

Forms (Official Bankruptcy Forms, Local Bankruptcy Rules Forms, Other Forms)

This Page Intentionally Left Blank

#### 6.1 Obtaining Copies of Forms

Official Bankruptcy Forms must be used to file and take action in bankruptcy cases. Local Bankruptcy Rules Forms must be used if mandated by the court in a bankruptcy case or proceeding pending in the United States Bankruptcy Court for the Central District of California. Mediation Forms and other court-approved forms may also be necessary for use during the course of some bankruptcy or adversary proceedings. Some judges also have forms for use in their cases that are listed on their webpage on the court's website under the *Judges* tab. All of these forms may be downloaded free of charge from the court's website at <*www.cacb.uscourts.gov> -> Forms*.

#### 6.2 Forms for Filing a Bankruptcy Case

A combination of different forms must be used to file a voluntary bankruptcy case, including a Voluntary Petition, schedules, and statements. Bankruptcy Petition Packages include basic instructions and all of the forms required to file a bankruptcy case under the three most common chapters of bankruptcy in the Central District of California: chapter 7, chapter 11, and chapter 13

#### 6.3 Local Bankruptcy Rules (LBR) Forms

LBR forms are approved by the Central District of California Bankruptcy Court. Each LBR form is numbered to correspond to a related LBR (e.g., F 3015-1.1 is related to LBR 3015-1).

### 6.4 <u>Mediation Forms</u>

Mediation forms have been approved for use in the Central District of California's Bankruptcy Mediation Program.

### 6.5 Official Bankruptcy Forms

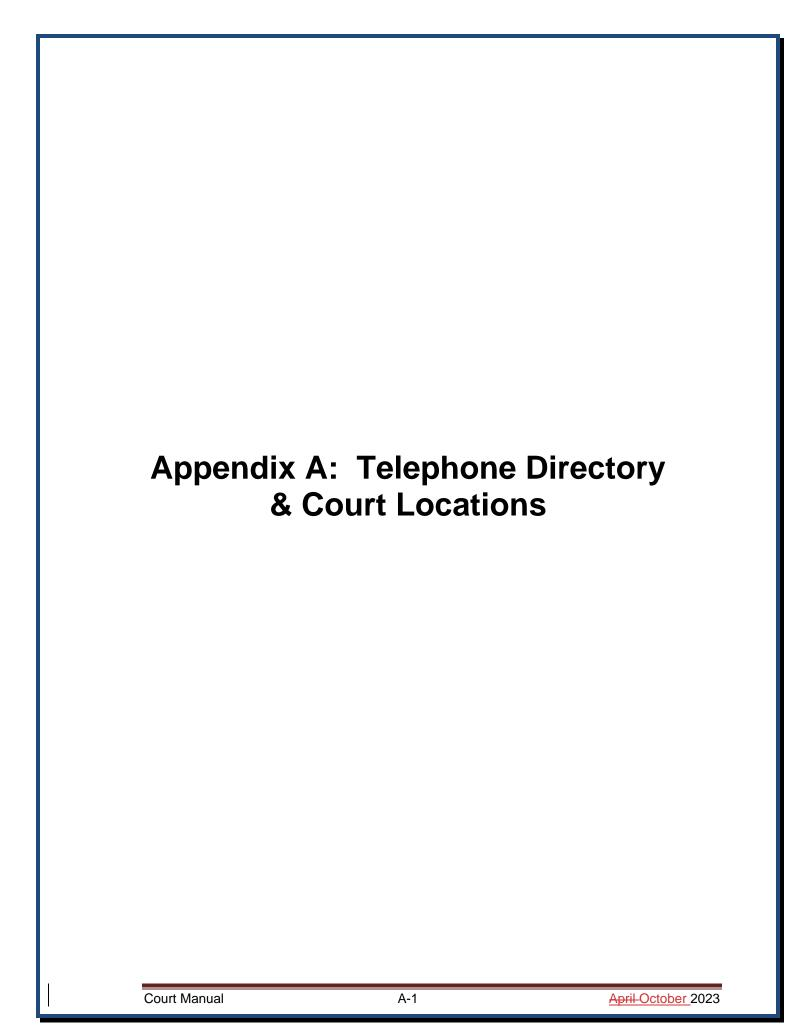
Official Bankruptcy Forms are approved by the Judicial Conference of the United States to file and take action in bankruptcy cases and adversary proceedings. For more information, such as instructions and committee notes, please visit the forms page on the United States Courts website at <www.uscourts.gov>.

#### 6.6 Other Forms

In addition to bankruptcy-related forms listed above, the Central District of California Bankruptcy Court has approved other forms for use in the administration of a case, or has modified Official Bankruptcy Forms.

#### 6.7 Proof of Claim Forms

Proof of Claim forms are often-used as Official Bankruptcy Forms that may be filed by creditors in a case. Creditors will be provided with a notice if and when a Proof of Claim should be filed in a case as well as the deadline for filing a Proof of Claim. Instructions are included on Proof of Claim forms.



This Page Intentionally Left Blank

# 1.0 United States Bankruptcy Court Central District of California

Edward R. Roybal Federal Building and Courthouse 255 East Temple Street Los Angeles, CA 90012

#### 1.1 <u>Clerk's Office Administration</u>

a.	Executive Management  Executive Officer/Clerk of Court  Executive Assistant to Executive Officer/Clerk of Court  Chief Deputy, Administration	(213) (213)	894-3354 894-1175
b.	ADA Officer: Senior Legal Analyst	(213)	894-8894
C.	CM/ECF Help Desk	(213)	894-2365
d.	Human Resources Receptionist		

2.0 Los Angeles Division
Edward R. Roybal Federal Building and Courthouse 255 East Temple Los Angeles, CA 90012

#### 2.1 Clerk's Office

	a.	General Information Automated Telephone System; Self-Calendaring Voice Case Information System (VCIS) 24-Hour Access	, ,
	b.	ADA Officer Senior Legal Analyst	(213) 894-8894
	c.	Operations Manager Supervisor (Bason, Bluebond, Brand, Klein, Kwan, Robles, Russell, Saltzman, and Zurzolo Teams)	, ,
	d.	Case Initiation (Intake and Records) Supervisor	(213) 894-6751
2.2	Judg	es, Chambers and Courtroom Services Staff	
2.2	Judg a.	es, Chambers and Courtroom Services Staff  Judge Sheri Bluebond (BB), Courtroom 1539 Chambers Law Clerk Law Clerk Courtroom Deputy Court Recorder Contact	(213) 894-8981 (213) 894-8982 (213) 894-3688

c.	Judge Julia W. Brand (WB), Courtroom 1375	
	Chambers	(213) 894-6080
	Law Clerk	
	Law Clerk	
	Courtroom Deputy	(213) 894-7341
	Court Recorder Contact	
<del>d.</del>	Judge Thomas B. Donovan (TD), (Recalled)	<del>(213) 894-3728</del>
e.d.	_Judge Sandra R. Klein (SK), Courtroom 1575	
<del>0.</del> <u>u.</u>	Chambers	(213) 804-7741
	Law Clerk	,
	Law Clerk	,
	Courtroom Deputy	
	Court Recorder Contact	
		, ,
<del>f.</del> e	<b>_Judge Robert N. Kwan</b> (RK), (Recalled) Courtroor	
	Chambers	` '
	Law Clerk	
	Courtroom Deputy(21	
	Court Recorder Contact	<del>(213) 894-1267</del>
g.	Judge Ernest M. Robles (ER), Courtroom 1568	
3	Chambers	(213) 894-1522
	Law Clerk	,
	Law Clerk	,
	Courtroom Deputy	
	Court Recorder Contact	
h f	Judgo Parry Puccell (PP) Courtroom 1669	
H-1.	_Judge Barry Russell (BR), Courtroom 1668 Chambers	(242) 204 6004
	Law Clerk	
	Law Clerk	•
	Courtroom Deputy	,
	Court Recorder Contact	` '
	Court recoorder Cornact	(210) 001 0011
<del>i.</del> g.	_Judge Deborah J. Saltzman (DS) Courtroom 1639	
	Chambers	
	Law Clerk	
	Law Clerk	
	Courtroom Deputy	
	Court Recorder Contact	(213) 894-1539

j.h. Judge Vincent P. Z	urzolo (VZ), Courtroom 1368
Chambers	(213) 894-3755
Law Clerk	(213) 894-3721
	(213) 894-3635
	(213) 894-5855
	ct(213) 894-4857

#### 3.0 Riverside Division

3420 Twelfth Street, Room 125 Riverside, CA 92501-3819

#### 3.1 Clerk's Office

	a.	General Information Automated Telephone System; Self-Calendaring Voice Case Information System (VCIS) 24-Hour Access	, ,
	b.	Administration Operations Manager Operations Supervisor	
	C.	Case Initiation (Intake and Records) Operations Supervisor	(951)774-1101
	d.	ADA Officer Senior Legal Analyst	(213) 894-8894
3.2	Judg	es, Chambers, and Courtroom Services Staff	
	a.	Judge Scott C. Clarkson (SC), Video Court Roor Chambers Law Clerk Law Clerk Courtroom Deputy Court Recorder Contact	(714) 338-5460 (714) 338-5463 (714) 338-5461 (951) 774-1097
	b.	Judge Mark D. Houle (MH), Courtroom 303301 Chambers Law Clerk Law Clerk Courtroom Deputy Court Recorder Contact	(951) 774-1022 (951) 774-1023 (951) 774-1085
	C.	Judge Wayne Johnson (WJ), Courtroom 304 Chambers Judicial Assistant Law Clerk Courtroom Deputy Court Recorder Contact	(951) 774-1031 (951) 774-1028 (951) 774-1098

<del>d.</del> —	Judge Mark S. Wallace (MW), Video Court Room 225			
	Chambers			
	Law Clerk	,		
	Law Clerk	(714) 338-5473		
	Courtroom Deputy	,		
	Court Recorder Contact	. ,		
d.	Reyes Bordeaux, Magdalena			
	Chambers	(951) 774-1043		
	Law Clerk			
	Law Clerk			
	Courtroom Deputy			
	Court Recorder Contact	•		
		· · · · · · · · · · · · · · · · · · ·		
e.	Judge Scott H. Yun (SY), Courtroom 302			
•-	Chambers	(951) 774-1026		
	Law Clerk	, ,		
	Law Clerk	,		
	Courtroom Deputy	, ,		
	Court Recorder Contact			

## 4.0 Santa Ana Division

411 West Fourth Street, Suite 2030 Santa Ana, CA 92701-4593

## 4.1 Clerk's Office

	a.	General Information Automated Telephone System; Self-Calendaring Voice Case Information System (VCIS) 24-Hour Access	, ,	
	b.	Administration Operations Manager Operations Supervisor Courtroom Technology Specialist (Videoconferencing)	.(714)	338-5390
	C.	Case Initiation (Intake and Records) Operations Team Leader	.(714)	338-5332
	d.	ADA Officer Senior Legal Analyst	.(213)	894-8894
4.2	Judg	es, Chambers and Courtroom Services Staff		
4.2	Judg a.	es, Chambers and Courtroom Services Staff  Chief Judge Theodor C. Albert (TA), Courtroom 5E Chambers Judicial Assistant Law Clerk Courtroom Deputy Court Recorder Contact	.(714) .(714) .(714) .(714)	338-5431 338-5432 338-5304

	Judge Erithe A. Smith (ES), (Recalled) Co	urtroom 5A
	Chambers	(714) 338-5440
	Judicial Assistant	
	Law Clerk	
	Courtroom Deputy	
	Court Recorder Contact	(714) 338- <del>5360</del> 5367
<del>d.</del> —	Judge Mark S. Wallace (MW), Courtroom (	<del>3C</del>
<del>d.</del>	Judge Mark S. Wallace (MW), Courtroom (	<del>6C</del> (714) 338-5470
<del>d.</del> —	Chambers	<del>(714) 338-5470</del>
<del>d.</del> —	Chambers Law Clerk	(714) 338-5470 (714) 338-5471
<del>d.</del>	Chambers	(714) 338-5470 (714) 338-5471 (714) 338-5473

## 5.0 Northern Division

1415 State Street Santa Barbara, CA 93101-2511

## 5.1 Clerk's Office

	a.	General Information Automated Telephone System; Self-Calendaring Voice Case Information System (VCIS) 24-Hour Access	, ,
	b.	Administration Operations Manager	(805) 884-4885
	C.	Case Initiation (Intake and Records) Operations Manager	(805) 884-4885
	d.	ADA Officer Senior Legal Analyst	(213) 894-8894
5.2	Judg	es, Chambers, and Courtroom Services Staff	
	a.	Judge Martin R. Barash (MB), Courtroom 202 Chambers Law Clerk Law Clerk Calendar Contact Court Recorder Contact	(818) 587-2837 (818) 587-2823 (805) 884-4884
	b.	Judge Ronald A. Clifford (RC), Courtroom 201 Chambers Law Clerk Law Clerk Court Recorder Contact	.(805) 884-4861 .(805) 884-4868
	<del>b.</del> c		(213) 894-3021 (213) 894-3022 (213) 894-3004 (805) 884-4860 (805) 884-4873

# 6.0 San Fernando Valley Division

21041 Burbank Boulevard Woodland Hills, CA 91367-6603

## 6.1 Clerk's Office

	a.	General Information Automated Telephone System; Self-Calendaring. Voice Case Information System (VCIS) 24-Hour Access	,
	b.	Administration Operations Manager Operations Team Leader	
	C.	Case Initiation (Intake and Records) Operations Team Leader	(818) 587-2833
	d.	ADA Officer Senior Legal Analyst	(213) 894-8894
6.2	Judg	es, Chambers and Courtroom Services Staf	f
	a.	Judge Alan M. Ahart (AA), (Recalled)	(818) 587-2821
	b.	Judge Martin R. Barash (MB), Courtroom 30 Chambers Law Clerk Law Clerk Courtroom Deputy Court Recorder Contact	(818) 587-2836 (818) 587-2837 (818) 587-2838 (818) 587-2821
	C.	Judge Victoria S. Kaufman (VK), Courtroom Chambers Law Clerk Law Clerk Courtroom Deputy Court Recorder Contact	(818) 587-2823 (818) 587-2823 (818) 587-2826 (818) 587-2850
	d.	Judge Geraldine Mund (GM), (Recalled) Chambers Law Clerk	,

e.	Judge Deborah J. Saltzman (DS)	
	Chambers (LA)	(213) 894-3021
	Law Clerk.`	
	Law Clerk	(213) 894-3004
	Courtroom Deputy	(213) 894-0995
	Court Recorder Contact	(213) 894-1539
		,
f.	Chief-Judge Maureen A. Tighe (M	IT), (Recalled) Courtroom 302
f.		, · · · · · · · · · · · · · · · · · · ·
f.	Chief-Judge Maureen A. Tighe (M	(818) 587-2806
f.	Chief Judge Maureen A. Tighe (M Chambers Law Clerk	(818) 587-2806 (818) 587-2806
f.	Chief Judge Maureen A. Tighe (M Chambers	

Appendix B: Areas Served by the Central District of California

## 1.0 Areas served by the Central District of California

- **1.1 Determining the Division for Filing a Bankruptcy Case.** Enter the zip code of the debtor's street address (not P.O. box) in the search feature of the court's website <www.cacb.uscourts.gov> -> Court Locator to determine the division for filing a bankruptcy case in the Central District of California.
- **1.2** Los Angeles Division. Los Angeles County, except for the zip codes served by the Northern and San Fernando Valley Divisions. (See section 1.5.)
- **1.3** Riverside Division. San Bernardino and Riverside Counties.
- **1.4 Santa Ana Division**. Orange County.
- 1.5 Northern Division. Santa Barbara, San Luis Obispo Counties and most of Ventura County and a small portion of Los Angeles County. The cities of Simi Valley, Thousand Oaks, Westlake Village, Newbury Park, and Malibu are served by the Northern Division, regardless of whether the cities or zip codes are in Los Angeles County or Ventura County.
- **1.6 San Fernando Valley Division**. The northwest portion of Los Angeles County and a small portion of Ventura County (see sections 1.6a and b for specific information about communities and zip codes served by the San Fernando Valley Division).

The following communities are served by the San Fernando Valley a. Division:

Agoura Hills	Northridge	Sylmar
Calabasas	Oak Park	Tarzana
Canoga Park	Pacoima	Toluca Lake
Chatsworth	Palmdale <sup>1</sup>	Topanga
Edwards	Panorama City	Universal City
Encino	Reseda	Valley Village
Granada Hills	San Fernando	Valyermo
Lancaster <sup>2</sup>	Santa Clarita <sup>3</sup>	Van Nuys
Lebec	Sherman Oaks	West Hills
Mission Hills	Studio City	Winnetka
North Hills	Sun Valley	Woodland Hills
North Hollywood		

Only for communities with zip codes 93599
 Only for communities with zip codes 93584, 93586
 Only for communities with zip codes 91383

b. The San Fernando Valley Division communities with the following zip codes:

90290	91330	91365	91407	91603
91301	91331	91367	91408	91604
91302	91333	91371	91409	91605
91303	91334	91372	91410	91606
91304	91335	91376	91411	91607
91305	91337	91377	91412	91608
91306	91340	91383	91413	91609
91307	91341	91388	91416	91610
91308	91342	91392	91423	91611
91309	91343	91394	91426	91612
91311	91344	91395	91436	91614
91312	91345	91396	91470	91615
91313	91346	91399	91482	91616
91316	91352	91401	91495	91617
91324	91353	91402	91496	91618
91325	91356	91403	91497	93093
91326	91357	91404	91499	93584
91327	91363	91405	91601	93586
91328	91364	91406	91602	93599
91329				

**Appendix C: Information about Assigned Trustee & U.S. Trustee** 

#### 1.0 United States Trustee Information

- 1.1 The Office of the United States Trustee is an Executive Branch agency of the Department of Justice. Its responsibilities include monitoring the administration of bankruptcy cases and detecting bankruptcy fraud.
- 1.2 It is also responsible for appointing interim trustees (from a previously appointed panel of private individuals) to administer chapter 7 cases, lending support to and overseeing the Debtor in Possession in chapter 11 cases, and appointing standing trustees in chapter 13 cases.
- **1.3** See *Appendix D* for U. S. Trustee service addresses as required by FRBP 5003(e) and Local Bankruptcy Rule 2002-2(a)(4).
- **1.4** The locations and telephone numbers of the Office of the United States Trustee for the Central District of California are:

Division Served	Location and Telephone Number
Los Angeles	915 Wilshire Blvd, Suite 1850 Los Angeles, CA 90017 (213) 894-6811
Riverside	3801 University Avenue, Suite 720 Riverside, CA 92501 (951) 276-6990
Santa Ana	411 West Fourth Street, Suite 7160 Santa Ana, CA 92701 (714) 338-3400
Northern	1415 State Street, Suite 148 Santa Barbara, CA 93101 (805) 957-4100
San Fernando Valley	915 Wilshire Blvd, Suite 1850 Los Angeles, CA 90017 (213) 894-6811

**1.5** For additional information regarding either the trustee program or individual trustees, contact the Office of the United States Trustee at:

United States Trustee 915 Wilshire Boulevard, Suite 1850 Los Angeles, CA 90017 (213) 894-6811 **1.6** The locations of the trustee meeting rooms used for §341(a) meetings and other trustee matters are:

Division Served	Meetin	g Room Location
Los Angeles	915 Wilshire Blvd. 10 <sup>th</sup> Floor Los Angeles, CA 90017	
Riverside	3801 University Avenue Suite 100 Riverside, CA 92501	
Santa Ana	411 West Fourth Street Santa Ana, CA 92701	Chapter 7: 3 <sup>rd</sup> Floor, Room 3110 Chapter 11: 1 <sup>st</sup> Floor, Room 1159 Chapter 13: 1 <sup>st</sup> Floor, Room 1154
Northern	1415 State Street, Suite 148 Santa Barbara, CA 93101	
San Fernando Valley	21041 Burbank Blvd. Suite 101 Woodland Hills, CA 91367	

# 2.0 List of Interim and Standing Trustees

If a case trustee has been assigned to a bankruptcy case, the trustee's name and contact information will be identified on page one of the case docket. For more information about case trustees and the United States trustee, please visit the U.S. Trustee website at <a href="http://www.usdoj.gov.ust/r16">http://www.usdoj.gov.ust/r16</a>.

#### 3.0 United States Trustee Guidelines and Forms

For information concerning United States Trustee local guidelines and forms, please visit the U.S. Trustee's website at <a href="www.justice.gov/ust/eo/rules/regulations/guidelines/index.htm">www.justice.gov/ust/eo/rules/regulations/guidelines/index.htm</a>.

## 4.0 Guidelines for Trustee Change of Address

- **4.1** When a trustee changes their address, the Court requires a letter from the trustee as follows:
  - (a) letter must be on the trustee's stationery signed by the trustee
  - (b) specify new address
  - (c) specify effective date of the new address
  - (d) specify any changes to telephone or fax numbers
  - (e) address the letter to:

Kathleen J. Campbell, Executive Officer/Clerk of Court Edward R. Roybal Federal Building and U.S. Courthouse 255 East Temple Street Los Angeles, CA 90012

- **4.2** To expedite processing of the change of address, email the signed letter to the ECF Support Desk at ecf\_support@cacb.uscourts.gov.
- **4.3** Upon receipt, the Clerk's Office will update the trustee's CM/ECF Trustee Profile and the information used by the Court's Fiscal Department.
- **4.4** A change of address by the trustee must also be made at the following non-court related entities by contacting them directly:
  - (a) BNC (Bankruptcy Noticing Center) -- call (877) 837-3424 for details.
  - (b) PACER -- go to <a href="https://www.pacer.gov">www.pacer.gov</a> then select Manage My Account.

For questions, please contact the ECF Support Desk at 213-894-2365, or send an email to ecf\_support@cacb.uscourts.gov.

Appendix D: Register of Federal & State Government Unit Addresses [FRBP 5003(e)]

## 1.0 Federal Rules of Bankruptcy Procedure 5003(e)

Pursuant to Federal Rules of Bankruptcy Procedure 5003(e), federal and state agencies may file a statement with the court designating their mailing addresses. See Local Bankruptcy Rule 2002-2 for related noticing requirements.

## 2.0 Federal Agencies

#### 2.1 Internal Revenue Service (IRS)

Internal Revenue Service P.O. Box 7346 Philadelphia, PA 19101-7346

#### 2.2 Securities Exchange Commission

U.S. Securities and Exchange Commission Attn: Bankruptcy Counsel 444 South Flower Street, Suite 900 Los Angeles, CA 90071-9591

#### 2.3 Social Security Administration

Office of the General Counsel Office of Program Litigation Attn: Bankruptcy 6401 Security Boulevard Baltimore, MD 21235

#### 2.4 United States Trustee

- a. **Electronic Notice and Service.** The Office of the United States Trustee consented to electronic notice and service of documents. Therefore, service of documents by U.S. mail is not necessary in cases where a Notice of Electronic Filing is generated upon filing a document with the court electronically in CM/ECF.
- b. **Notice and Service by U.S. Mail**. When service by U.S. mail is necessary, papers must be served on the Office of the United States Trustee at the following addresses:

1. Papers in All Cases and Proceedings Assigned to Los Angeles Judges:

United States Trustee 915 Wilshire Blvd., Suite 1850 Los Angeles, CA 90017

2. Papers in All Cases and Proceedings Assigned to Santa Ana Division Judges:

United States Trustee 411 West Fourth Street, Suite 7160 Santa Ana, CA 92701

3. Papers in All Cases and Proceedings Assigned to Riverside Division Judges:

United States Trustee 3801 University Avenue, Suite 720 Riverside, CA 92501

4. Papers in All Cases and Proceedings Assigned to Northern Division and San Fernando Valley Judges:

United States Trustee 915 Wilshire Blvd., Suite 1850 Los Angeles, CA 90017

- **2.5 United States Attorney**. In contested matters and adversary proceedings involving the United States, the United States Attorney and Attorney General shall be served at the following addresses:
  - a. Civil Process Clerk

United States Attorney's Office Federal Building, Room 7516 300 North Los Angeles Street Los Angeles, CA 90012

#### b. **Attorney General**

United States Department of Justice Ben Franklin Station P. O. Box 683 Washington, DC 20044

**2.6 United States Small Business Administration (SBA)**. Send notices to the SBA at the following address in bankruptcy cases where the SBA is a creditor (<u>do not</u> send notices to the SBA if the SBA is not a creditor).

U.S. Small Business Administration Office of General Counsel 312 North Spring Street, 5<sup>th</sup> Floor Los Angeles, CA 90012

## 3.0 State Agencies

#### 3.1 State of California Employment Development Department

Employment Development Department Bankruptcy Group MIC 92E P. O. Box 826880 Sacramento, CA 94280-0001

#### 3.2 State of California Franchise Tax Board

#### a. Service of Adversary Proceedings:

Franchise Tax Board Chief Counsel c/o General Counsel Section P.O. Box 1720, MS: A-260 Rancho Cordova, CA 95741-1720

b. Bankruptcy Code Section 505 Requests and All Other Service and Notices:

Franchise Tax Board Bankruptcy Section, MS: A-340 P. O. Box 2952 Sacramento, CA 95812-2952

# 3.3 State of California Board of Equalization California Department of Tax and Fee Administration

#### a. Service of Adversary Proceedings:

Executive Director

State Board of Equalization California Department of Tax and Fee Administration

450 N Street, MIC: 73 104

Sacramento, CA 95814-0<del>073</del>104

#### b. Bankruptcy Code Section 505 Requests:

State Board of Equalization California Department of Tax and Fee Administration

Special Operations Bankruptcy Team Collection Support Bureau -

Bankruptcy, MIC: 74 P.O. Box 942879

Sacramento, CA 94279-0074

#### c. All Other Service and Bankruptcy Notices:

State Board of Equalization California Department of Tax and Fee Administration

Account Information Group, MIC: 29

P.O. Box 942879

Sacramento, CA 94279-0029

# 4.0 Los Angeles County Treasurer and Tax Collector

4.1 Los Angeles County Tax Collector. The methods of making tax payments in Los Angeles County are set forth in the Tax Collector's web site at: <a href="http://ttc.lacounty.gov">http://ttc.lacounty.gov</a>. Moreover, any taxpayer and/or bankruptcy counsel with questions on how to make tax payments may call 1(888) 807-2111. The correct and proper address to serve the Los Angeles County Tax Collector is:

Los Angeles County Tax Collector P. O. Box 54110 Los Angeles, CA 90054-0110

Appendix E: Law Library Locations

# 1.0 <u>Law Libraries</u>

- **1.1** Law libraries are located throughout the Central District.
- **1.2** At the time of publication, the location and hours of operation are as follows:

County	Location and Telephone Number	Hours of Operation
Los Angeles	Court of Appeals Law Library 125 South Grand Avenue Pasadena, CA 91105 (626) 229-7192	Monday – Friday, 8:30 a.m 5:00 p.m.
	Edward R. Roybal Federal Building 255 East Temple Street Room 680 (6 <sup>th</sup> Floor) Los Angeles, CA 90012 (213) 894-8900	Monday – Friday, 8:30 a.m. – 4:30 p.m.
	Los Angeles County Law Library 301 West First Street Los Angeles, CA 90012 (213) 629-3531	Monday – Friday, 8:30 a.m. – 6:00 p.m. Saturday, 9:00 a.m. – 5:00 p.m.
Riverside	Riverside County Law Library 3989 Lemon Street Riverside, CA 92501-3674 (951) 275-6390	Monday – Thursday, 8:00 a.m. – 7:00 p.m. Friday, 8:00 a.m. – 5:00 p.m. Saturday, 9:00 a.m. – 1:00 p.m.
San Bernardino	San Bernardino County Law Library 402 North "D" Street San Bernardino, CA 92401 (909) 885-3020	Monday – Thursday, 8:30 a.m. – 7:00 p.m. Friday, 8:30 a.m. – 5:00 p.m. Saturday, 9:00 a.m. – 3:00 p.m.
San Luis Obispo	San Luis Obispo County Law Library County Government Center 1050 Monterey Street, Room 125 San Luis Obispo, CA 93408 (805) 781-5855	Monday – Friday, 8:30 a.m. – 4:30 p.m. Saturday, 10:00 a.m. – 3:00 p.m.

Santa Ana	Orange Law Library Civic Center Plaza 515 North Flower Street, Building #32 Santa Ana, CA 92703 (714) 834-3397	Monday – Thursday, 8:00 a.m. – 8:00 p.m. Friday, 8:00 a.m. – 6:00 p.m. Saturday, 9:00 a.m. – 6:00 p.m.
	Santa Ana Law Library Ronald Reagan Federal Building and U.S. Courthouse 411 West Fourth Street, Room 1075 Santa Ana, CA 92701	Monday – Tuesday, 10:00 a.m. – 4:00 p.m. Wednesday – Friday, 9:00 a.m. – 4:00 p.m.
Santa Barbara	Santa Barbara County Courthouse 1100 Anacapa Street Santa Barbara, CA 93101 (805) 568-2296	Monday – Friday, 8:00 a.m. – 5:00 p.m. Saturday, 12:00 p.m. – 4:45 p.m.
Ventura	Ventura County Law Library Government Center, Hall of Justice 800 South Victoria Avenue First Floor Ventura, CA 93009 (805) 642-8982	Tuesday - Wednesday, 8:00 a.m. – 8:00 p.m. Friday, 8:00 a.m. – 5:00 p.m. Saturday, 9:00 a.m. – 4:00 p.m.

Appendix F: Serving Judge's **Copy of Documents** 

## 1.0 What is a Judge's Copy? [LBR 5005-2(d)]

- **1.1 General Rule**. Local Bankruptcy Rule 5005-2(d) requires that a copy of every document filed must be served on the judge who presides over the bankruptcy case or adversary proceeding.
- **1.2 Assembling a Judge's Copy**. A judge's copy must comply with **ALL** of the following:
  - (a) One Copy. Do not send multiples copies of the same document.
  - (b) <u>Stapled or Bound</u>. Judge's copies must be stapled or securely bound, so that all pages are bound together. The clerk's office will not be scanning a judge's copy.
  - (c) <u>Tabs for All Exhibits and Declarations</u>. Insert a separate tab to identify each declaration and each separate authenticated exhibit. The goal is for the court to be able to quickly and easily reference all of the information you want the court to read.
  - (d) **Document has already been filed**.
    - (1) Notice of Electronic Filing. If the document was filed electronically via CM/ECF, the NEF must be attached to either the front or back of the judge's copy.
    - (2) <u>Filed Stamp on First Page</u>. If the document was filed at the intake window, the judge's copy must have a "Filed" stamp at the top right of the first page of the document.
  - (e) <u>Notice of Electronic Filing</u>. Attach the NEF to the back or to the front of the judge's copy. The goal is to show the court that the document has been filed electronically.
  - (f) <u>Sent Directly to the Judge</u>. Deliver the judge's copy to the address in the chart in section 4.0 below. Do not send a judge's copy to the clerk's office.
  - (g) <u>Sent Promptly</u>. Promptly deliver the judge's copy according to the deadlines in the chart in section 4.0 below. The goal is to promptly get your document to the court so that your request can be acted upon in a timely manner.

## 2.0 Which Filed Documents Require a Judge's Copy?

- **2.1 Serve a Judge's Copy**. The following types of documents must be served upon the judge as these are documents that will assist the judge in making a ruling or entering an order. Examples are:
  - (a) **Documents to Request a Hearing**.
    - (1) <u>LBR 9075-1(b)</u>. Any document filed seeking a hearing set on an emergency or shortened notice basis.
       [See *LBR forms* F 9075-1.1.APP.SHORT.NOTICE and F 9075-1.1.ORDER.SHORT.NOTICE.]
    - (2) <u>LBR 9013-1(o)(4)</u>. Any response requesting a hearing on a motion, application or notice that was filed using the "Opportunity to Request a Hearing" procedure. [See *LBR form* **F 9013-1.3.OPPOSITION.REQ.HEARING.**]
  - (b) <u>Documents Related to a Hearing on Calendar</u>. Any motion, response, reply, declaration, exhibits or stipulation that affects or resolves a matter on which a hearing has already been scheduled.
  - (c) <u>Documents to Request a Ruling Without a Hearing.</u>
    - (1) <u>LBR 9037-1(a)</u>. Motion for Protective Order to Restrict Access to Filed Documents Containing Personal Data Identifiers.
      [See *LBR form* **F 9037-1.1.MOTION.RESTRICT.PERS.ID**.]
    - (2) <u>LBR 3015-1(q)(2)</u>. Debtor's Notice of Conversion of Bankruptcy Case from Chapter 13 to 7. [See *LBR form* **F 3015-1.21.NOTICE.CONVERT.CH13.**]
    - (3) <u>LBR 3015-1(o)</u>. Declaration Re: Entry of Order Without Hearing Pursuant to LBR 9013-1(o). [See *LBR form* **F 9013-1.2.NO.HEARING.DEC.**]
    - (4) <u>LBR 4001-1(h)</u>. Debtor's Application for Order Confirming that Loan Modification Discussion Will Not Violate Stay. [See *LBR form* **F 4001-1.6.DEBTOR.APP.LOAN.MOD.**]

- (5) <u>LBR 5010-1</u>. Any motion to reopen a bankruptcy case or adversary proceeding. When this involves extending time to file debtor's certification of completion of financial management course.

  [See LBR form F 5010-1.1.MOTION.REOPEN.CERT.]
- (6) <u>LBR 9013-1(m)</u>. Motion to request continuance of a hearing.
- (7) <u>LBR 9013-1(o)(3)</u>. Declaration of service of motion and lack of opposition and request for hearing. The motion or application to be ruled upon must be attached as an exhibit. [See *LBR form* **F 9013-1.2.NO.HEARING.DEC.**]
- (8) <u>LBR 9013-1(p)</u>. Motion, with supporting documents, to be ruled upon without a hearing under LBR 9013-1(p).
- (9) <u>LBR 9013-1(q)</u>. Motion, with supporting documents, to be ruled upon without a hearing under LBR 9013-1(q).
- (d) <u>Documents to Commence or Resolve an Adversary Proceeding</u>. Any documents filed in an adversary proceeding, including the complaint, summons, responsive pleadings, status reports, pretrial stipulation, trial documents, stipulated judgments, etc.
- (e) Notice of Lodgment of Proposed Order or Judgment. These documents are filed when the proposed order or judgment relates to a motion or other request for relief that was opposed, or the parties stipulated to the terms of the order or judgment. [See LBR 9021-1(b) and Court Manual section 4.2. For bankruptcy cases, see LBR form F 9021-1.2.BK.NOTICE.LODGMENT, and for adversary proceedings, F 9021-1.2.ADV.NOTICE.LODGMENT.]
- (f) <u>Chapter 11 Case Commencement Documents</u>. Many judges need a judge's copy. Refer to the court's website to see if your judge does.
- (g) Other United States trustee documents ONLY NEEDED by certain judges. These are documents such as interim statements and operating reports. Check the judge's section of the court's website to verify.

- 2.2 Don't Serve a Judge's Copy. The following filed documents do not need to be served upon a judge, mainly because these documents do not assist a judge in making a ruling or entering an order. This is not an exhaustive list. Instead it is a list of documents that are often mistakenly served on the judge. The best practice is to see if a document is listed in the "Serve a judge's copy" section above, or see if the judge's section of the court's website indicates that it is needed. If you don't see your document identified in either of these locations, don't send it to the judge.
  - (a) <u>Case Commencement Documents Chapter 7, 12, and 13</u>.
    - (1) Chapter 7, 12, and 13 cases. Case commencement documents for voluntary chapter 7, 12 and 13 cases, including amended case commencement documents. [These include all documents identified in Court Manual sections 2.1(b), 2.1(e) and 2.1(f).]
  - **Proofs of Claim**. Proofs of claim filed in any bankruptcy case are not needed, regardless of chapter.
  - (c) Non-hearing Motion When the Response Deadline Has Not Passed. Please wait until the response deadline has passed without any response or request for a hearing. THEN, file the declaration of service and non-response or request for a hearing, attach the motion as an exhibit and service this as a judge's copy.
    - (1) <u>Chapter 13</u>. Motions/applications filed under LBR 3015-1(w).
    - (2) Other Non-hearing Motions/Applications. This includes any motion/application filed under LBR 9013-1(o), or any motion/application which, under Local Bankruptcy Rules may be filed with a similar notice and opportunity procedure.
  - (d) <u>Documents Intended Only for the United States Trustee</u>. A judge's copy is generally not needed of interim statements and operating reports required by the United States trustee in chapter 11 cases per LBR 2015-2(c). Check the judge's section of the court's website to see if these are needed.
  - (e) <u>Lodged Orders Upload or LOU Receipts</u>. As judges are being served with a Notice of Lodgment (NOL) when one is filed, you do not need to provide the judge with an additional copy of an order at the time it is uploaded through LOU or with a copy of the associated upload receipt.

(f) <u>Local Forms, National Forms and Other Forms</u>. A judge's copy is not needed of the following Local Bankruptcy Rules Forms, National Forms and Other Forms:

LOCAL BANKRUPTCY RULES (LBR) FORMS		
F2091-1.SUBSTITUTION.ATTY	Substitution of Attorney	
F3001-1.NOTICE.TRANSFER.CLAIM	Notice of Transfer of Claim Pursuant to FRBP 3001(e)	
F3007-1.2.NOTICE.REQ.CLAIM	Notice of Trustee's/Debtor's Request for a Copy of Proof of Claim	
F 3015-1.7.RARA	Rights and Responsibilities Agreement Between Chapter 13 Debtors and Their Attorneys	

NATIONAL FORMS	
Official Form 423	Certification About a Financial Management Course

OTHER FORMS	
Abstract of Judgment	
Certification of Judgment for Registration in Another District	
Change of Address	
Notice of Continuance of §341(a) Meeting of Creditors	
Request for Special Notice	
Writ of Execution	

## 3.0 Proof of Service of Judge's Copy of Documents [LBR 5005-2(d)]

- 3.1 The Proof of Service of Document must indicate the date and manner in which the judge was served, and must be on Local Bankruptcy Rules (LBR) form F 9013-3.1.PROOF.SERVICE unless the Proof of Service of Document has been included in the LBR form being used.
- 3.2 Judge's name on Proof of Service.

### Should I Put the Judge's Name on the Proof of Service?

**YES** - Use mandatory LBR Form **F 9013-3.1.PROOF.SERVICE** unless the "Proof of Service of Document" has been included in the LBR form being filed.

The judge will be in either:

- \* Category 2. "Served by United States mail" or
- \* Category 3. "Served by Personal Delivery or Overnight Mail"

#### 4.0 Deadline, Method, and Address to Serve the Judge

Consult the following charts to determine the deadline, the method, and address to serve the judge.

#### 4.1 Deadline and Method

## What is the Deadline for Serving the Judge's Copy? What Methods Can I Use to Serve the Judge?

If the document relates to a hearing, and the hearing is 14 days <u>or more</u> after the document is filed:

The document must be served on the judge no later than 24 hours after the document is filed, by personal delivery, overnight mail, or United States mail.

If the document relates to a hearing, and the hearing is <u>fewer than</u> 14 days after the document is filed:

The document must be served on the judge no later than 24 hours after the document is filed, by personal delivery or overnight mail.

In no event shall the document arrive in chambers later than 2 court days prior to the hearing.

#### If the document is **NOT** related to a hearing

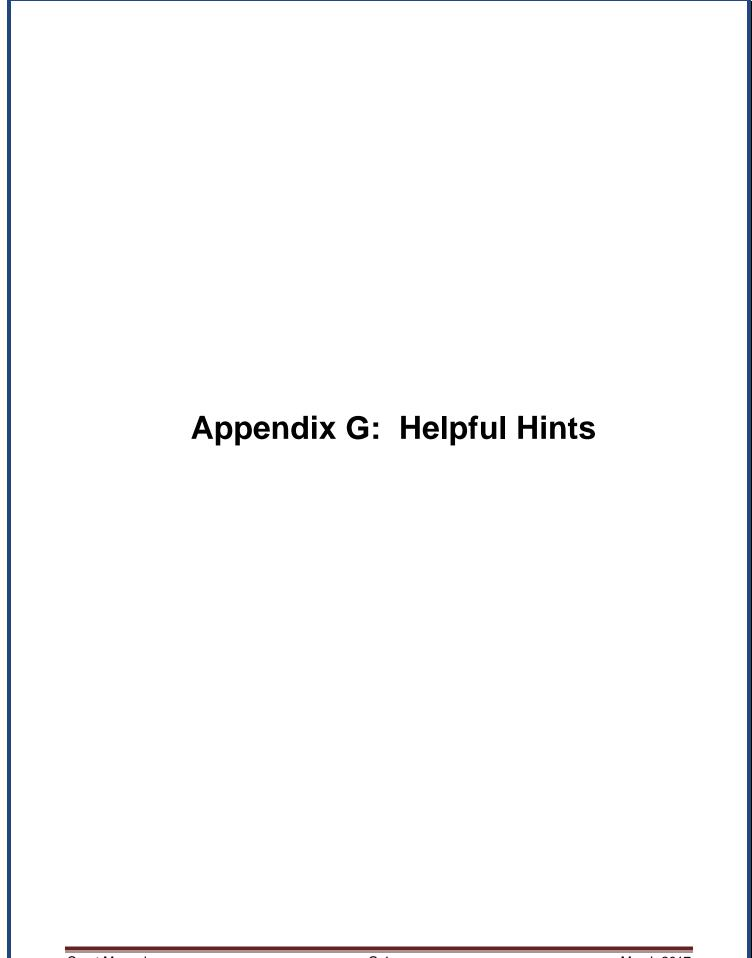
The document must be served on the judge no later than 24 hours after the document is filed, by personal delivery, overnight mail or United States mail.

#### If the document is filed pursuant to LBR 9075-1

The document must be served on the judge by personal delivery or overnight mail as soon as is practicable, but no later than 24 hours after the document is filed.

### 4.2 Judge's Address

At What Address do I Deliver the Judge's Copy?				
Division & Mailing Address	Judge Name	Suite# for Regular or Overnight Mail	Location for Personal Delivery	
	Neil W. Bason	1552	Bin outside of Suite 1552	
	Sheri Bluebond	1534	Bin outside of Suite 1534	
LOS ANGELES	Julia W. Brand	1382	Bin outside of Suite 1382	
<b>DIVISION</b> U.S. Bankruptcy Court	Sandra R. Klein	1582	Bin outside of Suite 1582	
Roybal Federal Building	Robert N. Kwan	1682	Bin outside of Suite 1682	
255 E. Temple Street Los Angeles, CA 90012	Barry Russell	1660	Bin outside of Suite 1660	
	Deborah J. Saltzman	1634	Bin outside of Suite 1634	
	Vincent P. Zurzolo	1360	Bin outside of Suite 1360	
	Scott C. Clarkson	Use Judge	Clarkson's Santa Ana Division address	
	Mark D. Houle	325	Bin outside of Courtroom 301	
RIVERSIDE DIVISION U.S. Bankruptcy Court	Wayne Johnson	385	Bin outside of Courtroom 304	
3420 Twelfth Street Riverside, CA 92501	Magdalena Reyes Bordeaux		Bin outside of Courtroom 303	
1111010100, 071 02001	Mark S. Wallace	Use Judge Wallace's Santa Ana Division address		
	Scott H. Yun	345	Bin outside of Courtroom 302	
SANTA ANA DIVISION	Theodor C. Albert	5085	Bins for each judge by 5 <sup>th</sup> floor elevators	
U.S. Bankruptcy Court	Scott C. Clarkson	5130		
Ronald Reagan Federal	Erithe A. Smith	5040	cievators	
Building 411 W. Fourth Street	Mark S. Wallace	<del>6135</del>	Judge Wallace's mail slot by 6th floor elevators	
Santa Ana, CA 92701	Mark D. Houle	Use Judge	Houle's Riverside Division address	
	Alan M. Ahart	216D		
SAN FERNANDO	Martin R. Barash	342	Bins on 1st floor outside entry to the	
VALLEY DIVISION	Victoria S. Kaufman	354	Intake Section	
U.S. Bankruptcy Court 21041 Burbank Blvd Woodland Hills, CA 91367	Geraldine Mund	313		
	Deborah J. Saltzman	Use Judge address	e Saltzman's Los Angeles Division	
	Maureen A. Tighe	324	Bins on 1st floor outside entry to the Intake Section	
NORTHERN DIVISION	Ronald A. Clifford	<u>233</u>	Intake Lobby Window #1	
U.S. Bankruptcy Court 1415 State Street	Deborah J. Saltzman		Saltzman's Los Angeles Division address	
Santa Barbara, CA 93101	Martin R Barash	Use Judge address	Barash's San Fernando Valley Division	



#### 2009-001

Pursuant to LBR 1017-1(a) and 3015(q)(2)(A), it is no longer necessary to lodge a proposed order when filing a Debtor's Notice of Conversion under 11 U.S.C. §§ 1208(a) or 1307(a) if there is no previous conversion. Under our new procedure and rules effective January 5, 2009, the court will give notice of the conversion to all creditors, interested parties, and the United States trustee upon the filing by the debtor of the notice of conversion and a proof of service evidencing that the notice of conversion was served upon the chapter 13 trustee and the United States trustee.

#### 2009-002

Attorneys should immediately contact the ECF Help Desk to request a new CM/ECF password and login when support staff (i.e., paralegal, legal assistant) leaves the firm or is no longer an authorized user. It is important to coordinate this request with the date of the employee's departure or reassignment to ensure there is no possibility of your password/login being breached. Attorneys must protect the security of their passwords and immediately notify the ECF Help Desk if they learn or suspect that their password and login have been comprised.

#### 2009-003

To correct invalid addresses, the debtor or debtor's attorney, must file a Change of Address using the court's form F1002-1.3CHANGEADDRESS. This form is available on the court's website at <a href="http://www.cacb.uscourts.gov">http://www.cacb.uscourts.gov</a> -> Forms -> Local Bankruptcy Rules Forms, or at the Intake section of each division.

Appendix H: Judges' Emergency Motion Contacts [LBR 9075-1(a)(2)]

H-1

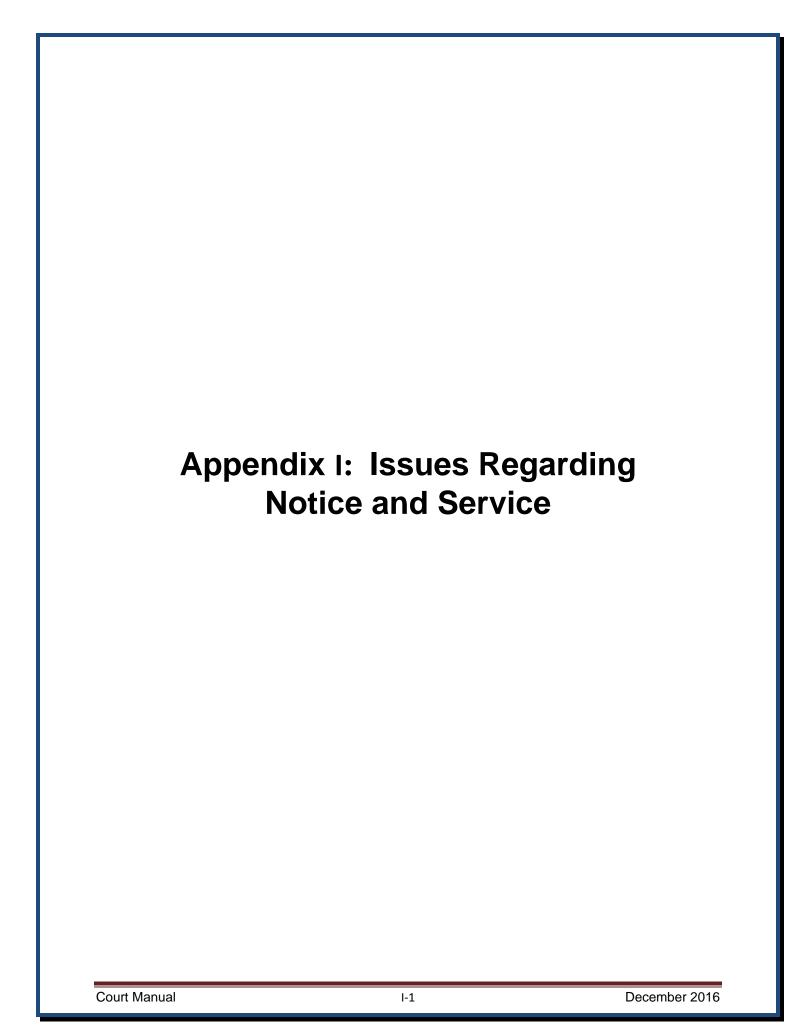
March October 2023

Court Manual

# Designated Judges' Contacts for Obtaining a Hearing Date and Time for an Emergency Motion [LBR 9075-1(a)(2)]

JUDGE	PRIMARY CONTACT	SECONDARY CONTACT		
LOS ANGELES DIVISION				
Bason, Neil W.	Law Clerk (213) 894-4951	Law Clerk (213) 894-6084		
Bluebond, Sheri	Law Clerk (213) 894-8982	Law Clerk (213) 894-8981		
Brand, Julia W.	Law Clerk (213) 894-6080	Law Clerk (213) 894-6080		
Klein, Sandra R.	Law Clerk (213) 894-0992	Law Clerk (213) 894-0994		
Kwan, Robert N.	Courtroom Deputy (213) 894-6498	Law Clerk (213) 894-2578		
Robles, Ernest M.	Courtroom Deputy (213) 894-4843	<del>Law Clerk (213) 894-0294</del>		
Russell, Barry	Courtroom Deputy (213) 894-3687	Law Clerk (213) 894-6093		
Saltzman, Deborah J.	Law Clerk (213) 894-3022	Law Clerk (213) 894-3004		
Zurzolo, Vincent P.	Law Clerk (213) 894-3635	Law Clerk (213) 894-3755		
RIVERSIDE DIVISION				
Clarkson, Scott C.	Law Clerk (714) 338-5460	Law Clerk (714) 338-5461		
Houle, Mark D.	Law Clerk (951) 774-1022	Law Clerk (951) 774-1023		
Johnson, Wayne	Law Clerk (951) 774-1028	Judicial Assistant (951) 774-1031		
Reyes Bordeaux, Magdalena	Law Clerk (951) 774-1043	Law Clerk (951) 774-1044		
Yun, Scott H.	Courtroom Deputy (951) 774-1075	Law Clerk (951) 774-1027		

SAN FERNANDO VALLEY DIVISION		
Ahart, Alan M.	Courtroom Deputy (818) 587-2821	
Barash, Martin R.	Law Clerk (818) 587-2837	Law Clerk (818) 587-2838
Kaufman, Victoria S.	Law Clerk (818) 587-2826	Law Clerk (818) 587-2823
Mund, Geraldine	Courtroom Deputy (818) 587-2850	Law Clerk (818) 587-2843
Saltzman, Deborah J.	Law Clerk (213) 894-3022	Law Clerk (213) 894-3004
Tighe, Maureen A.	Law Clerk (818) 587-2806 Courtroom Deputy (818) 587-2863	Law Clerk (818) 587-2809
SANTA ANA DIVISION		
Albert, Theodor C.	Law Clerk (714) 338-5432	Law Clerk (714) 338-5430
Clarkson, Scott C.	Law Clerk (714) 338-5460	Law Clerk (714) 338-5461
Smith, Erithe A.	Courtroom Deputy (714) 338-5372	Law Clerk (714) 338-5443
NORTHERN DIVISION		
Barash, Martin R.	Law Clerk (818) 587-2837	Law Clerk (818) 587-2838
Clifford III, Ronald A.	Law Clerk (805) 884-4868 (805) 884- 4860	Law Clerk (805) 884-4868
Saltzman, Deborah J.	Law Clerk (213) 894-3022	Law Clerk (213) 894-3004



# 1.0 Implementation of FRBP 9006(f) – 3 Additional Days to Act or Proceed

- 1.1 FRBP 9006(f). Pursuant to FRBP 9006(f) as amended effective December 1, 2016, when an item that contains a deadline to act or proceed is served by mail, or pursuant to F.R.Civ.P. 5(b)(2)(D) or (F), and the deadline prescribed for acting or proceeding is a specific number of days after the date the item is served, three days are added to the deadline to act or proceed.
- 1.2 <u>3 Additional Days to Act or Proceed.</u> 3 additional days are added to a deadline when the deadline prescribed is determined by counting forward a specified number of days after the date indicated on the proof of service.
  - a. Applicable Situations Include Service of a/an:
    - 1. Summons and notice of status conference in an involuntary petition;
    - 2. Summons and notice of hearing on petition pursuant to 11 U.S.C. chapter 15;
    - 3. Notice of intent;
    - 4. Notice to cure default (*example*: relief from stay adequate protection agreement);
    - 5. Order to comply (when compliance deadline is determined by counting forward a specific number of days after service of the order;
    - Discovery request;
    - 7. Demand;
    - 8. Answer to a crossclaim;
    - 9. Reply to a counterclaim; and
    - Motion or application made pursuant to LBR 9013-1(o) or pursuant to other LBR with a similar notice and opportunity to file a response and request a hearing
  - **b.** Language of Notice: Appropriate language to include when providing notice of a deadline to act or proceed, when not using a court-approved form, is:

The deadline for (<u>fill in the required action or proceeding</u>) is (<u>fill in number of days</u>) days after the date of service of this (<u>fill in item being served</u>), plus an additional 3 days if you were served by mail, or pursuant to F.R.Civ.P. 5(b)(2)(D) or (F). If you fail to comply with this deadline, the court may treat such failure as a waiver of your right to (<u>fill in the required action or proceeding</u>).

- 1.3 No Additional Days to Act or Proceed. Additional days are not added to the deadline if: (1) the deadline prescribed is determined by counting backward a specific number of days prior to a scheduled event; or (2) an exact deadline is set without reference to the date on the proof of service.
  - a. Examples of Notices re Scheduled Events:
    - 1. hearing date
    - 2. status conference
    - 3. pre-trial conference
    - 4. trial
    - 5. mediation
    - 6. settlement conference

#### b. Example of Notice with Exact Deadline:

1. Summons and notice of status conference re adversary proceeding complaint.

Appendix J: Delegation of Authority to the Clerk to Sign Specific Form Orders Involving Ministerial Matters [LBR 9021-1(c)(7)(A)]

**1.0** As provided by LBR 9021-1 (c)(7)(A), the Court has authorized the following ministerial orders for the Clerk of Court to sign.

1	Order Fixing Time to File Claims (for possible dividends)
2	Order Fixing Time to File Claims (for surplus of funds)
3	Order for Creditors to File Claims Incurred After the Commencement of the Chapter 11 Proceedings
4	Order to Comply with FRBP 1007 and 3015(b) and Notice of Intent to Dismiss Case Under 11 U.S.C. Section 109 (g)(1)
5	Order of Dismissal for Failure to File Complete Case Commencement Documentation
6	Order of Dismissal for Failure to File Complete Case Commencement Documentation with 180-Days Restriction
7	Order of Dismissal for Failure to File Schedules, Statements, or Plan with 180-Day Restriction
8	Order of Dismissal for Failure to File Schedules, Statements, or Plan
9	Order of Dismissal for Failure to Appear at 341(a) Meeting of Creditors with 180-Day Restriction
10	Order of Dismissal for Failure to Appear at 341(a) Meeting of Creditors (Business Only)
11	Order Dismissing Bankruptcy Case for Failure to Pay Clerk's Filing Fees
12	Order of Dismissal for Failure to Comply with Installment Payment Schedule
13	Order to Show Cause Re: Dismissal for Failure to Pay Conversion Fee
14	Order of Dismissal for Failure to Pay Conversion Fee
15	Order Closing a Dismissed Case
16	Order Discharging Debtor
17	Order Discharging Debtor After Completion of Chapter 12 Plan

18	Order Discharging Debtor After Completion of Chapter 13 Plan
19	Order to Show Cause Re: Dismissal for Failure to Repay Filing Fees for Insufficiently Funded Check
20	Order to Show Cause Re: Dismissal for Nonpayment of Filings Fees Pursuant to FRBP 1006(a) or (b)
21	Order Vacating the Order of Conversion (Due to Clerical Error)
22	Order Vacating Discharge (Due to Clerical Error)
23	Order Vacating Order of Dismissal (Due to Clerical Error)
24	Order for Relief and Order to File Schedules, Statements, and Lists
25	Order to File Final Report and Account and Schedule of Unpaid Debts Pursuant to FRBP 1019(5)